Metropolitan Transportation Authority

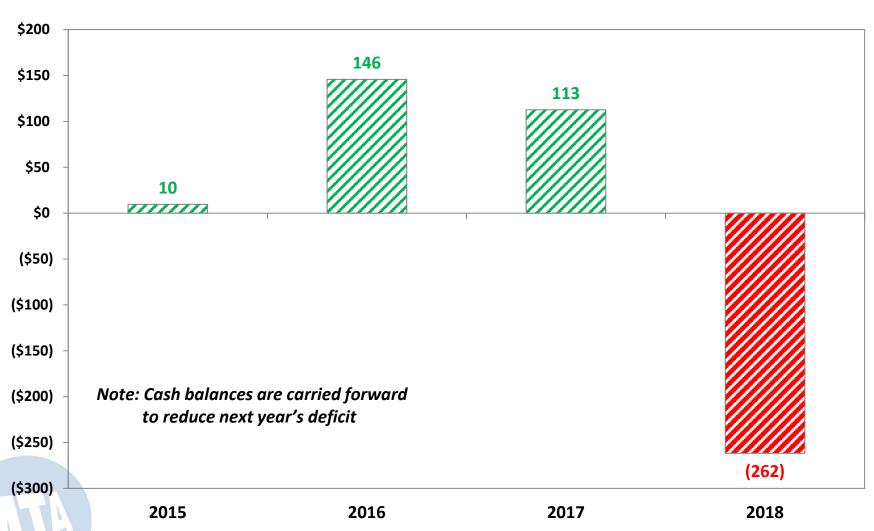
November Financial Plan 2015 – 2018

Presentation to the Board November 19, 2014



The July Plan projected cash balances through 2017 with a deficit of \$262 million in 2018

(\$ in millions)



The July Plan was based on four key, inter-related elements

- Funding TWU Local 100 and LIRR Union Coalition pattern settlements through:
 - Favorable re-estimates
 - OPEB reserves and eliminating contributions through 2017
 - Eliminating supplemental LIRR pension contributions
 - Reducing PAYGO
- Projected fare/toll revenue yield increases of 4% in 2015 and 2017
- Annually recurring cost savings (\$1.2 billion in 2015 increasing to over \$1.5 billion by 2018)
- No further legislative erosion of PMT revenue
- The July Plan funded:
 - Annual PAYGO capital of \$290 million beginning in 2015 as a "down payment" on the 2015 2019 Capital Program
 - Investment of \$363 million in safety improvements over the Plan period
 - Investment of \$125 million in new operational and maintenance needs over the Plan period
 - Additional \$20 million in annual service and service quality investments
 - o Supplementing \$5 million in annual service guideline adjustments

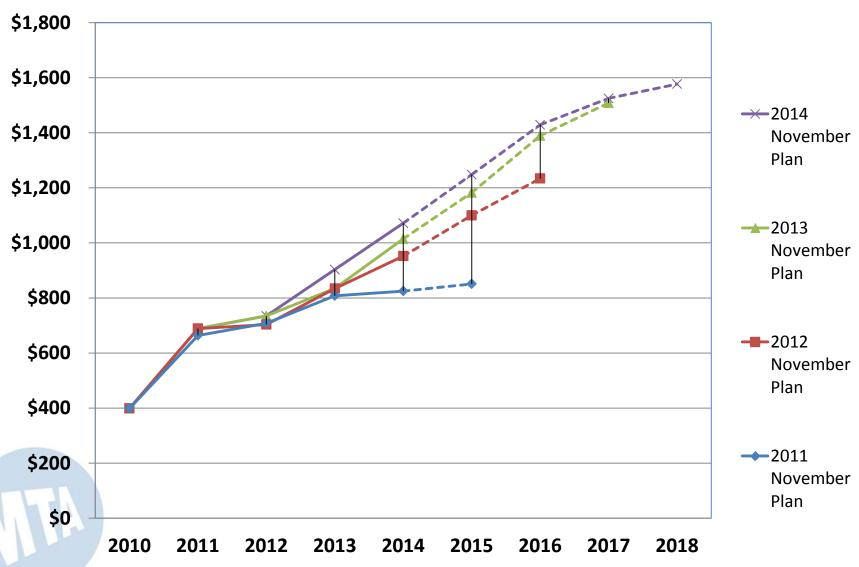
What has changed since the July Plan?

- Re-estimates and other changes increasing financial results
 - Higher Fare/Toll projections
 - Higher Real Estate Transaction Tax receipts
 - Lower energy expense forecasts
 - Higher Petroleum Business Tax (PBT) revenue
- Re-estimates and other changes reducing financial results
 - Lower MTA Aid projections
 - Higher overtime estimates
 - Higher health & welfare expenses
 - Higher debt service costs
 - Increased safety investments
 - Increased service adjustments
 - Additional operational and maintenance needs
 - New IT investments (Enterprise Asset Management Program)
- Re-estimates and other changes are \$60 million net unfavorable through 2018

Highlights of the November Plan

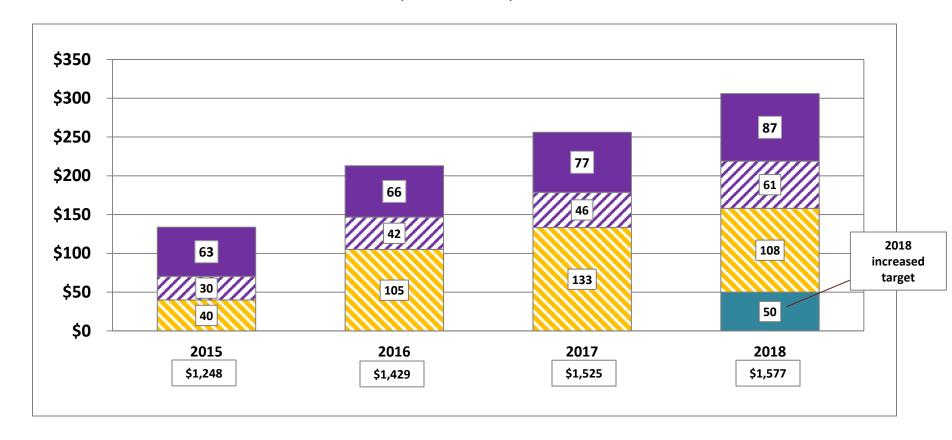
- 4% fare and toll increases projected in 2015 and 2017
 - In prior Plans, the increases were revenue yield-based increases; due to elasticity and other factors, the resulting increases
 in fare and toll prices were significantly greater than the stated nominal target rate for some fares and tolls
 - The revenue increase for the 2015 Fare/Toll increase is based on fares and tolls increasing by a 4 % rate (to the extent practical); reduction in annual revenue versus the same percentage increase in revenue yield is \$25 \$29 million annually
- Raises annually recurring savings target by an additional \$50 million annually starting in 2018 (\$1.3 billion in 2015, \$1.6 billion in 2018)
- Increases safety investments by \$79 million over the Plan period investments in the July and November Plans total \$442 million
- Adds service adjustments of \$58 million over the Plan period additional service, service quality and service adjustments in the July and November Plans total \$173 million
- Adds \$31 million in new operational and maintenance needs over the Plan period investments in the July and November Plans total \$157 million
- Increases IT investments (including Enterprise Asset Management) of \$98 million over the Plan period –
 additional investments proposed in the July and November Plans total \$154 million
- Uses the 2014 General Reserve funds of \$135 million to further reduce unfunded pension liability on the LIRR Additional Plan reducing pension expense by approximately \$10 million annually
- Maintains annual PAYGO capital contribution of \$290 million
- Financial Plan remains balanced through 2017; 2018 deficit balance increases from \$262 million to \$322 million
- However, the 2018 "going-out" deficit is reduced by \$52 million

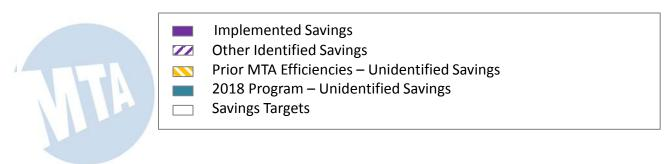
We continue to increase our annually recurring savings targets (\$ in millions)



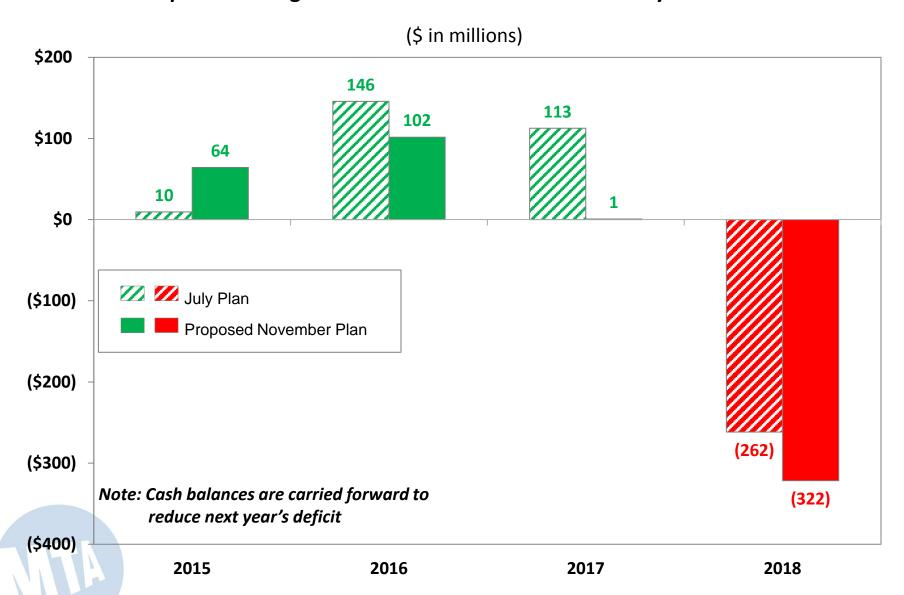
More savings have been targeted and identified since last November

(\$ in millions)





Although the projected 2018 deficit is \$60 million larger than in July, it reflects a \$52 million improvement given the difference in the 2017 carry-over cash balances



Challenges going forward

- Secure approval for fully funded 2015 2019 Capital Program
- Avoid further legislative erosion of PMT revenue
- Continue to pursue efficiencies/consolidations to maximize annually recurring cost savings; remain focused on existing cash control to avoid "backsliding"
- Address chronic cost issues:
 - Workers' compensation
 - Claims
 - Overtime
- Maintain discipline to use non-recurring revenues, favorable budget variances, excess resources to reduce unfunded liabilities: OPEBs, pension liabilities, and/or PAYGO

