## Interference effect between $\phi$ and $\Lambda(1520)$ production channels in the $\gamma p \to K^+K^-p$ reaction near threshold

S. Y. Ryu, <sup>1</sup> J. K. Ahn, <sup>2</sup> T. Nakano, <sup>1</sup> D. S. Ahn, <sup>3</sup> S. Ajimura, <sup>1</sup> H. Akimune, <sup>4</sup> Y. Asano, <sup>5</sup> W. C. Chang, <sup>6</sup> J. Y. Chen, <sup>7</sup> S. Daté, <sup>8</sup> H. Ejiri, <sup>1</sup> H. Fujimura, <sup>9</sup> M. Fujiwara, <sup>1</sup> S. Fukui, <sup>1</sup> S. Hasegawa, <sup>1</sup> K. Hicks, <sup>10</sup> K. Horie, <sup>11</sup> T. Hotta, <sup>1</sup> S. H. Hwang, <sup>12</sup> K. Imai, <sup>13</sup> T. Ishikawa, <sup>14</sup> T. Iwata, <sup>15</sup> Y. Kato, <sup>16</sup> H. Kawai, <sup>17</sup> K. Kino, <sup>1</sup> H. Kohri, <sup>1</sup> Y. Kon, <sup>1</sup> N. Kumagai, <sup>8</sup> P. J. Lin, <sup>6</sup> Y. Maeda, <sup>18</sup> S. Makino, <sup>9</sup> T. Matsuda, <sup>19</sup> N. Matsuoka, <sup>1</sup> T. Mibe, <sup>20</sup> M. Miyabe, <sup>14</sup> M. Miyachi, <sup>21</sup> Y. Morino, <sup>20</sup> N. Muramatsu, <sup>14</sup> R. Murayama, <sup>11</sup> Y. Nakatsugawa, <sup>20</sup> S. i. Nam, <sup>22</sup> M. Niiyama, <sup>23</sup> M. Nomachi, <sup>1</sup> Y. Ohashi, <sup>8</sup> H. Ohkuma, <sup>8</sup> T. Ohta, <sup>1</sup> T. Ooba, <sup>17</sup> D. S. Oshuev, <sup>6</sup> J. D. Parker, <sup>23</sup> C. Rangacharyulu, <sup>24</sup> A. Sakaguchi, <sup>11</sup> T. Sawada, <sup>6</sup> P. M. Shagin, <sup>25</sup> Y. Shiino, <sup>17</sup> H. Shimizu, <sup>14</sup> E. A. Strokovsky, <sup>26</sup> Y. Sugaya, <sup>1</sup> M. Sumihama, <sup>27</sup> A. O. Tokiyasu, <sup>14</sup> Y. Toi, <sup>19</sup> H. Toyokawa, <sup>8</sup> T. Tsunemi, <sup>23</sup> M. Uchida, <sup>21</sup> M. Ungaro, <sup>28</sup> A. Wakai, <sup>29</sup> C. W. Wang, <sup>6</sup> S. C. Wang, <sup>6</sup> K. Yonehara, <sup>4</sup> T. Yorita, <sup>1</sup> M. Yoshimura, <sup>30</sup> M. Yosoi, <sup>1</sup> and R. G. T. Zegers <sup>31</sup> (The LEPS Collaboration)

<sup>1</sup>Research Center for Nuclear Physics, Osaka University, Ibaraki, Osaka 567-0047, Japan <sup>2</sup>Department of Physics, Korea University, Seoul 02841, Republic of Korea  $^3RIKEN$ , The Institute of Physical and Chemical Research, Wako, Saitama 351-0198, Japan <sup>4</sup>Department of Physics, Konan University, Kobe, Hyogo 658-8501, Japan XFEL Project Head Office, RIKEN, Sayo, Hyogo 679-5143, Japan <sup>6</sup>Institute of Physics, Academia Sinica, Taipei 11529, Taiwan <sup>7</sup>Light Source Division, National Synchrotron Radiation Research Center, Hsinchu, 30076, Taiwan <sup>8</sup> Japan Synchrotron Radiation Research Institute, Sayo, Hyogo 679-5143, Japan  $^{9}$  Wakayama Medical College, Wakayama, 641-8509, Japan <sup>10</sup>Department of Physics and Astronomy, Ohio University, Athens, Ohio 45701, USA <sup>11</sup>Department of Physics, Osaka University, Toyonaka, Osaka 560-0043, Japan <sup>12</sup>Korea Research Institute of Standards and Science (KRISS), Daejeon 34113, Republic of Korea <sup>13</sup>Advanced Science Research Center, Japan Atomic Energy Agency, Tokai, Ibaraki 319-1195, Japan <sup>14</sup>Research Center for Electron Photon Science, Tohoku University, Sendai, Miyagi 982-0826, Japan <sup>15</sup>Department of Physics, Yamagata University, Yamagata 990-8560, Japan <sup>16</sup>Kobayashi-Maskawa Institute, Naqoya University, Naqoya, Aichi 464-8602, Japan <sup>17</sup>Department of Physics, Chiba University, Chiba 263-8522, Japan <sup>18</sup>Proton Therapy Center, Fukui Prefectural Hospital, Fukui 910-8526, Japan <sup>19</sup>Department of Applied Physics, Miyazaki University, Miyazaki 889-2192, Japan <sup>20</sup>High Energy Accelerator Organization (KEK), Tsukuba, Ibaraki 305-0801, Japan <sup>21</sup>Department of Physics, Tokyo Institute of Technology, Tokyo 152-8551, Japan <sup>22</sup>Department of Physics, Pukyong National University, Busan 48513, Republic of Korea <sup>23</sup>Department of Physics, Kyoto University, Kyoto 606-8502, Japan <sup>24</sup>Department of Physics and Engineering Physics, University of Saskatchewan, Saskatoon, SK S7N 5E2, Canada <sup>25</sup>School of Physics and Astronomy, University of Minnesota, Minneapolis, MN 55455, USA <sup>26</sup> Joint Institute for Nuclear Research, Dubna, Moscow Region, 142281, Russia <sup>27</sup>Department of Education, Gifu University, Gifu 501-1193, Japan <sup>28</sup>Department of Physics, University of Connecticut, Storrs, CT 06269-3046, USA <sup>29</sup>Akita Research Institute of Brain and Blood Vessels, Akita 010-0874, Japan <sup>30</sup>Institute for Protein Research, Osaka University, Suita, Osaka 565-0871, Japan <sup>31</sup> National Superconducting Cyclotron Laboratory, Michigan State University, East Lansing, MI 48824, USA (Dated: August 6, 2018)

The  $\phi$ - $\Lambda(1520)$  interference effect in the  $\gamma p \to K^+ K^- p$  reaction has been measured for the first time in the energy range from 1.673 to 2.173 GeV. The relative phases between  $\phi$  and  $\Lambda(1520)$  production amplitudes were obtained in the kinematic region where the two resonances overlap. The measurement results support strong constructive interference when  $K^+ K^-$  pairs are observed at forward angles, but destructive interference for proton emission at forward angles. Furthermore, the observed interference effect does not account for the  $\sqrt{s}=2.1$  GeV bump structure in forward differential cross sections for  $\phi$  photoproduction. This fact suggests possible exotic structures such as a hidden-strangeness pentaquark state, a new Pomeron exchange and rescattering processes via other hyperon states.

PACS numbers: 13.60. Rj, 13.88.+e, 24.70.+s, 25.20. Lj

The  $\phi$ -meson production has the unique feature of gluon dynamics as a result of OZI suppression due to the

dominant  $s\bar{s}$  structure of the  $\phi$  meson, which is predicted to proceed via the Pomeron trajectory with  $J^{PC}=0^{++}$ 

the background primarily represents a  $K^{*0}\Sigma^+$  production channel with a small amount of  $K^+\Lambda(1520)$  channel, followed by the  $\Lambda(1520) \to \Sigma^+\pi^-$  decay. However, very little  $K^*$  background remains after a kinematic fit is applied (as shown by the histogram in Fig. 1(f)).

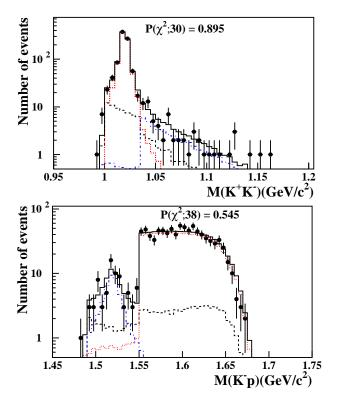


FIG. 2: The invariant mass spectra for (top)  $K^+K^-$  and (bottom)  $K^-p$  systems are displayed as closed circles for forward  $K^+K^-$  events in the energy region from 1.973 to 2.073 GeV, respectively. The best-fit lineshapes for  $\phi$  are overlaid with dotted lines, while those for  $\Lambda(1520)$  are represented as dot-dashed lines. Dashed lines represent the contributions of non-resonant  $K^+K^-p$  production.

The measured  $K^+K^-$  and  $K^-p$  mass spectra for the selected  $K^+K^-p$  events were fitted with the lineshapes of the simulated processes,  $\phi p$  [18],  $\Lambda(1520)K^{+}$  [19], and non-resonant  $K^+K^-p$ . For events in which  $K^+p$  is detected, these mass spectra are fitted with the three processes as well as  $K^{*0}\Sigma^+$  [20] and  $K^+(\Lambda(1520) \to \Sigma^+\pi^-)$ . The best-fit lineshapes for  $\phi$ ,  $\Lambda(1520)$  and non-resonant  $K^+K^-p$  reproduce well both the  $K^+K^-$  and the  $K^-p$ mass spectra, as shown in Fig. 2. The  $\chi^2$  probability  $P(\chi^2; ndf)$  is quoted in each of the fitted  $K^+K^-$  and  $K^-p$  mass spectra, where ndf represents the number of degrees of freedom. The fits with Monte-Carlo lineshapes were based on the events beyond the  $\phi$ - $\Lambda(1520)$  interference region in which the two resonances appear. The fit results were then interpolated into the interference region, keeping the strengths of the Monte-Carlo lineshapes determined from the fit [21]. This simultaneous fit with Monte-Carlo lineshapes is a self-consistent method to reproduce the measured  $K^+K^-$  and  $K^-p$  mass spectra, which pertains to the further study of interference effects.

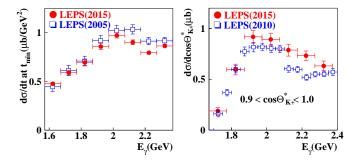


FIG. 3: Forward differential cross sections for (left)  $\phi$  and (right)  $\Lambda(1520)$  photoproduction. Open squares represent cross-section results obtained without considering interference, while closed circles represent new measurement results.

Forward differential cross sections for  $\phi$  and  $\Lambda(1520)$ production channels were measured using the best-fit results with Monte-Carlo lineshapes in the  $\phi$  and  $\Lambda(1520)$ mass bands except for the interference region. forward differential cross sections ( $d\sigma/dt$  at  $t = t_{min}$ ) for  $\phi$  photoproduction are compared with previous results from LEPS [8] near the threshold, as shown in Figure 3(left). Thus, we reconfirmed the existence of the bump structure around  $E_{\gamma} = 2.0$  GeV. The structure appears persistently even with different  $\phi$ mass bands, different slope parameters, and the exclusion of the interference region in which  $\phi$  and  $\Lambda(1520)$ mass bands overlap. The slope parameters of the  $|t-t_{\rm min}|$  distributions decreased as the photon energy increased. The forward cross sections were obtained from the fit with linearly energy-dependent slope parameters  $(d\sigma/dt = d\sigma/dt|_{t=t_{\min}} \exp(-b|t - t_{\min}|)$ , where  $b = -(11.47 - 3.47 E) \text{ GeV}^{-2}$ ) and E is a dimensionless quantity taken from the value of the photon energy in GeV.

Figure 3(right) shows differential cross sections for  $\Lambda(1520)$  photoproduction in the angular regions of 0.9 <  $\cos \theta_{K^+}^*$  < 1.0, which are compared with the previous LEPS results by Kohri et al. [22]. While the previous analysis was based on events with a single  $K^+$  track, this measurement required at least two tracks among  $K^-$ ,  $K^+$ , and p. As a result, event statistics in this measurement at forward  $K^+$  angles is smaller than that from previous measurements. Though the statistics was low, both results are in good agreement with each other, indicating the bump structure near  $E_{\gamma}=2$  GeV. Interestingly, the two cross-section results show the bump structure at the same  $E_{\gamma}$ , which could indicate a strong correlation between  $\phi$  and  $\Lambda(1520)$ . However, the difference between the cross sections obtained with and without the interference region is not large enough to account for the bump structure.

The differential cross sections for the  $\gamma p \to K^+K^-p$ 

reaction can be decomposed into

$$\frac{d^2\sigma}{dm_{K^+K^-}dm_{K^-p}} \propto |\mathcal{M}_{\phi} + \mathcal{M}_{\Lambda(1520)} + \mathcal{M}_{\rm nr}|^2, \quad (1)$$

where  $\mathcal{M}_{\phi}$  and  $\mathcal{M}_{\Lambda(1520)}$  are the complex amplitudes for  $\phi$  and  $\Lambda(1520)$  production processes, respectively.  $\mathcal{M}_{\rm nr}$  represents non-resonant  $K^+K^-p$  production. Each complex amplitude includes individual amplitudes for all possible sub-processes, such as Pomeron-exchange and pseudoscalar meson-exchange processes for  $\phi$  photoproduction. However, log-likelihood fits of the data in  $\phi$ and  $\Lambda(1520)$  bands excluding the  $\phi$  and  $\Lambda(1520)$  interference region  $(|\mathcal{M}_{\phi} + \mathcal{M}_{nr}|^2)$  with Monte-Carlo line-shapes  $(|\mathcal{M}_{\phi}|^2 + |\mathcal{M}_{nr}|^2)$  result in the  $\chi^2$  probability  $P(\chi^2) > 0.2$  in most cases. Moreover, the S-P wave interference in  $\phi$  photoproduction is also known to be as small as the 1% level [23]. Therefore, we assume that  $|\mathcal{M}_{\phi} + \mathcal{M}_{\Lambda(1520)} + \mathcal{M}_{nr}|^2 \approx |\mathcal{M}_{\phi} + \mathcal{M}_{\Lambda(1520)}|^2 + |\mathcal{M}_{nr}|^2$ , where the interference terms between  $\mathcal{M}_{nr}$  and two resonance amplitudes are neglected. The contribution from the term  $|\mathcal{M}_{nr}|^2$  was then subtracted from the data.

The differential cross sections for the  $\gamma p \to K^+K^-p$  reaction via  $\phi$  and  $\Lambda(1520)$  resonances can be written as [24]

$$\frac{\mathrm{d}^2 \sigma}{\mathrm{d} m_{K^+ K^-} \mathrm{d} m_{K^- p}} \bigg|_{\phi, \Lambda(1520)} \propto |\mathcal{M}_{\phi} + \mathcal{M}_{\Lambda(1520)}|^2 = \left| \frac{a \ e^{i\psi_a}}{m_{\phi}^2 - m_{K^+ K^-}^2 + i m_{\phi} \Gamma_{\phi}} + \frac{b \ e^{i\psi_b}}{m_{\Lambda^*}^2 - m_{K^- p}^2 + i m_{\Lambda^*} \Gamma_{\Lambda^*}} \right|^2, \quad (2)$$

where a and b denote the magnitudes of the Breit-Wigner amplitudes for  $\phi$  and  $\Lambda(1520)$ , respectively.  $\psi_a$  and  $\psi_b$  represent phases for  $\phi$  and  $\Lambda(1520)$  production amplitudes, respectively. Here, we integrate the differential cross sections over the  $K^-p$  mass interval in the  $\phi$ - $\Lambda(1520)$  interference region, assuming that the phase  $\psi_b$  is constant in the interference region for each energy interval. The integrated cross sections can then be given by

$$\frac{\mathrm{d}\sigma}{\mathrm{d}m} \propto \left| \frac{a \ e^{i\psi_a}}{m_\phi^2 - m^2 + i m_\phi \Gamma_\phi} + B(m) e^{i\psi_b} \right|^2, \tag{3}$$

where m denotes  $m_{K^+K^-}$ .  $|B(m)|^2$  corresponds to the Breit-Wigner lineshape of  $\Lambda(1520)$  projected onto the  $K^+K^-$  mass axis in the interference region. The interference term I(m) between the two amplitude terms can be obtained as [25]

$$I(m) = 2|aB(m)| \frac{(m_{\phi}^2 - m^2)\cos\psi + \Gamma_{\phi}m_{\phi}\sin\psi}{(m_{\phi}^2 - m^2)^2 + m_{\phi}^2\Gamma_{\phi}^2}, \quad (4)$$

where  $\psi = |\psi_a - \psi_b|$  is the relative phase between the phases,  $\psi_a$  and  $\psi_b$ .

For the relative phase between the  $\phi$  and  $\Lambda(1520)$  amplitudes, we fitted data in the interference region with Eq. 4. Here, the relative amplitudes of a and B(m) for each energy interval are fixed from a simultaneous fit utilizing Monte-Carlo lineshapes in the  $\phi$  and  $\Lambda(1520)$  mass bands except for the interference region. Consequently, only a single parameter, the relative phase  $\psi$ , exists in the fit. The best-fit results for relative phase are shown as solid curves in Fig. 4. To verify the reliability of this approach, the fit results are compared with

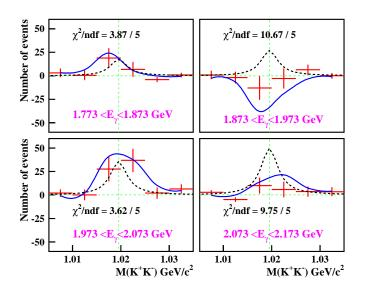


FIG. 4: Measured event yields in the interference region are compared to the sum of  $\phi$  and  $\Lambda(1520)$  event yields for forward  $K^+K^-$  events at four energy regions: from 1.773 GeV to 2.173 GeV with 0.1-GeV intervals. The best-fit results for relative phase are overlaid with solid curves, while dashed lines indicate theoretical estimates assuming the maximum constructive  $\phi$ - $\Lambda(1520)$  interference with  $\psi=\pi/2$ .

theoretical estimates based on the effective Lagrangian approach [26], taking the two  $\phi$  and  $\Lambda(1520)$  production amplitudes into account. The reaction dynamics is represented by the invariant amplitudes and form factors in this theoretical approach. The phase of  $\psi=\pi/2$  was chosen for simplicity. The theoretical estimates for the maximum constructive  $\phi$ - $\Lambda(1520)$  interference appear as dashed curves in Fig. 4, which are consistent with those

predicted by Eq. 4.

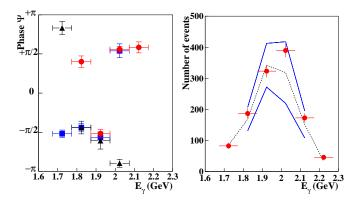


FIG. 5: (Left) Phase angles for  $K^+K^-$  (circles),  $K^-p$  (squares), and  $K^+p$  (triangles) events. (Right) Integrated yields (when  $K^+K^-$  pairs are detected at forward angles) in the interference region (circles) compared to the predicted levels for the maximum and minimum bounds (solid lines). The dashed line indicates the predicted levels for no  $\phi$ - $\Lambda$ (1520) interference.

The fit results for relative phase are represented in Fig. 5(left). The  $\chi^2$  probability was required to exceed 0.1%. For forward  $K^-p$  and  $K^+p$  events, the energy regions between 1.673 GeV and 2.073 GeV are explored. The maximum constructive interference has  $\psi=\pi/2$ , while the maximum destructive interference is represented by  $\psi=-\pi/2$ . For  $K^+K^-$  events detected in the forward directions, the resulting relative phases are in most cases constructive, while those for forward  $K^\pm p$  events are destructive.

For forward  $K^+K^-$  events in the energy region of 1.973  $< E_{\gamma} < 2.073$  GeV, the integrated event yield in the interference region approaches close to the maximum bound for the  $\phi$ - $\Lambda$  interference, as shown in Fig. 5(right), which is consistent with the relative phase  $\psi = 1.69 \pm 0.12$  rad. Moreover, the relative phase flips its sign as a function of photon energy  $E_{\gamma}$ . For  $K^-p$  events, the relative phase in the energy region of  $1.973 < E_{\gamma} < 2.073$  GeV firmly stays at a positive value, while in other energy regions it supports destructive interference. Thus, it could be inferred that a change in interference patterns would occur when  $K^-p$  moves to a forward angle. For the  $K^+p$  events, only in the lowest-energy region the phase appears in the positive side, but it remains close to  $\pi$ , which corresponds to zero interference.

Different phases for the event mode (forward  $K^+K^-$ ,  $K^-p$  and  $K^+p$  events) may arise from differing kinematic coverages for the photoproduction of  $\phi$  and  $\Lambda(1520)$ . We could relate the phases near  $\pi/2$  for forward  $K^+K^-$  events to the interference between Pomeron exchange amplitude for  $\phi$  and K-exchange amplitude for  $\Lambda(1520)$  photoproduction. For forward proton events ( $K^-p$  and  $K^+p$ ), unnatural-parity exchange processes become important in  $\phi$  photoproduction. However, it is worth not-

ing that  $\phi$ - $\Lambda(1520)$  interference effect does not account for a 2.1-GeV bump structure in forward differential cross sections for  $\phi$  photoproduction. This result is consistent with a recent report from CLAS regarding the  $\Lambda(1520)$  effect [10]. The energy dependence of the phase could indicate nontrivial rescattering contributions from other hyperon resonances. The bump structure could then potentially be due to either rescattering processes due to kinematic overlap in phase space or exotic structures involving a hidden-strangeness pentaquark state and the exchange of a new Pomeron. Alternatively, they could be due to a combination of both factors.

In summary, the photoproduction of the  $\gamma p \rightarrow$  $K^+K^-p$  reaction was measured using the LEPS detector at energies from 1.57 to 2.40 GeV. The  $\phi$ - $\Lambda$ (1520) interference measurement could be a good probe to study the origin of enhanced production cross sections for  $\phi$  and  $\Lambda(1520)$  near  $\sqrt{s}=2.1$  GeV. In this Letter, we presented relative phases between  $\phi$  and  $\Lambda(1520)$  production amplitudes by using a two-dimensional mass fit with Monte-Carlo lineshapes. We reconfirmed the bump structure in the analysis without the  $\phi$ - $\Lambda(1520)$  interference region. On the other hand, we observed clear  $\phi$ - $\Lambda(1520)$  interference effects in the energy range from 1.673 to 2.173 GeV. The data obtained in the present study provide the first-ever experimental evidence for the  $\phi$ - $\Lambda(1520)$  interference effect in  $\phi$  photoproduction. The relative phase results suggest strong constructive interference in most cases for  $K^+K^-$  pairs observed at forward angles, while destructive interference results from the emission of protons at forward angles. The nature of the bump structure could originate from interesting exotic structures such as a hidden-strangeness pentaquark state, a new Pomeron exchange and rescattering processes via other hyperon states.

The authors gratefully acknowledge the contributions of the staff of the SPring-8 facility. Thanks are due to A. Hosaka for invaluable theoretical discussions. This research was supported in part by the US National Science Foundation, the Ministry of Education, Science, Sports and Culture of Japan, the National Science Council of the Republic of China, the National Research Foundation of Korea, Korea University and Pukyong National University.

A. I. Titov, T.-S. H. Lee, H. Toki, and O. Streltsova, Phys. Rev. C 60, 035205 (1999).

<sup>[2]</sup> A. I. Titov, T. Nakano, S. Daté and Y. Ohashi, Mod. Phys. Lett. A 23, 2301 (2008).

<sup>[3]</sup> D. Schildknecht, Acta Physica Polonica B 37, 595 (2006).

<sup>[4]</sup> A. Sibirtsev, H. W. Hammer, U. G. Meissner, and A.W. Thomas, Eur. Phys. J. A 29, 209 (2006).

<sup>[5]</sup> J.-M. Laget, Phys. Lett. B **489**, 313 (2000).

<sup>[6]</sup> A. Donnachie, H. G. Dosch, P. V. Landshoff and O.

- Natchmann, Pomeron Physics and QCD, Cambridge University Press (2002).
- [7] A. Donnachie and P. V. Landshoff, Nucl. Phys. B 244, 322 (1984).
- [8] T. Mibe et al. (LEPS Collaboration), Phys. Rev. Lett. 95, 182001 (2005).
- [9] H. Seraydaryan *et al.* (CLAS Collaboration), Phys. Rev. C 89, 055206 (2014).
- [10] B. Dey et al. (CLAS Collaboration), Phys. Rev. C 89, 055208 (2014).
- [11] A. Kishwandhi et al., Phys. Lett. B 691, 214 (2010).
- [12] R. Aaij et al. (LHCb Collaboration), Phys. Rev. Lett. 115, 072001 (2015).
- [13] S. Ozaki, A. Hosaka, H. Nagahiro, and O. Scholten, Phys. Rev. C 80, 035201 (2009).
- [14] H-Y. Ryu, A. I. Titov, A. Hosaka, and H-Ch. Kim, Prog. Theor. Exp. Phys. 2014, 023D03 (2014).
- [15] N. Muramatsu *et al.*, Nucl. Instrum. Methods A **737**, 184 (2014).
- [16] T. Nakano et al., Nucl. Phys. A 670, 332 (2000); ibid, A

- **721**, 112 (2003).
- [17] K. A. Olive et al. (Particle Data Group), Chin. Phys. C, 38, 090001 (2014).
- [18] W. C. Chang et al., Phys. Rev. C 82, 015205 (2010).
- [19] J. Y. Chen, Ph.D. thesis, National Sun Yat-sen University, 2009.
- [20] S. H. Hwang et al. (LEPS Collaboration), Phys. Rev. Lett. 108, 092001 (2012).
- [21] S. Y. Ryu, Ph.D. thesis, Osaka University, 2015.
- [22] H. Kohri et al. (LEPS Collaboration), Phys. Rev. Lett. 104, 172001 (2010).
- [23] D. C. Fries et al., Nucl. Phys. B 143, 408 (1978).
- [24] H. Ejiri et al., Phys. Rev. Lett. 21, 373 (1968); H. Ejiri and J. P. Bondorf, Phys. Lett. B 28, 304 (1968); H. Ejiri et al., Nucl. Phys. A 128, 388 (1969).
- [25] Y. Azimov, J. Phys. G: Nucl. Part. Phys. 37, 023001 (2010).
- [26] S. i. Nam et al., the theoretical calculation approach will be published elsewhere.