A new study of ${}^{10}B(p,\alpha){}^{7}Be$ reaction at low energies

A. Caciolli¹^a, R. Depalo¹, C. Broggini², M. La Cognata³, L. Lamia⁴, R. Menegazzo², L. Mou⁵, S. M. R. Puglia³, V. Rigato⁵, S. Romano^{3,4}, C. Rossi Alvarez⁵, M. L. Sergi³, C. Spitaleri^{3,4}, and A. Tumino^{3,6}

¹ Dipartimento di Fisica e Astronomia, Università di Padova, and INFN, Sezione di Padova, Via Marzolo 8, Padova, Italy

² INFN, Sezione di Padova, via Marzolo 8, 35131 Padova, Italy

³ INFN, Laboratori Nazionali del Sud, Catania, Italy

⁴ Dipartimento di Fisica e Astronomia, Università degli Studi di Catania, Catania, Italy

INFN, Laboratori Nazionali di Legnaro, Legnaro, Italy

Facoltà di Ingegneria e Architettura, Università degli Studi di Enna "Kore", Enna, Italy

April 18, 2016

Abstract. The ${}^{10}\text{B}(p,\alpha)^7\text{Be}$ reaction is of great interest since it has many applications in different fields of research such as nuclear astrophysics, nuclear physics, and models of new reactors for clean energy generation. This reaction has been studied at the AN2000 accelerator of the INFN National Laboratories of Legnaro (LNL). The total cross section has been measured in a wide energy range (250 – 1182 keV) by using the activation method. The decays of the ⁷Be nuclei produced by the reaction were measured at the low counting facility of LNL by using two fully shielded high-purity germanium detectors. The present dataset shows a large discrepancy with respect to one of the previous data at the same energies and reduces the total uncertainty to the level of 6%. An R-matrix calculation has been performed on the present data using the parameters from previous Trojan Horse measurements for the 10 and 500 keV resonances. The present data do not lay on the R-matrix fit in one point suggesting the existence of a ¹¹C level not observed yet. Further nuclear investigations are needed to confirm this hypothesis.

PACS. 25.60.Dz Interaction and reaction cross sections – 26. Nuclear astrophysics – 29.20.Ba Electrostatic accelerators

1 Introduction

The interest of the scientific community to study boron destroying reactions has increased in the last years mainly because of their importance in several domains, from nuclear physics to plasma physics and astrophysics. Natural boron consists of two stable isotopes: ¹¹B (80.1%) and ¹⁰B (19.9%), and nuclear processes involving both of them are almost equally important.

Referring to nuclear physics studies, the (p,α) channel of boron induced reactions has been recently studied by [1,2] because of its role as possible source of aneutronic energy production, like in plasma induced fusion reactions. The possibility to reduce the presence of neutrons in the exit channel, offered by the reaction on ¹¹B, promotes this solution with respect to the deuteron-tritium reaction where a large emerging neutron flux is estimated [3]. Besides the role played by the ¹¹B(p, α)⁸Be reaction [1,2], the presence of the ¹⁰B isotope in the nuclear fuel could also trigger the ¹⁰B(p, α)⁷Be reaction in its two channels, namely, the ¹⁰B(p, α)⁷Be and the ¹⁰B(p, α ₁)⁷Be^{*}, leading to the production of ⁷Be in its ground and first excited states, although the latter is strongly suppressed [4,5]. The production of radioactive ⁷Be could also pose radiation safety problems [6,7] because of its relatively long half-life,

 $T_{1/2}=53.22\pm0.06$ d [8]. A new precise cross section measurements of the ${}^{10}B(p,\alpha)^7Be$ reaction could also be used to understand its impact in future fusion reactor projects.

With regards to nuclear structure, proton induced reactions on ¹⁰B could provide useful information on the structure of ¹¹C. The level scheme of ¹¹C has recently been investigated in Ref. [9,10] by means of the inverse process ⁷Be+ α , used to measure the proton or alpha partial widths of the ¹¹C excited states. These results have been compared with the ones extracted for the mirror ¹¹B nucleus. The ¹⁰B(p, α)⁷Be reaction forms ¹¹C as compound nucleus and could be used to better understand its level scheme.

Boron plays an important role in astrophysics and, together with the other light-elements lithium and beryllium, is a probe of stellar structure for both pre-main sequence (pre-MS) [11] or main-sequence (MS) stars [12]. In more details, lithium, beryllium and boron start to be destroyed by (p,α) reactions at different temperatures, from ~2.5×10⁶ K up to ~4.5×10⁶ K, corresponding to different depths of stellar interior [13]. Thus, as addressed in several works [13, 14, 15, 16], their residual abundance can be used to trace mixing phenomena in stars. Additionally, in order to constrain stellar theoretical models, nuclear reaction cross sections need to be precisely measured at the corresponding Gamow energy. For such a reason, the

^a e-mail: caciolli@pd.infn.it

impact of (p,α) reactions induced on lithium, beryllium and boron have been recently discussed in [16,17,18,19,20,21]. Focusing on boron isotopes, ¹¹B and ¹⁰B are important not only for their absolute abundances but also for their relative abundances in pre-MS stars. In particular, the temporal evolution of the relative N(¹¹B)/N(¹⁰B) abundance for different stellar masses and metallicities have been recently studied [21], showing an increase with time for stellar masses in the range $0.1 < M/M_{\odot} < 0.3$. This is expected, because the depletion of ¹⁰B and ¹¹B occurs at different ages, due to the slightly different ignition temperatures (about $4 \cdot 10^6$ K for ¹⁰B and $5 \cdot 10^6$ K for ¹¹B), with the ¹⁰B burning starting at younger ages. Consequently, the N(¹¹B)/N(¹⁰B) value is expected to increase with time.

For such a reason, both isotopes are important in the general picture of pre-Main Sequence stars and here we are going to focus our interest on the ¹⁰B(p, α)⁷Be reaction channel. In this context, the ¹⁰B(p, α_0)⁷Be reaction, with ⁷Be left in its ground-state, is of particular interest. Its cross section at the Gamow energy (E_G) is dominated by the contribution of the 8.699 MeV ($J^{\pi} = \frac{5}{2}^{+}$) ¹¹C state, corresponding to an s-wave resonance centred at about 10 keV.

Most of the ¹⁰B(p, α_0)⁷Be cross section measurements are reported in the widely adopted NACRE compilation [22] and in Refs.[5,6,7,23,24,25,26,27,28,29,30], referring to different experiments and ranging from 5 keV up to more than 6 MeV.

The differential cross section measurements of [7] provide a total ${}^{10}B(p,\alpha_{0,1})^7Be$ cross section, which is on average 16% higher than previous experiments in the energy range between 2 and 6 MeV. At about 1 MeV, the experimental data of [30] refer to a thick-target activation measurement for which a deconvolution procedure was operated to derive the astrophysical Sfactor when included in the NACRE compilation [22]. In 1951, Brown et al. measured the cross section for both the (p,α_0) and (p,α_1) channels, finding that the ${}^{10}B(p,\alpha_1)^7Be^*$ branching is highly improbable at energies below 1.3 MeV [5]. After that, in 1956, Cronin [23] measured the angular distribution for both the two channels at energies above 1 MeV. At low energies, i.e. E<100 keV, data in Ref. [27] show an enhancement of S(E). This enhancement is produced by the presence of a resonance at $E_{CM} \sim 10$ keV and by the electron screening effect [31,32], thus making extrapolation procedures the only tool to separate these effects and evaluate the ${}^{10}B(p,\alpha_0)^7Be$ cross section around the 10 keV resonance.

It is worth to mention that in Ref. [27] the experimental data of Ref. [24], between 200 keV and 500 keV, have been scaled by a factor of 1.83 to obtain a better agreement of different datasets over a larger energy range. However, a detailed explanation of the discrepancy among different datasets is not discussed by [27]. A new experiment on the (p,α_0) channel has been published recently [29] in the 0.630-1.028 MeV energy range reporting the possible existence of two new ¹¹C levels, but also demanding for new measurements in a wider energy domain.

To overcome the difficulties related to the electron screening effect and the suppression of the cross section at ultra-low energies, recent measurements of ${}^{10}B(p,\alpha_0)^7Be$ with the Trojan Horse Method (THM) [28] have provided the bare-nucleus S(E) in correspondence of the ~10 keV resonance without the needs of extrapolation procedures, leading to the value of $S(10 \text{ keV})=(3.1\pm0.6)\cdot10^3 \text{ MeV}\cdot\text{b}$ at the top of the resonance.

To solve the above mentioned mismatch between the data of Youn et al. [24] and the ones of Angulo et al. [27], a new experimental study in the region $200 < E_{cm} < 1000$ keV is necessary. These new precise data could also provide to THM measurements a more extended energy region for normalisation purpose.

In view of these points, a new measurement of the ${}^{10}B(p,\alpha)^7Be$ cross section has been performed in the 200< E_{cm} <1000 keV energy region by means of the activation technique. A detailed discussion of the experimental setup and data reduction is given, together with the comparison between the measured experimental data and R-matrix calculations.

2 Experimental Setup

The setup was installed at the AN2000 Van De Graff accelerator of the INFN National Laboratories of Legnaro (LNL), which is able to provide a proton beam with beam intensity of 200-300 nA. The beam energy was calibrated to a precision of 1 keV using the 992 and 632 keV narrow resonances of the ²⁷Al(p,γ)²⁸Si reaction [33]. The calibration was verified at 2 MeV with Rutherford Backscattering Spectrometry (RBS) measurements on SiO₂ samples.

The proton beam entered the scattering chamber passing through a collimator of 9 mm diameter. This is the only aperture present in the scattering chamber. The beam charge is collected on the whole chamber that works as Faraday cup. The beam size is defined by collimation slits placed at 1 m distance from the target. A sketch of the experimental setup is shown in figure 1.

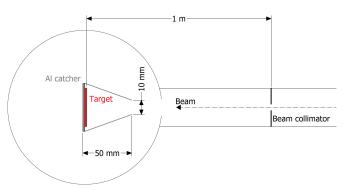


Fig. 1. A scheme of the experimental setup, see text for details. The Al catcher dimension are reported in the figure.

Targets were made of boron powder enriched up to 93% in ¹⁰B evaporated on thin carbon layers (~20 μ g/cm²), and they were installed at the center of the chamber at 90° with respect to the incoming proton beam. Targets were made with three different thicknesses: 25, 60, and 100 μ g/cm². Targets with the same thickness were evaporated at the same time in order to

200

ensure their uniformity and two samples of each group were not irradiated and used to study their properties as discussed in section 3.

The ${}^{10}B(p,\alpha)^7Be$ cross section has been measured through activation technique [34].

Since the kinetic energy of emitted ⁷Be ions is enough to escape the boron targets¹, 0.2 mm thick Al catchers were positioned all around the target. A foil was placed behind the target to catch the ⁷Be ions forward emitted, while a cone-shaped catcher was mounted in front of the target. The cone was 50 mm long and has a hole of 10 mm diameter to allow the entrance of the beam. Using this geometry the catchers cover the 99.8% of the total solid angle. Moreover, their thickness is sufficient to stop the ⁷Be ions produced by the reaction at all investigated beam energies. The size of the beam spot was checked on graph paper before any irradiation and it was kept at 3 mm \times 3 mm maximum to guarantee that the beam did not hit the cone before reaching the target.

Targets were irradiated at each energy for several hours depending on the beam energy and expected cross section. Once the irradiation was completed, both the target and the Al catchers were inserted in the low background γ -counting facility of the LNL [36], thus allowing for the detection of the produced ⁷Be nuclei. ⁷Be decays with $(10.44\pm0.04)\%$ probability to the first excited state of ⁷Li. The de-excitation of ⁷Li to the ground state produces a 478 keV γ ray that can be used to monitor the ⁷Be decay.

The setup is composed by two high purity germanium detectors of 80% relative efficiency facing each other. The samples were arranged to be coaxial with the two detectors at a distance of 2.5 cm from each surface. The entire setup is shielded by few cm of copper and 10 cm of lead to reduce the environmental background by about 2 orders of magnitude for γ energies below 3 MeV. The γ -detection efficiency for the 478 keV γ line was measured by using a ⁷Be source, calibrated with a precision of 2%. An additional 2% uncertainty was added due to a possible misplacement of the source from the center of the two HPGe. The final value for the absolute full-energy peak efficiency is 0.081 ± 0.002 .

3 Analysis and Results

Targets and catchers were measured separately. Since ⁷Be has a relatively long half-life, all samples were analysed several times in the three months following the completion of the experiment to monitor the ⁷Be decay in a period longer than the ⁷Be half-life.

A typical spectrum, obtained after 6 hours counting of a target irradiated at the lowest proton energy ($E_p = 279 \text{ keV}$), is shown in Figure 2.

The number of ⁷Be nuclei produced in each irradiation was deduced from the analysis of the activation spectra. In particular, for each sample the initial number of ⁷Be nuclei was deduced using the exponential decay formula for each acquired

180 160 140 120 Ê 460 480 500 520 540 (keV * 100 cnts / 80 60 40 20 0 200 400 600 800 1000 1200 1400 1600 1800 2000 E [keV]

Fig. 2. The sum of the spectra obtained with the two germanium detectors in 6 hours. A total charge of 5.2 mC was accumulated at E_p = 279 keV on 60 μ g/cm² thick target, and the counting was started ~12 h after the irradiation. A zoom of the region of interest for the 478 keV peak of the ⁷Be decay is shown where the 511 γ line is also visible. In the inset a 100 h background spectrum is also shown in red for comparison. No structures at 478 keV are present in the background.

spectrum and then those results were compared, finding an optimal agreement within 1 standard deviation. Then, the weighted average was adopted to obtain the final results and the statistical uncertainty. Targets and cones samples were analysed separately and then summed to obtain the total amount of ⁷Be produced at each irradiation energy: N_{7Be} .

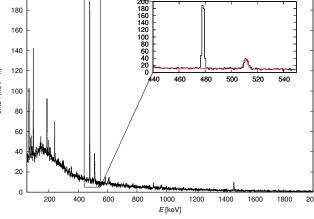
S(E) was obtained using the following formula:

$$S(E) = \frac{N_{7Be}}{N_{p}} \frac{1}{\int_{E_{p}-\Delta E}^{E_{p}} \frac{(m_{t}+m_{p})\exp^{-4.734}\sqrt{\frac{m_{t}+m_{p}}{Em_{t}}}}{E \cdot m_{t} \cdot \epsilon(E)}} dE,$$
 (1)

where N_p is the number of impinging protons during the irradiation, m_p and m_t the proton and ¹⁰B masses, and ϵ is the effective stopping power [34]. The integral is done along the beam energy loss ΔE in the target. In eq. 1 we assumed that S(E) is constant over ΔE and that the ⁷Be decays during the irradiation are negligible. We implemented also an S(E) curve based on the previous data in literature or a recursive approach for the S(E) behaviour without finding differences in the final S-factor results. The effective energy of each irradiation was obtained calculating the average energy weighted with the exponential trend of the cross section [34].

The results are reported in table 1, while systematic errors in Table 2. They were combined in quadrature to obtain the total error.

For each type of targets two samples were not irradiated and analysed to determine their characteristics. Targets thickness and elemental composition (including oxygen and nitrogen contaminants) were measured by using Rutherford backscattering and nuclear reaction analysis at the AN2000 accelerator. The analysis of the two samples gave results in very good agreement for all groups and the maximum difference in composition was taken as size of the uncertainty (see table 2). Stopping powers are taken from SRIM [37]. The stopping power



¹ The energies of backward emitted ⁷Be are in the range of 340-770 keV depending on the angle and on the proton beam energy (E_p) and they were calculated using LISE++ [35]

Table 1. The astrophysical S-factor values obtained in the present work. The errors reported are only statistical.

$E_{CM}[\text{keV}]$	S[MeV b]	△S stat [MeV b]	
249	19.96	0.16	
347	14.47	0.06	
446	12.72	0.07	
548	9.34	0.13	
647	13.33	0.07	
749	10.75	0.08	
900	16.61	0.13	
1182	20.77	0.09	

Table 2. Systematical error budget.

Source	Error [%]		
Charge	1		
Beam Energy	0.1 - 1.4		
Target	4		
HPGe efficiency	2.9		
Ang. Dist.	2		
⁷ Be backscatter	1		
Total	6		

was varied during the analysis within its uncertainty and the effect on the final astrophysical S-factor was adopted as systematic error (0.5%) and summed up with the error due to the target characterisation in Table 2.

The number of ⁷Be ions escaping from the the cone hole is negligible (0.2%) assuming an isotropic angular distribution in the center of mass system. Since in the whole energy range of the present experiment no data on angular distributions are reported, we estimated the uncertainty due to this assumption testing 3 different angular distributions: the $\cos(\theta)$ function, the one reported by Youn et al. at 395 keV [24], and the one reported by Cronin at 1 MeV [23] (to compare with experimental data at the upper and lower bounds of our measured energies). We obtain the maximum deviation from an isotropic behavior for a $cos(\theta)$ distribution and we assumed this value as a systematic uncertainty. The effect of possible backscattering of ⁷Be ions on the aluminium cone has been evaluated with the TRIM code. Simulations were done assuming ⁷Be ions impinging on Al layer with a maximum angle of 60° with respect to the perpendicular. In all simulations, less than 1% of the total ⁷Be was backscattered by the Al.

4 Discussion and Conclusions

The ${}^{10}\text{B}(p,\alpha)^7\text{Be}$ cross section has been measured in the energy range from 249 up to 1182 keV in the center of mass system, spanning a cross section range from 6 mb up to 229 mb. The data are shown in figure 3 together with the previous data in literature. In figure 3 statistical and systematic errors are summed together. The new data cover an energy range poorly explored in previous works. In particular, the present data show a discrepancy with respect to Youn *et al.* [24] by about a factor of 2. This value is similar to the one used by Angulo *et al.* [27] to normalise the Youn *et al.* data to their results, based on a

Table 3. Resonance parameters used for the R-matrix fit.

E_X	E_R	\mathbf{J}^{π}	Γ_p	Γ_{α}	Γ_{tot}
[MeV]	[MeV]		[MeV]	[MeV]	[MeV]
8.699	0.01	5/2+		0.015	
9.2	0.50	$5/2^{+}$	0.0018	0.501	0.503
9.645	0.96	3/2-	0.031	0.222	0.252
9.78^{a}	1.09	5/2-	0.018	0.221	0.239
$9.97^{a,b}$	1.28	7/2-			
10.083	1.39	7/2+	0.187	0.047	0.234
10.679	1.99	9/2+	0.106	0.098	0.204

^{*a*} The α decay of this level is not reported in literature. ^{*b*} This level is not used in the R-matrix fit.

very small overlapping energy range. The data in [5] and [29] are in very good agreement with the present data. Only the two points at lowest measured energies in [5] show a lower S-factor with respect to the present one, but at these energies (below 1 MeV) the authors of [5] state that the background due to scattered proton and the huge target thicknesses introduced several complications in the data analysis. The agreement with the Roughton *et al.* [30] data is very good, but in the present data the uncertainties are much smaller.

A simplified R-matrix analysis of the present-work data was performed, including the p and α channels only. In the calculation, the properties of the ¹¹C ($S_p = 8.69$ MeV) levels at 8.7 ($E_R = 10$ keV) and 9.2 MeV ($E_R = 500$ keV), leading to the ${}^{10}B(p,\alpha)^7Be$ resonances at 10 and 500 keV, were fixed to the values obtained in [28]. Four more resonances were included in the calculation, namely, the ¹¹C levels at 9.64 MeV $(J^{\pi}=3/2^{-}, E_{R}=960 \text{ keV}), 9.78 \text{ MeV} (J^{\pi}=5/2^{-}, E_{R}=1.1 \text{ MeV}),$ 10.08 MeV ($J^{\pi}=7/2^+$, $E_R = 1.4$ MeV), 10.68 MeV ($J^{\pi}=9/2^+$, $E_R = 1.99$ MeV). Resonance energies were fixed as reported in table 3. All these levels have been found to alpha decay with the exception of the 9.78 MeV. The total widths of these levels were fixed to the values in the literature [8], while p and α widths were allowed to vary to reproduce the experimental data. Physical resonance parameters are given in Table 3. The introduction of the 9.78 MeV state and of a non-resonant contribution equal to 6 MeV b (not included in [28]) and constant over the whole considered energy range have proved necessary to reach a satisfactory matching with data ($\chi^2 = 11$ for 7 points). This way the huge deep in the S-factor curve shown in [28] is now removed. The good quality of the R-matrix analysis is demonstrated in Fig. 3, where the R-matrix calculation is shown as a black solid line. One experimental point, at E= 647 keV, significantly deviates from the calculation, much more than the total uncertainty, and might point to the existence of another, maybe narrow, resonance still unknown. A compatible enhancement of the cross section at the same energy is also present in [5], but the authors do not discuss that feature, probably due to the experimental complications at these low energies. In addition, [29] introduce a new level at this energy in their R-Matrix analysis, whereas their signature seems to be less evident. Further investigations with a smaller energy step would be necessary to clarify the point.

An important feature, which these data confirm, is the interference pattern between the 10 keV and the 500 keV resonance, which is destructive above 500 keV. This is clearly shown by

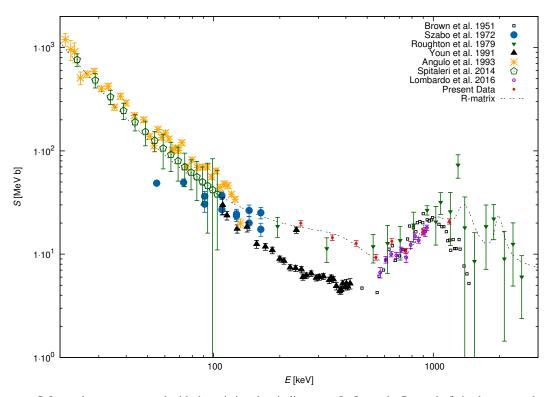


Fig. 3. The present S-factor data are compared with the existing data in literature. In figure the R-matrix fit is also reported as black line. See the text for details.

the decrease of the astrophysical factor above 500 keV. Though the present work allows us to constrain the contribution of the 500 keV resonance in the R-matrix, the constructive interference with the 10 keV resonance is not able to reproduce the experimental data of [27] at about 100 keV. At lower energies these data lay above the curve, but they are in agreement with the Trojan Horse data within the errorbars. Finally, this work puts the THM result [28] on sounder grounds since the THM data and the experimental points discussed here can be fit with the same R-matrix. It has to be noted that in the present R-matrix a non-resonant contribution has been introduced. Its contribution is negligible at energies lower than about 100 keV, while it is important above 500 keV.

A more detailed R-matrix calculation including gamma channels and differential cross sections is ongoing, though the main features have been addressed in this calculation.

Acknowledgments

The authors are indebted to Leonardo La Torre for the help in setup installation and for running the accelerator. We thank Massimo Loriggiola for the target production and the LNL mechanical workshops for technical support. Financial support by INFN and University of Padua (Grant GRIC1317UT) is gratefully acknowledged. This work has been partially supported by the Italian Ministry of the University under Grant RBFR082838 and "LNS-Astrofisica Nucleare (fondi premiali)".

References

- 1. S. Stave, M. Ahmed, R. F. III, et al., Physics Letters B **696**, 1-2, 26 (2011),
- M. Spraker, M. Ahmed, M. Blackston, et al., Journal of Fusion Energy 31, 4, 357 (2012),
- 3. C. Labaune, C. Baccou, S. Depierreux, et al., Nat Commun 4 (2013),
- 4. T. Rauscher, G. Raimann, Phys. Rev. C 53, 2496 (1996),
- A. B. Brown, C. W. Snyder, W. A. Fowler, et al., Phys. Rev. 82, 159 (1951),
- A. Lagoyannis, K. Preketes-Sigalas, M. Axiotis, et al., Nuclear Instruments and Methods in Physics Research Section B: Beam Interactions with Materials and Atoms 342, 271 (2015),
- A. Kafkarkou, M. Ahmed, P. Chu, et al., Nuclear Instruments and Methods in Physics Research Section B: Beam Interactions with Materials and Atoms 316, 48 (2013),
- D. Tilley, C. Cheves, J. Godwin, et al., Nuclear Physics A 708, 1-2, 3 (2002),
- H. Yamaguchi, D. Kahl, Y. Wakabayashi, et al., Phys. Rev. C 87, 034303 (2013),
- M. Freer, N. L. Achouri, C. Angulo, et al., Phys. Rev. C 85, 014304 (2012),
- Tognelli, E., Prada Moroni, P. G., Degl'Innocenti, S., A&A 533, A109 (2011),
- A. M. Boesgaard, C. P. Deliyannis, A. Steinhauer, The Astrophysical Journal 621, 2, 991 (2005),
- A. M. BOESGAARD, Carnegie Observatories Astrophysics Series 4 (2004)
- 14. A. M. BOESGAARD, Publications of the Astronomical Society of the Pacific **88**, 524, 353 (1976),

- C. P. Deliyannis, Astronomical Society of the Pacific Conference Series 198, 235 (2000)
- G. Somers, M. H. Pinsonneault, Monthly Notices of the Royal Astronomical Society 449, 4, 4131 (2015),
- Tognelli, E., Degl'Innocenti, S., Prada Moroni, P. G., A&A 548, A41 (2012),
- L. Lamia, C. Spitaleri, R. G. Pizzone, et al., The Astrophysical Journal 768, 1, 65 (2013),
- 19. G. Somers, M. H. Pinsonneault, The Astrophysical Journal **790**, 1, 72 (2014),
- E. Tognelli, P. G. Prada Moroni, S. Degl'Innocenti, Monthly Notices of the Royal Astronomical Society 449, 4, 3741 (2015),
- L. Lamia, C. Spitaleri, E. Tognelli, et al., The Astrophysical Journal 811, 2, 99 (2015),
- 22. C. Angulo, M. Arnould, M. Rayet, et al., Nuclear Physics A **656**, 1, 3 (1999),
- 23. J. W. Cronin, Phys. Rev. 101, 1, 298 (1956),
- M. Youn, H. Chung, J. Kim, et al., Nuclear Physics A 533, 2, 321 (1991),
- J. Szabó, J. Csikai, M. Várnagy, Nuclear Physics A 195, 2, 527 (1972),
- 26. M. Wiescher, R. N. Boyd, S. L. Blatt, et al., Phys. Rev. C 28, 1431 (1983),
- 27. C. Angulo, S. Engstler, G. Raimann, et al., Zeitschrift für Physik A Hadrons and Nuclei **345**, 2, 231 (1993),
- C. Spitaleri, L. Lamia, S. M. R. Puglia, et al., Phys. Rev. C 90, 035801 (2014),
- 29. I. Lombardo, D. Dell'Aquila, F. Conte, et al., Journal of Physics G: Nuclear and Particle Physics **43**, 4, 045109 (2016),
- N. Roughton, M. Fritts, R. Peterson, et al., Atomic Data and Nuclear Data Tables 23, 2, 177 (1979),
- H. J. Assenbaum, K. Langanke, C. Rolfs, Zeitschrift für Physik A Hadrons and Nuclei 327, 461 (1987), 10.1007/BF01289572,
- 32. F. Strieder, C. Rolfs, C. Spitaleri, et al., Naturwissenschaften **88**, 11, 461 (2001),
- 33. S. Harissopulos, C. Chronidou, K. Spyrou, et al., The European Physical Journal A Hadrons and Nuclei **9**, 4, 479 (2000),
- 34. C. Iliadis, *Nuclear Physics of Stars* (New York: Wiley-VCH, 2007)
- 35. O. Tarasov, D. Bazin, Nuclear Instruments and Methods in Physics Research Section B: Beam Interactions with Materials and Atoms 266, 19-20, 4657 (2008), proceedings of the {XVth} International Conference on Electromagnetic Isotope Separators andTd [.a217