## Search for Neutrino-Induced Neutral Current $\Delta$ Radiative Decay in MicroBooNE and a First Test of the MiniBooNE Low Energy Excess Under a Single-Photon Hypothesis

```
P. Abratenko, <sup>33</sup> R. An, <sup>14</sup> J. Anthony, <sup>4</sup> L. Arellano, <sup>18</sup> J. Asaadi, <sup>32</sup> A. Ashkenazi, <sup>30</sup> S. Balasubramanian, <sup>11</sup>
    B. Baller, <sup>11</sup> C. Barnes, <sup>20</sup> G. Barr, <sup>23</sup> V. Basque, <sup>18</sup> L. Bathe-Peters, <sup>13</sup> O. Benevides Rodrigues, <sup>29</sup> S. Berkman, <sup>11</sup>
       A. Bhanderi, <sup>18</sup> A. Bhat, <sup>29</sup> M. Bishai, <sup>2</sup> A. Blake, <sup>16</sup> T. Bolton, <sup>15</sup> J. Y. Book, <sup>13</sup> L. Camilleri, <sup>9</sup> D. Caratelli, <sup>11</sup>
    I. Caro Terrazas, R. Castillo Fernandez, T. F. Cavanna, G. Cerati, Y. Chen, D. Cianci, J. M. Conrad, 19
 M. Convery, <sup>26</sup> L. Cooper-Troendle, <sup>36</sup> J. I. Crespo-Anadon, <sup>5</sup> M. Del Tutto, <sup>11</sup> S. R. Dennis, <sup>4</sup> P. Detje, <sup>4</sup> A. Devitt, <sup>16</sup>
        R. Diurba,<sup>21</sup> R. Dorrill,<sup>14</sup> K. Du y,<sup>11</sup> S. Dytman,<sup>24</sup> B. Eberly,<sup>28</sup> A. Ereditato,<sup>1</sup> J. J. Evans,<sup>18</sup> R. Fine,<sup>17</sup>
  G. A. Fiorentini Aguirre, <sup>27</sup> R. S. Fitzpatrick, <sup>20</sup> B. T. Fleming, <sup>36</sup> N. Foppiani, <sup>13</sup> D. Franco, <sup>36</sup> A. P. Furmanski, <sup>21</sup>
       D. Garcia-Gamez, <sup>12</sup> S. Gardiner, <sup>11</sup> G. Ge, <sup>9</sup> S. Gollapinni, <sup>31,17</sup> O. Goodwin, <sup>18</sup> E. Gramellini, <sup>11</sup> P. Green, <sup>18</sup>
             H. Greenlee, <sup>11</sup> W. Gu, <sup>2</sup> R. Guenette, <sup>13</sup> P. Guzowski, <sup>18</sup> L. Hagaman, <sup>36</sup> O. Hen, <sup>19</sup> C. Hilgenberg, <sup>21</sup>
      G. A. Horton-Smith, <sup>15</sup> A. Hourlier, <sup>19</sup> R. Itay, <sup>26</sup> C. James, <sup>11</sup> X. Ji, <sup>2</sup> L. Jiang, <sup>34</sup> J. H. Jo, <sup>36</sup> R. A. Johnson, <sup>7</sup>
   Y.-J. Jwa, D. Kalra, N. Kamp, N. Kaneshige, G. Karagiorgi, W. Ketchum, M. Kirby, M. Kobilarcik, M.
        I. Kreslo, R. LaZur, I. Lepetic, K. Li, K. Li, K. Lin, R. B. R. Littlejohn, W. C. Louis, X. Luo,
          K. Manivannan,<sup>29</sup> C. Mariani,<sup>34</sup> D. Marsden,<sup>18</sup> J. Marshall,<sup>35</sup> D. A. Martinez Caicedo,<sup>27</sup> K. Mason,<sup>33</sup>
    A. Mastbaum, <sup>25</sup> N. McConkey, <sup>18</sup> V. Meddage, <sup>15</sup> T. Mettler, <sup>1</sup> K. Miller, <sup>6</sup> J. Mills, <sup>33</sup> K. Mistry, <sup>18</sup> A. Mogan, <sup>31</sup>
T. Mohayai, <sup>11</sup> J. Moon, <sup>19</sup> M. Mooney, <sup>8</sup> A. F. Moor, <sup>4</sup> C. D. Moore, <sup>11</sup> L. Mora Lepin, <sup>18</sup> J. Mousseau, <sup>20</sup> M. Murphy, <sup>34</sup>
         R. Murrells, <sup>18</sup> D. Naples, <sup>24</sup> A. Navrer-Agasson, <sup>18</sup> M. Nebot-Guinot, <sup>10</sup> R. K. Neely, <sup>15</sup> D. A. Newmark, <sup>17</sup>
     J. Nowak, <sup>16</sup> M. Nunes, <sup>29</sup> O. Palamara, <sup>11</sup> V. Paolone, <sup>24</sup> A. Papadopoulou, <sup>19</sup> V. Papavassiliou, <sup>22</sup> S. F. Pate, <sup>22</sup>
   N. Patel, <sup>16</sup> A. Paudel, <sup>15</sup> Z. Pavlovic, <sup>11</sup> E. Piasetzky, <sup>30</sup> I. D. Ponce-Pinto, <sup>36</sup> S. Prince, <sup>13</sup> X. Qian, <sup>2</sup> J. L. Raaf, <sup>11</sup>
         V. Radeka, A. Ra que, M. Reggiani-Guzzo, L. Ren, L. Ren, L. C. J. Rice, L. Rochester, G. J. Rodriguez
   Rondon,<sup>27</sup> M. Rosenberg,<sup>24</sup> M. Ross-Lonergan,<sup>9</sup> G. Scanavini,<sup>36</sup> D. W. Schmitz,<sup>6</sup> A. Schukraft,<sup>11</sup> W. Seligman,<sup>9</sup>
             M. H. Shaevitz, R. Sharankova, J. Shi, J. Sinclair, A. Smith, E. L. Snider, M. Soderberg, 29
       S. Seldner-Rembold, <sup>18</sup> P. Spentzouris, <sup>11</sup> J. Spitz, <sup>20</sup> M. Stancari, <sup>11</sup> J. St. John, <sup>11</sup> T. Strauss, <sup>11</sup> K. Sutton, <sup>9</sup>
             S. Sword-Fehlberg, <sup>22</sup> A. M. Szelc, <sup>10</sup> W. Tang, <sup>31</sup> K. Terao, <sup>26</sup> C. Thorpe, <sup>16</sup> D. Totani, <sup>3</sup> M. Toups, <sup>11</sup>
           Y.-T. Tsai, <sup>26</sup> M. A. Uchida, <sup>4</sup> T. Usher, <sup>26</sup> W. Van De Pontseele, <sup>23,13</sup> B. Viren, <sup>2</sup> M. Weber, <sup>1</sup> H. Wei, <sup>2</sup>
   Z. Williams, <sup>32</sup> S. Wolbers, <sup>11</sup> T. Wongjirad, <sup>33</sup> M. Wospakrik, <sup>11</sup> K. Wresilo, <sup>4</sup> N. Wright, <sup>19</sup> W. Wu, <sup>11</sup> E. Yandel, <sup>3</sup>
            T. Yang, <sup>11</sup> G. Yarbrough, <sup>31</sup> L. E. Yates, <sup>19</sup> H. W. Yu, <sup>2</sup> G. P. Zeller, <sup>11</sup> J. Zennamo, <sup>11</sup> and C. Zhang<sup>2</sup>
                                                               (The MicroBooNE Collaboration)*
```

<sup>1</sup> Universität Bern, Bern CH-3012, Switzerland <sup>2</sup>Brookhaven National Laboratory (BNL), Upton, NY, 11973, USA <sup>3</sup> University of California, Santa Barbara, CA, 93106, USA <sup>4</sup> University of Cambridge, Cambridge CB3 0HE, United Kingdom <sup>5</sup> Centro de Investigaciones Energéticas, Medioambientales y Tecnológicas (CIEMAT), Madrid E-28040, Spain <sup>6</sup> University of Chicago, Chicago, IL, 60637, USA <sup>7</sup> University of Cincinnati, Cincinnati, OH, 45221, USA <sup>8</sup> Colorado State University, Fort Collins, CO, 80523, USA <sup>9</sup>Columbia University, New York, NY, 10027, USA <sup>10</sup>University of Edinburgh, Edinburgh EH9 3FD, United Kingdom <sup>11</sup>Fermi National Accelerator Laboratory (FNAL), Batavia, IL 60510, USA <sup>12</sup>Universidad de Granada, Granada E-18071, Spain <sup>13</sup>Harvard University, Cambridge, MA 02138, USA <sup>14</sup> Illinois Institute of Technology (IIT), Chicago, IL 60616, USA <sup>15</sup>Kansas State University (KSU), Manhattan, KS, 66506, USA <sup>16</sup>Lancaster University, Lancaster LA1 4YW, United Kingdom <sup>17</sup>Los Alamos National Laboratory (LANL), Los Alamos, NM, 87545, USA <sup>18</sup> The University of Manchester, Manchester M13 9PL, United Kingdom <sup>19</sup> Massachusetts Institute of Technology (MIT), Cambridge, MA, 02139, USA <sup>20</sup> University of Michigan, Ann Arbor, MI, 48109, USA <sup>21</sup> University of Minnesota, Minneapolis, MN, 55455, USA <sup>22</sup>New Mexico State University (NMSU), Las Cruces, NM, 88003, USA <sup>23</sup> University of Oxford, Oxford OX1 3RH, United Kingdom <sup>24</sup> University of Pittsburgh, Pittsburgh, PA, 15260, USA <sup>25</sup>Rutgers University, Piscataway, NJ, 08854, USA

<sup>26</sup>SLAC National Accelerator Laboratory, Menlo Park, CA, 94025, USA

<sup>27</sup>South Dakota School of Mines and Technology (SDSMT), Rapid City, SD, 57701, USA
 <sup>28</sup>University of Southern Maine, Portland, ME, 04104, USA
 <sup>29</sup>Syracuse University, Syracuse, NY, 13244, USA
 <sup>30</sup>Tel Aviv University, Tel Aviv, Israel, 69978
 <sup>31</sup>University of Tennessee, Knoxville, TN, 37996, USA
 <sup>32</sup>University of Texas, Arlington, TX, 76019, USA
 <sup>33</sup>Tufts University, Medford, MA, 02155, USA
 <sup>34</sup>Center for Neutrino Physics, Virginia Tech, Blacksburg, VA, 24061, USA
 <sup>35</sup>University of Warwick, Coventry CV4 7AL, United Kingdom
 <sup>36</sup>Wright Laboratory, Department of Physics, Yale University, New Haven, CT, 06520, USA
 (Dated: June 22, 2022)

We report results from a search for neutrino-induced neutral current (NC) resonant  $\Delta(1232)$  baryon production followed by  $\Delta$  radiative decay, with a  $\langle 0.8 \rangle$  GeV neutrino beam. Data corresponding to MicroBooNE's first three years of operations  $(6.80\times10^{20} \text{ protons on target})$  are used to select single-photon events with one or zero protons and without charged leptons in the final state  $(1\gamma 1p \text{ and } 1\gamma 0p, \text{ respectively})$ . The background is constrained via an *in-situ* high-purity measurement of NC  $\pi^0$  events, made possible via dedicated  $2\gamma 1p$  and  $2\gamma 0p$  selections. A total of 16 and 153 events are observed for the  $1\gamma 1p$  and  $1\gamma 0p$  selections, respectively, compared to a constrained background prediction of  $20.5 \pm 3.65 (\text{sys.})$  and  $145.1 \pm 13.8 (\text{sys.})$  events. The data lead to a bound on an anomalous enhancement of the normalization of NC  $\Delta$  radiative decay of less than 2.3 times the predicted nominal rate for this process at the 90% confidence level (CL). The measurement disfavors a candidate photon interpretation of the MiniBooNE low-energy excess as a factor of 3.18 times the nominal NC  $\Delta$  radiative decay rate at the 94.8% CL, in favor of the nominal prediction, and represents a greater than 50-fold improvement over the world's best limit on single-photon production in NC interactions in the sub-GeV neutrino energy range.

For over two decades, the anomalous signals consisting of MiniBooNE's low-energy excess (LEE) [1{3] and the prior LSND [4]  $\overline{\nu}_e$  appearance results have been at the forefront of neutrino physics. Each has been interpreted as evidence for new types of neutrinos or other physics beyond the Standard Model (SM). The existence of new particles would be the rst evidence for a new paradigm of physics associated with the neutrino sector since the discovery of neutrinos mass via their observed oscillations, and would have profound rami cations for all particle physics, astrophysics, and cosmology. At the heart of this puzzle of anomalies in need of interpretation is the fact MiniBooNE could not di erentiate neutrino interactions producing an electron (such as from  $\nu_e$  appearance due to light sterile neutrinos) from those with a single photon in the nal state. Thus, both types of interactions must be examined independently as a source of the LEE.

Neutrino-induced neutral current (NC) production of the (1232) baryon resonance with subsequent radiative decay is predicted to be the dominant source of single photons in neutrino-argon scattering below 1 GeV [5]. Although radiative decay is predicted in the SM, and measurements of photoproduction [6] and virtual compton scattering [7] are well described by theory, this process has never been directly observed in neutrino scattering. Previous searches have been performed by the T2K [8] and NOMAD [9] experiments with average incident neutrino energies,  $E_{\nu}$ , of 0.85 and 25 GeV, respectively, resulting in leading limits on this process. Although on a dilerent target, T2K's result is closest in  $E_{\nu}$  to that of the MiniBooNE beam. However, the 90% con-

dence level (CL) limit is  $\sim$  100 times the theoretically predicted rate of NC radiative decay.

In this letter, we present the world's most sensitive  $\rightarrow N\gamma$ , where N=p,n, using neutrinosearch for NC argon scattering data collected by the MicroBooNE detector [10]. MicroBooNE is an 85 metric ton active volume liquid argon time projection chamber (LArTPC) situated at a similar baseline in the same muon neutrino dominated Booster Neutrino Beam (BNB) at Fermilab [11] as MiniBooNE, with  $\langle E_{\nu} \rangle = 0.8$  GeV. The measurement makes use of data corresponding to a BNB exposure of  $6.80 \times 10^{20}$  protons on target (POT), collected during 2016-2018. LArTPC technology allows MicroBooNE to distinguish electromagnetic showers originating from electrons or photons based on ionization energy deposition (dE/dx) at the start of the shower, and the non-zero conversion distance of the photon relative to the interaction vertex.

This search represents a rst for this process with argon as the neutrino target, and also constitutes the rst test of the MiniBooNE LEE under a single-photon interpretation. In a t to the radial distribution of the MiniBooNE data with statistical errors only, an enhancement of NC  $\rightarrow N\gamma$  (as predicted by the NUANCE [12] neutrino event generator on CH $_2$ ) by a normalization factor of  $x_{\rm MB}=3.18$  (quoted with no uncertainty) was found to provide the best t for the observed LEE [3]. We perform an explicitly model-dependent test of this interpretation, cast as a factor of 3.18 enhancement to the predicted NC

 $\to N\gamma$  rate in MicroBooNE, under a two-hypothesis  $\chi^2$  test between the enhanced rate and the nominal NC  $\to N\gamma$  prediction.

MicroBooNE uses a custom tune [13] of the GENIE neutrino event generator v3.0.6 [14, 15] to simulate neutrinoargon interactions. At BNB energies, the dominant source of single-photon production with no charged leptons or pions in the nal state is NC (1232)  $\rightarrow N\gamma$ . This process is included in the MicroBooNE nominal prediction exactly as modeled in GENIE. Heavier resonances and non-resonant processes, including coherent singlephoton production [16], are not currently included in the simulation, but are each estimated to contribute at the 10% level or less. Both these processes would produce slightly higher-energy photons than the (1232) resonance, and a more forward (in the direction of the neutrino beam) photon in the case of coherent production. Although such events may be selected by this analysis, we do not explicitly quantify their selection e ciency and in this letter we focus on the dominant NC (1232)  $\rightarrow N\gamma$ process.

The MicroBooNE NC  $\rightarrow N\gamma$  search exclusively targets events with a single, photon-like electromagnetic shower and either no other visible activity or one visible nal-state proton. These are referred to as  $1\gamma 0p$  and  $1\gamma 1p$  events and primarily probe  $\rightarrow n\gamma$  and  $\rightarrow p\gamma$ decays, respectively. The analysis selects and simultaneously ts  $1\gamma 1p$  and  $1\gamma 0p$  data-to-Monte Carlo (MC) simulated distributions together with two additional, mutually exclusive but highly correlated event samples:  $2\gamma 1p$ , and  $2\gamma 0p$ . The signal, de ned as all true NC events whose true interaction vertex is inside the active TPC, contributes predominantly to the  $1\gamma$  event samples. The high-statistics  $2\gamma$  samples are enhanced in NC  $\rightarrow N\pi^0$  production, which is the dominant source of mis-identi ed background to the  $1\gamma 1p$  and  $1\gamma 0p$  event samples.

Reconstruction of all four event samples makes use of the Pandora framework [17]. Reconstructed ionization charge hits are clustered and matched across three 2D projected views of the MicroBooNE active TPC volume into 3D reconstructed objects. These are then classied as tracks or showers based on a multivariate classier score and aggregated into candidate neutrino interactions. The topological selection of interactions with exactly one shower and zero or one tracks represents the basis of the  $1\gamma$  selections. Subsequently, pre-selection requires that the reconstructed vertex, shower-start point and track (as applicable) are all fully contained within the detector ducial volume. A minimum energy requirement is imposed on the shower, ensuring good reconstruction performance, and a maximum track length requirement is imposed on the track, rejecting obvious muon backgrounds. Tracks are also required to have a high dE/dx consistent with that of a proton. Finally, an opening angle requirement between the track and shower directions is applied to eliminate co-linear events where the start of a shower can be mis-reconstructed as a track.

The pre-selected events are fed into a set of boosted

decision trees (BDTs), each designed to reject a distinct background and select NC  $\rightarrow N\gamma$  events. The gradient boosting algorithm XGBoost [18] is used to train the BDTs. A cosmic BDT rejects cosmogenic backgrounds and is trained on cosmic ray data events collected when no neutrino beam was present. Track calorimetry is used to reject cosmic muons, with track and shower directionality-based variables proving powerful discriminators. A NC  $\pi^0$  BDT compares the relationship of the reconstructed shower and track to those expected from  $\pi^0$  decay kinematics to separate true single-photon events from those containing a  $\pi^0$  decay where a second photon is not reconstructed. A charged current (CC)  $\nu_e$  BDT targets the intrinsic  $\nu_e$  background events. Here, the photon conversion distance and shower calorimetry play important roles. A fourth BDT is designed to veto events in which a second shower from a  $\pi^0$  decay deposits some charge, but fails 3D shower reconstruction. Such events can result in 2D charge hits near the neutrino interaction that are not associated with a 3D object. A planeby-plane clustering algorithm, DBSCAN [19], is used to group these unassociated hits, and properties including direction, shape and energy of the cluster are used to determine consistency with a second shower from a  $\pi^0$  decay. A nal CC  $\nu_{\mu}$ -focused BDT removes any remaining backgrounds, primarily targeting the muon track through track calorimetry variables.

The  $1\gamma 1p$  selection uses all ve BDTs. The absence of a track in the  $1\gamma 0p$  sample means that the  $1\gamma 0p$  selection cannot use these BDTs identically, as it is limited to only shower variables. As such, it uses variations of the cosmic and NC $\pi^0$  BDTs, and a third BDT merging the functionality of the CC  $\nu_e$  and CC  $\nu_\mu$ -focused BDTs, targeting all remaining backgrounds. All BDTs are trained explicitly to select well-reconstructed NC  $\rightarrow N\gamma$  events. While model-dependent, this leverages the kinematics and correlations between the track and shower associated with (1232) resonance decay, particularly for the  $1\gamma 1p$  selection. The BDTs for the  $1\gamma 1p$  and  $1\gamma 0p$  selections are trained and optimized for each selection independently, through a scan over grids of their BDT classi er scores. The optimized BDT classi er score cuts correspond to the highest statistical signi cance of the NC signal over background in each sample. The topological, pre-selection, BDT selection, and combined signal e ciencies are summarized in Table I.

The number of predicted background (both from simulation and cosmic ray data) events and NC  $\rightarrow N\gamma$  signal events after BDT selection are summarized in Table II. A signi cant background to the search for single-photon events is NC  $\pi^0$  events in which one of the decay photons is not reconstructed. This happens for a variety of reasons: (a) one of the photons from the  $\pi^0$  decay may leave the detector active TPC volume before interacting, (b) the  $\pi^0$  decay may be highly asymmetric leading to a secondary photon that is low in energy

Selection Stage	$1\gamma 1p$ eff.	$1\gamma 0p$ eff.
Topological	19.4%	13.5%
Pre-selection	63.9%	98.4 %
BDT Selection	32.1%	39.8%
Combined	3.99%	5.29%

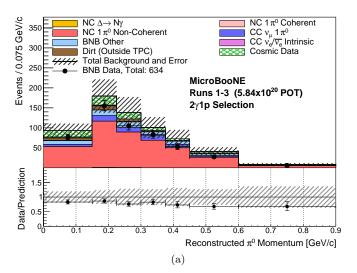
TABLE I. Signal efficiencies for the  $1\gamma1p$  and  $1\gamma0p$  selections. The topological and combined efficiencies are evaluated relative to all true NC  $\Delta \to N\gamma$  events inside the active TPC in the simulation (124.1 events expected for  $6.80 \times 10^{20}$  POT). The pre-selection and BDT selection efficiencies are evaluated relative to their respective preceding selection stage.

Process	$1\gamma 1p$	$1\gamma 0p$
$\overline{\text{NC }1\pi^0\text{ Non-Coherent}}$	24.0	68.1
NC $1\pi^0$ Coherent	0.0	7.6
$CC \nu_{\mu} 1\pi^{0}$	0.5	14.0
$CC \nu_e \text{ and } \bar{\nu}_e$	0.4	11.1
BNB Other	2.1	18.1
Dirt (outside TPC)	0.0	36.4
Cosmic Ray Data	0.0	10.0
Total Background (Unconstr.)	27.0	165.4
$NC \Delta \to N\gamma$	4.88	6.55

TABLE II. The expected event rates in the  $1\gamma 1p$  and  $1\gamma 0p$  samples. "Dirt (outside TPC)" represents any neutrino interaction that originates outside the active TPC, but scatters inside. Relative to topological selection stage, the  $\nu_e$  CC rejection is 99.8% and 87.6% for  $1\gamma 1p$  and  $1\gamma 0p$ , respectively.

and not reconstructed, (c) both photons may be approximately co-linear and overlapping and thus reconstructed as a single shower, or (d) the secondary photon may fall in a region of unresponsive wires, leading to poor reconstruction e ciency. Motivated by the background contribution of NC  $\pi^0$  events, the  $2\gamma 1p$  and  $2\gamma 0p$  event samples serve to constrain the rate of NC  $\pi^0$  background. The  $2\gamma$  samples follow the same topological, pre-selection and BDT selection scheme as the  $1\gamma$  samples (see supplemental materials). The selected  $2\gamma 1p$  and  $2\gamma 0p$  events are shown in Fig. 1 as a function of reconstructed  $\pi^0$  momentum, with a true NC  $1\pi^0$  event purity of 63.4% and 59.6%, respectively. The data-to-MC simulation ratio in the  $2\gamma 1p$  and  $2\gamma 0p$  samples is  $0.80 \pm 0.22 (\text{stat.} \oplus \text{sys.})$  and  $0.91 \pm 0.19$ (stat. $\oplus$ sys.), respectively, showing an overall de cit but one that is within  $1\sigma$ .

The selected data and MC predictions are compared in a t with a single free parameter corresponding to the normalization  $(x_{\Delta})$  of the nominal rate of NC  $\rightarrow N\gamma$ . A single bin is used for each of the  $1\gamma1p$  and  $1\gamma0p$  event samples, with reconstructed shower energy bin boundaries of 0-600 MeV and 100-700 MeV, respectively. The one-bin  $1\gamma1p$  and  $1\gamma0p$  event rates are t simultaneously with the  $2\gamma1p$  and  $2\gamma0p$  distributions shown in Fig. 1. The t makes use of a covariance matrix that encapsulates statistical and systematic uncertainties and bin-to-bin correlations, allowing for both the expected rate and



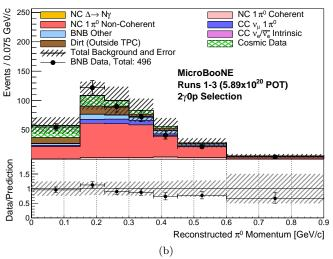


FIG. 1. Data and MC comparisons of the reconstructed  $\pi^0$  momentum distributions for the (a)  $2\gamma 1p$  and (b)  $2\gamma 0p$  selected events.

uncertainties of the NC  $\pi^0$  backgrounds in the  $1\gamma$  samples to be e ectively constrained by the high-statistics data observed in the  $2\gamma$  samples.

The normalization  $x_{\Delta}$  can also be reinterpreted in various ways. First, it can be reinterpreted as a scaling of an e ective branching fraction  $\mathcal{B}_{\mathrm{eff}}(\ \to N\gamma)$ , where the nominal prediction  $(x_{\Delta}=1)$  corresponds to an e ective branching fraction of 0.6%. This e ective branching fraction can be thought of as a metric to account for any uncertain nuclear e ects that might modify the behavior inside the nuclear medium, as we cannot observe the true  $\to N\gamma$  branching fraction directly. In addition, any BSM e ect that can contribute as an NC -like process (with a single photon-like shower in the nal state) could lead to an e ective modi cation to the observed branching fraction. Although GENIE prescribes a normalization uncertainty for  $\mathcal{B}_{\mathrm{eff}}(\ \to N\gamma)$ , this uncertainty is not included in the t. In addition, with the knowledge

that GENIE predicts a cross-section for NC  $\rightarrow N\gamma$  production to be  $\sigma_{NC\Delta\to N\gamma}^{\rm GENIE,Ar}=8.61\times 10^{-42}{\rm cm}^{-2}/{\rm nucleon}$ , we can also reinterpret  $x_\Delta$  as scaling on this production cross-section. The Feldman-Cousins [20] approach is followed to construct the con-dence intervals for  $x_\Delta$  given the best-to-the observed data, with a metric of  $\chi^2$  defined using the Combined-Neyman-Pearson  $\chi^2$  [21] as an approximation of the log-likelihood ratio.

Systematic uncertainties include contributions from ux, cross-section modeling, hadron re-interactions, detector e ects, and nite statistics used in the background predictions (both MC and cosmic ray data). The ux uncertainties incorporate hadron production uncertainties, uncertainties on pion and nucleon scattering in the beryllium target and surrounding aluminum magnetic horn, and mis-modeling of the horn current. Following [22], these are implemented by reweighting the ux prediction and studying the propagated e ects on event distributions. The cross-section uncertainties incorporate modeling uncertainties on the GENIE prediction [13, 15, 23], evaluated also by reweighting tools. The hadron-argon re-interaction uncertainties are associated with the propagation of hadrons through the detector, as modeled in GEANT4 [24]. The detector modeling and response uncertainties are evaluated using a novel data-driven technique. This uses *in-situ* measurements of distortions in the TPC wire readout signals due to various detector e ects, such as di usion, electron drift lifetime, electric eld, and electronics response, to parametrize these effects at the TPC wire level, and provides a detector model-agnostic way to study and evaluate their e ects on event distributions [25]. Additional systematics varying the charge recombination model, the scintillation light yield, and space charge e ects [26, 27] are separately in-The uncertainty on photo-nuclear absorption of photons on argon was evaluated to be at the subpercent level, and is therefore omitted. There is also no assigned uncertainty for heavier resonances or coherent single-photon production, which are not simulated in GE-NIE. Finally, an inconsistency was identieed in the GENIE v3.0.6 reweighing code used to evaluate a small subset of systematic uncertainties, but was found to have negligible impact on the analysis sensitivity and thus has been ignored.

The fractional systematic uncertainties on the  $1\gamma1p$  and  $1\gamma0p$  total background events are summarized in Table III. The GENIE cross-section uncertainties dominate. This stems from the uncertainties on NC  $\pi^0$  production on argon, which forms the largest background and has not been measured to high precision to date. Both cross-section and ux uncertainties are strongly correlated between the  $1\gamma$  and  $2\gamma$  event samples. The simultaneous t to the  $1\gamma$  and  $2\gamma$  samples is equivalent to a  $1\gamma$ -only t where the background and uncertainty are conditionally constrained [28] by the  $2\gamma$  samples. Given the  $2\gamma$  samples' statistics, this constraint e ectively reduces the

total background systematic uncertainty of the  $1\gamma1p$  and  $1\gamma0p$  samples by 40% and 50%, and the total background prediction by 24.1% and 12.3%, respectively.

Type of Uncertainty		$1\gamma 0p$
Flux model	7.4%	6.6%
Genie cross-section model	24.8%	16.3%
GEANT4 re-interactions	1.1%	1.3%
Detector effects	12.2%	6.4%
Finite background statistics	8.3%	4.0%
Total Uncertainty (Unconstr.)	29.8%	19.2%
Total Uncertainty (Constr.)	17.8%	9.5%

TABLE III. Breakdown of background systematic uncertainties for the  $1\gamma 1p$  and  $1\gamma 0p$  samples.

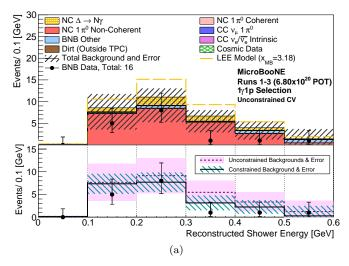
The 90% CL sensitivity is quanti ed for a Feldman-Cousins-corrected limit in the case of a background-only observation,  $x_{\Delta}=0$ , to be less than  $x_{\Delta}=2.5$ , corresponding to  $\mathcal{B}_{\rm eff}(\to N\gamma)=1.50\%$  and  $\sigma_{NC\Delta\to N\gamma}^{\rm Ar}=21.5\times 10^{-42} {\rm cm}^{-2}/{\rm nucleon}$ . Under a two-hypothesis  $\chi^2$  test, the expected sensitivity of the median experiment assuming the nominal prediction, to reject the LEE hypothesis ( $x_{\rm MB}=3.18$ ) in favor of the nominal hypothesis ( $x_{\Delta}=1$ ) is  $1.5\sigma$ ; in the case of the median experiment assuming the LEE hypothesis, the sensitivity to reject the nominal hypothesis in favor of the LEE hypothesis is  $1.6\sigma$ .

The reconstruction, selection, and ting methods employed in this search were developed adhering to a signalblind analysis strategy, whereby the data was kept blind until the analysis was fully developed, with the exception of a small subset of the data consisting of 0.51  $\times$  $10^{20}$  POT, used for analysis validation. After  $1\gamma 1p$  and  $1\gamma 0p$  event samples were unblinded, 16 data events with an expected constrained background of 20.5  $\pm$  3.6(sys.) events were observed in the  $1\gamma 1p$  event sample, and 153 data events with an expected constrained background of  $145.1 \pm 13.8$ (sys.) events were observed in the  $1\gamma 0p$  event sample. The reconstructed shower energy distributions of selected  $1\gamma 1p$  and  $1\gamma 0p$  events are shown in Fig. 2. Overall, a systematic de cit of data relative to the unconstrained MC prediction is observed, which is within systematic and statistical uncertainties, and consistent with a similar de cit in the  $2\gamma$  event samples. The expected signal and background predictions are summarized in Table IV and Fig. 3, and compared to the observed data, both before and after applying the  $2\gamma$  conditional constraint. The  $2\gamma$  constraint reduces the total background prediction, consistently with the data to MC simulation ratio observed in the  $2\gamma$  event samples.

The best- t value for  $x_{\Delta}$  obtained from the t is 0, with a  $\chi_{bf}^2$  of 5.53 for 15 degrees of freedom (dof). This measurement is in agreement with the nominal NC  $\rightarrow N\gamma$  rate (corresponding to  $x_{\Delta}=1$ ) within  $1\sigma$  (67.8% CL) with a  $\chi^2$  of 6.47 for 16 dof. The Feldman-Cousins calculated con dence limit leads to a one-sided

	$1\gamma 1p$	$1\gamma 0p$
Unconstr. bkgd.	$27.0 \pm 8.1$	$165.4 \pm 31.7$
Constr. bkgd.	$20.5\pm3.6$	$145.1 \pm 13.8$
$\overline{NC \Delta \to N\gamma}$	4.88	6.55
LEE $(x_{\rm MB} = 3.18)$	15.5	20.1
Data	16	153

TABLE IV. Number of predicted background, predicted signal, and observed data events for the  $1\gamma 1p$  and  $1\gamma 0p$  samples, with background systematic uncertainties.



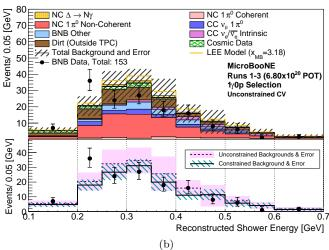
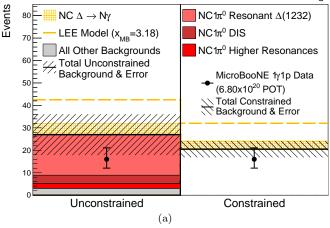


FIG. 2. Energy spectra for the (a)  $1\gamma 1p$  and (b)  $1\gamma 0p$  selected events. The upper section in each figure shows the unconstrained background predictions and breakdowns as a function of reconstructed shower energy. The lower section shows the total background prediction with systematic uncertainty both before and after the  $2\gamma$  constraint. The local significance of the data fluctuation in the 200-250 MeV bin of (b) corresponds to  $1.6\sigma$  ( $\chi^2/dof=3.66/1$ ) before the  $2\gamma$  constraint, and  $2.7\sigma$  ( $\chi^2/dof=8.54/1$ ) after. From MC studies, the probability of any one bin across all  $16~1\gamma$  bins giving rise to a constrained  $\chi^2 \geq 8.54$  is 4.74%.



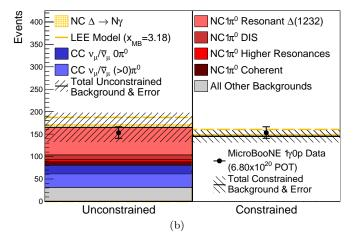


FIG. 3. The observed event rates for the (a)  $1\gamma 1p$  and (b)  $1\gamma 0p$  event samples, and comparisons to unconstrained (left) and constrained (right) background and LEE model predictions. The event rates are the sum of all events with reconstructed shower energy between 0-600 MeV and 100-700 MeV for (a) and (b), respectively. The one-bin background only conditionally constrained  $\chi^2$  is 0.63 and 0.18 for  $1\gamma 1p$  and  $1\gamma 0p$  respectively.

bound on the normalization of NC  $\to N\gamma$  events of  $x_{\Delta} < 2.3$ , corresponding to  $\mathcal{B}_{\rm eff}(\to N\gamma) < 1.38\%$  and  $\sigma^{\rm Ar}_{NC\Delta\to N\gamma} < 19.8\times 10^{-42} {\rm cm}^{-2}/{\rm nucleon}$ , at 90% CL. This is summarized in Fig. 4.

This result represents the most stringent limit on neutrino-induced NC  $\rightarrow N\gamma$  on any nuclear target [8, 9], and a signi cant improvement over previous searches, in particular in the neutrino energy range below 1 GeV. Under a two-hypothesis test, the data rules out the interpretation of the MiniBooNE anomalous excess [29] as a factor of 3.18 enhancement to the rate of  $\rightarrow N\gamma$ , in favor of the nominal prediction at 94.8% CL (1.9 $\sigma$ ). While this is a model-dependent test of the MiniBooNE LEE, and does not apply universally to all other photon-like interpretations, it provides an important constraint on this process and a rst direct test of the MiniBooNE LEE, and opens the door to further searches that focus on a broader range of models. Those include co-

herent single-photon production [5], anomalous contributions of which could give rise to additional events and would be expected to leave an imprint in the  $1\gamma 0p$  selection, as well as more exotic beyond-SM processes that manifest as single-photon events, such as co-linear  $e^+e^-$  pairs from Z' [30, 31] or scalar [32] decays, among others. Follow-up MicroBooNE analyses will explicitly target and quantify sensitivity to these alternative hypotheses, as well as model-independent single-photon searches.

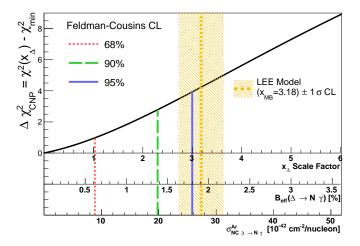


FIG. 4. The resulting  $\Delta\chi^2$  curve after fitting to  $x_\Delta$  using the Feldman-Cousins procedure, showing extracted confidence intervals. The best fit is found to be at  $x_\Delta=0$  with a  $\chi^2_{bf}=5.53$ . Shown also is the reinterpretation of this scaling factor as both an effective branching fraction,  $\mathcal{B}_{\rm eff}(\Delta\to N\gamma)$ , and a cross-section,  $\sigma^{\rm Ar}_{NC\Delta\to N\gamma}$ . The default GENIE value corresponds to  $x_\Delta=1$ . The error on the LEE model is estimated from the MiniBooNE result [3] with statistical and systematic uncertainty. It should be noted that this uncertainty does not account for systematic correlations between MiniBooNE and MicroBooNE.

This document was prepared by the MicroBooNE collaboration using the resources of the Fermi National Accelerator Laboratory (Fermilab), a U.S. Department of Energy, O ce of Science, HEP User Facility. Fermilab is managed by Fermi Research Alliance, LLC (FRA), acting under Contract No. DE-AC02-07CH11359. Micro-BooNE is supported by the following: the U.S. Department of Energy, O ce of Science, O ces of High Energy Physics and Nuclear Physics; the U.S. National Science Foundation; the Swiss National Science Foundation; the Science and Technology Facilities Council (STFC), part of the United Kingdom Research and Innovation; the Royal Society (United Kingdom); and The European Union's Horizon 2020 Marie Sklodowska-Curie Actions. Additional support for the laser calibration system and cosmic ray tagger was provided by the Albert Einstein Center for Fundamental Physics, Bern, Switzerland.

- \* microboone\_info@fnal.gov
- A. A. Aguilar-Arevalo *et al.* (MiniBooNE), Phys. Rev. Lett. **102**, 101802 (2009), arXiv:0812.2243 [hep-ex].
- [2] A. A. Aguilar-Arevalo et al. (MiniBooNE Collaboration), Phys. Rev. Lett. 121, 221801 (2018).
- [3] A. A. Aguilar-Arevalo et al. (MiniBooNE Collaboration), Phys. Rev. D 103, 052002 (2021).
- [4] C. Athanassopoulos et al. (LSND), Phys. Rev. C 54, 2685 (1996), arXiv:nucl-ex/9605001.
- [5] E. Wang, L. Alvarez-Ruso, and J. Nieves, Phys. Rev. C 89, 015503 (2014).
- [6] G. Blanpied et al., Phys. Rev. Lett. 79, 4337 (1997).
- [7] N. F. Sparveris *et al.*, Phys. Rev. C **78**, 018201 (2008), arXiv:0804.1169 [nucl-ex].
- [8] K. Abe et al. (T2K), J. Phys. G: Nucl. Part. Phys. 46, 08LT01 (2019).
- [9] C. Kullenberg *et al.* (NOMAD), Phys. Lett. B **706**, 268–275 (2012).
- [10] R. Acciarri et al. (MicroBooNE), JINST 12, P02017 (2017).
- [11] A. A. Aguilar-Arevalo et al. (MiniBooNE), Phys. Rev. D 79, 072002 (2009).
- [12] D. Casper, Nucl. Phys. B Proc. Suppl. 112, 161 (2002).
- [13] P. Abratenko et al. (MicroBooNE), (2021), arXiv:2110.14028 [hep-ex].
- [14] C. Andreopoulos et al., Nucl. Instrum. Meth. A 614, 87 (2010), arXiv:0905.2517 [hep-ph].
- [15] J. Tena-Vidal et al. (GENIE Collaboration), arXiv:2104.09179 (2021).
- [16] L. Alvarez-Ruso, J. Nieves, E. Sala, and E. Wang, Journal of Physics: Conference Series 1056, 012001 (2018).
- [17] R. Acciarri et al. (MicroBooNE), Eur. Phys. J. C 78, 82 (2018).
- [18] T. Chen and C. Guestrin (Association for Computing Machinery, New York, NY, USA, 2016) pp. 785–794.
- [19] M. Ester et al., KDD'96: Proceedings of the Second International Conference on Knowledge Discovery and Data Mining, 226 (1996).
- [20] G. J. Feldman and R. D. Cousins, Phys. Rev. D 57, 3873 (1998).
- [21] X. Ji et al., Nucl. Instr. and Meth. A 961, 163677 (2020).
- [22] P. Abratenko et al. (MicroBooNE), Phys. Rev. Lett. 123, 131801 (2019), arXiv:1905.09694 [hep-ex].
- [23] C. Andreopoulos et al., Nucl. Instr. and Meth. A 614, 87 (2010).
- [24] S. Agostinelli *et al.*, Nucl. Instr. and Meth. A **506**, 250 (2003).
- [25] P. Abratenko *et al.* (MicroBooNE), (2021) arXiv:2111.03556 [hep-ex].
- [26] P. Abratenko et al. (MicroBooNE), JINST 15, P07010 (2020).
- [27] P. Abratenko et al. (MicroBooNE), JINST 15, P12037 (2020).
- [28] M. L. Eaton, *Multivariate statistics: a vector space approach*, Wiley series in probability and mathematical statistics. Probability and mathematical statistics. (Wiley, New York, 1983 1983).
- [29] A. Aguilar-Arevalo et al. (MiniBooNE), Phys. Rev. Lett. 102, 101802 (2009).
- [30] E. Bertuzzo et al., Phys. Rev. Lett. 121, 241801 (2018).
- [31] P. Ballett et al., Phys. Rev. D 99, 071701 (2019).

[32] W. Abdallah, R. Gandhi, and S. Roy, Preprint (2020), arXiv:2010.06159 [hep-ph].