Possible canted antiferromagnetism in UCu₉Sn₄

U. Killer ^a E.-W. Scheidt ^a H. Michor ^b J. Hemberger ^c H.A. Krug von Nidda ^c W. Scherer ^a

^aChemische Physik und Materialwissenschaften, Universität Augsburg, 86159 Augsburg, Germany

^bInstitut für Festkörperphysik, TU Wien, 1040 Wien, Austria

^cEP V, Elektronische Korrelationen und Magnetismus, Institut für Physik, Universität Augsburg, 86159 Augsburg, Germany

Abstract

We report on the new compound UCu_9Sn_4 which crystallizes in the tetragonal structure I4/mcm with lattice parameters a=8.600Å and c=12.359Å. This compound is isotyp to the ferromagnetic systems RECu₉Sn₄ (RE = Ce, Pr, Nd) with Curie temperatures $T_C=5.5\,\mathrm{K}$, $10.5\,\mathrm{K}$ and $15\,\mathrm{K}$, respectively. UCu_9Sn_4 exhibits an uncommon magnetic behavior resulting in three different electronic phase transitions. Below $105\,\mathrm{K}$ the sample undergoes a valence transition accompanied by an entropy change of $0.5\,\mathrm{Rln2}$. At $32\,\mathrm{K}$ a small hump in the specific heat and a flattening out in the susceptibility curve probably indicate the onset of helical spin order. To lower temperatures a second transition to antiferromagnetic ordering occurs which develops a small ferromagnetic contribution on lowering the temperature further. These results are strongly hinting for canted antiferromagnetism in UCu_9Sn_4 .

Key words: valence transition, canted antiferromagnetism

Recent studies on ternary compounds like CeNi₉Ge₄ [1] and RECu₉Sn₄ (RE = Ce, Pr, Nd) [2] have attracted much interest because of their manifold electronic and magnetic properties. In the non-Fermi liquid (nFl) system CeNi₉Ge₄ we observed the largest ever recorded value of the electronic specific heat $\Delta c/T \approx$ 5.5 J K⁻²mol⁻¹ without presence of any trace of magnetic order [1] that is mainly based on single ion effects [3]. Long range ferromagnetic order was found in RECu₉Sn₄ (RE = Ce, Pr, Nd) with Curie temperatures $T_{\rm C}$ of 5.5 K, 10.5 K and 15 K, respectively [2]. These systems crystallize in the tetragonal structure I4/mcm with large RE-RE spacings of about 6.1 Å while the corresponding Ce-Ce distances in CeNi₉Ge₄ value at 5.548 Å. In this work we focus on the new isotyp compound UCu₉Sn₄ which is on the borderline between long range magnetic order and nFl behavior due to the expanded 5f-electron orbitals. The X-ray powder pattern of annealed (650°C for one week) polycrys-

talline UCu₉Sn₄ also adopts the tetragonal structure (I4/mcm) with a = 8.600Å and c = 12.359Å which are comparable to the lattice parameters of RECu₉Sn₄. The dc-susceptibility of UCu₉Sn₄ exhibits two pronounced transitions at 105K and 22K (Fig. 1). Above 105 K the susceptibility follows a Curie-Weiss law with $\mu_{\rm eff} = 2.9 \mu_{\rm B}$ which is in between the f¹ and f² state of Uranium. The upper transition at 105 K, which is independent of magnetic field, gives rise to a peak in specific heat (Fig. 2). A little anomaly is observed in resistivity measurements as well. The entropy of this anomaly (Fig. 2B) is half of that of an antiferromagnetic transition with effective spin of 1/2 ($\Delta S = 0.5R \ln 2$) indicating a valence transition from the mixed f^1/f^2 to f¹ state. This is confirmed by the magnetic entropy of $S = R \ln 4$ which is the same as for Ce 4f¹ in CeNi₉Ge₄. The expected moment of $2.54\mu_{\rm B}$ is masked by strong magnetic fluctuations below 60 K (see Fig. 2A).

Below 32 K the antiferromagnetic fluctuation tends to long range magnetic order visualized by forming out a shoulder in the susceptibility (arrows in Fig. 1A/B and Fig. 2A). The significant feature in the specific

 $^{^{\}rm 1}$ This work was supported by the SFB 484 of the Deutsche Forschungsgemeinschaft (DFG).

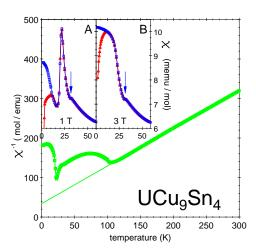


Fig. 1. Inverse magnetic dc susceptibility of UCu₉Sn₄ versus temperature measured in a magnetic field of 0.5 T.The straight line represents a Curie-Weiss fit to the data above 105 K. The insert shows dc- χ zero-field (ZFC) / field cooled (FC) splitting in A) $B=1\,\mathrm{T}$ and B) $B=3\,\mathrm{T}$

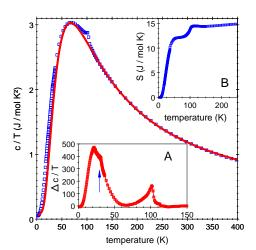


Fig. 2. The specific heat divided by temperature vs. temperature of UCu₉Sn₄. The solid line is a calculation of the phonon contribution using a Debye and two Einstein terms. A) The electronic contribution to the specific heat $\Delta c/T$. Notice the 3 anomalies at 22 K, 32 K and 105 K. B) The entropy of the magnetic contribution $S=R\ln 4$ per U-mol at 50 K indicates two low lying doublets also found in CeNi₉Ge₄.

heat and the magnetic field independent transition indicate a helimagnetic phase [4]. On decreasing temperature the sharp peak in the dc- χ is characteristic for a second transition into a commensurate antiferromagnetic structure. This is also confirmed by phonon adjusted $\Delta c/T$ data (Fig. 2A) where spin-reorientation is observed at 22 K.

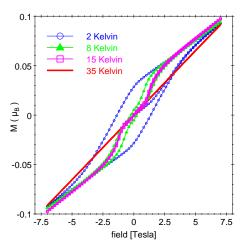


Fig. 3. Metamagnetic behavior and the formation of the canted antiferromagnetic phase below 8 K of UCu₉Sn₄.

With increasing magnetic field a slight ferromagnetic contribution develops at low temperature indicating a sign of a canted anitferromagnetic state. At high fields (≥ 3 T) a transition from the paramagnetic straight into the canted state occurs already at 32 K (Fig. 1B). In Fig. 3 the magnetic hysteresis corroborates the crossover form pure to canted antiferromagnetism with a spin-flop transition at 15 K and the opening of a hysteresis loop below 8 K with a spontaneous moment of $M_{\rm sat} \approx 0.03 \mu_{\rm B}$.

The ZFC/FC splitting in dc- χ (Fig. 1A/B) may be explained by forming spontaneous small ferromagnetic domains in the canted antiferromagnetic phase below 8 K. In this temperature range the ferromagnetic domains are growing in an external magnetic field. On the occasion of the strong spin-orbit coupling of uranium atoms the domain walls exhibit a large inertia. The absence of any frequency shift of the transition maximum in ac- χ measurements rules out frustration effects.

Summarizing three distinguished phase transitions are observed in UCu_9Sn_4 : i) valence shift at $105\,\mathrm{K}$, ii) onset of helimagnetic order at $32\,\mathrm{K}$, and iii) transition into commensurate antiferromagnetic structure at $22\,\mathrm{K}$ with magnetic field induced canting.

References

- [1] H. Michor et al., J. Mag. Mag. Mat. 272-276, (2004) 227.
- [2] S. Singhet al., J. Alloys Comp. 317-318 (2001) 560-566.
- [3] U. Killer et al., cond-mat/0402498.
- [4] J. Hemberger et al., cond-mat/0311249.