

# **CONVENTION VENUES**

# Arthur R. Outlaw-Mobile Convention Center



The Mobile Convention Center is the Gulf Coast's premier meeting and convention facility.

Located in downtown Mobile, Alabama, is a remarkable structure, featuring an award-winning design and state-of-the-art equipment and services.

Showcasing our unique design are spacious lobby areas which feature two- and three-story atrium ceilings, nautical lighting themes, and over 45,000 square feet of exterior glass. Outdoor terraces encompass three sides of the center, and you have the opportunity to peer across the historic Mobile River on three different levels.

The Center's function space is highlighted by our 100,000 square foot Exhibit Hall, a 15,000 square foot Grand Ballroom, and 16 Meeting Rooms. Concealed service corridors complete our versatile convention facility.



# Arthur R. Outlaw-Mobile Convention Center

# TOTAL CENTER GROSS SQUARE FEET - 317,000

Exhibit Hall	100,000 sq.ft.
Ballroom	, 1
Meeting Space	
Lobby/Prefunction	
Outdoor/River Terraces	
* Additional square footage includes	a 45' x 16' stage and
two (2) 12' x 22' dressing rooms.	

# **OTHER AMENITIES:**

- VIP Lounge overlooking Exhibit Hall and River.
- Ballroom stage and two dressing rooms.
- Meeting Planner and Show Manager offices adjacent to Exhibit Hall and VIP Lounge.
- Registration secured storage area.
- Full-service kitchen with complete corridor access.
- Two permanent concession stands, one with outdoor seating.

# **GENERAL CENTER INFORMATION**

The Exhibit Hall offers a minimum ceiling height of 30 feet.

- Light level is 80 ft. candles. Incandescent is 25 ft. candles.
- Space divisible in 50/50 split.
- Columns located on 150 ft. centers, total of eight. 54,000 sq.ft. is unobstructed space.
- Floor load capacity is 350 lbs. per sq.ft. Prefunction space is designed to accommodate registration and a variety of special events. Full theatrical services are available in Exhibit Hall and Ballroom with supplementary equipment. The building meets all requirements for handicapped accessibility.

# **BUILDING ACCESS & PARKING**

Two Main Entrances located on Water Street. Shuttle dropoff located on Water Street with covered canopies. Parking level accessibility located on Government Street. Hotel accessibility by covered, elevated skywalk across Water Street.

- 286 parking spaces under Center.
- 1,550 additional spaces connected to Center by same skywalk. Parking area may also be used for covered outside exhibit space.
- Elevator access to all levels and secured access to VIP Lounge.
- Access to Outdoor/River Terraces and upper levels.
- Parking Entrance and access to Exhibit Floor and freight docks for full-length vans.

# UTILITIES

Electrical service in Center is designed to accommodate a variety of electrical needs. Exhibit Hall utilities including electrical, water and compressed air are delivered by 30 ft. center flush mounted ground boxes.

- 120 volt, 1 phase, 20 amps.
- 120/208 volt, 3 phase, 4 wire with ground, 1 receptacle, 60 amps.

One South Water Street, Mobile, AL 36602

• 277/480 volt, 3 phase, 100 amps available at 150 ft. columns.

# TELEPHONE

www.mobileconventions.com | Phone: 251.208.2100 | Fax: 251.208.2150

A telephone conduit system is available with the Exhibit Hall with 25 instruments available from each utility box.

#### LIGHTING

Lighting in the Exhibit Hall is a combination of metal halide and high-pressure sodium. Incandescent lighting is of a quartz source. Light levels are easily adjustable to meet lighting needs.

#### **FREIGHT ACCESS**

Seven covered docks are available on the Exhibit Hall level with two drive-in access doors. Freight access also to Parking level.

#### **FREIGHT ELEVATION**

Two 8 ft. x 10 ft. 7,000 lb. freight elevators connect the Parking, Exhibit Hall and Concourse levels.

#### **SECURITY SYSTEM**

Surveillance television cameras, smoke and fire detectors monitor entire Center from central security office.

# AUDIO/VIDEO/DATA CABLES

Cable may be pulled through auxiliary conduit in the Exhibit Hall. Up/Down links can be wired into the building via existing raceways.

# **FOOD SERVICE**

Catering services are available to accommodate small meetings to large banquets. The integrity of the Exhibit Hall allows for dinner functions as well.

#### **Exhibit Hall Level:**

• Two permanent concession stands on either side of 50/50 split, with indoor and outdoor seating.

#### Concourse Level:

• Full-service kitchen with service corridors. There are numerous portable concession carts available for flexibility and mobility.

# **COMMUNICATIONS**

Master antenna television distribution system is available throughout entire Center.

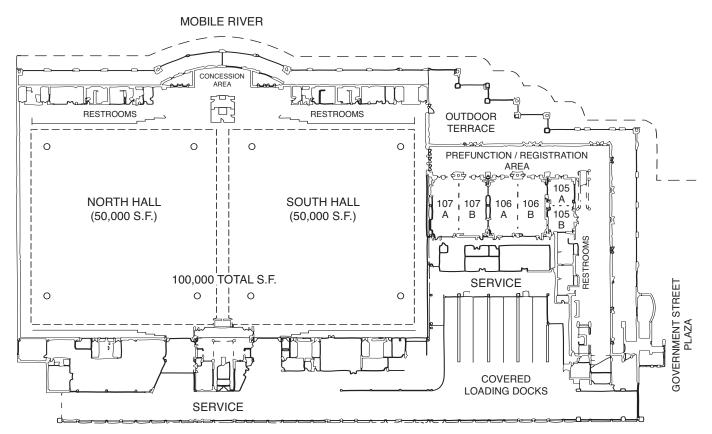
# MEDICAL EMERGENCIES

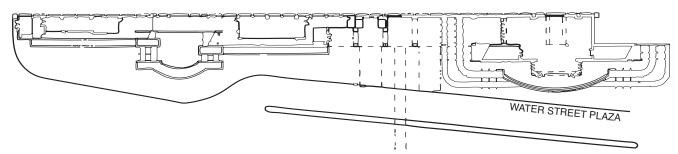
An emergency first aid station is located on the Exhibit Hall level. Health care officials can be provided upon request.

# **FLOOR LOAD**

Exhibit Hall floor load is 350 lbs. per sq.ft.

# **EXHIBIT HALL LEVEL**



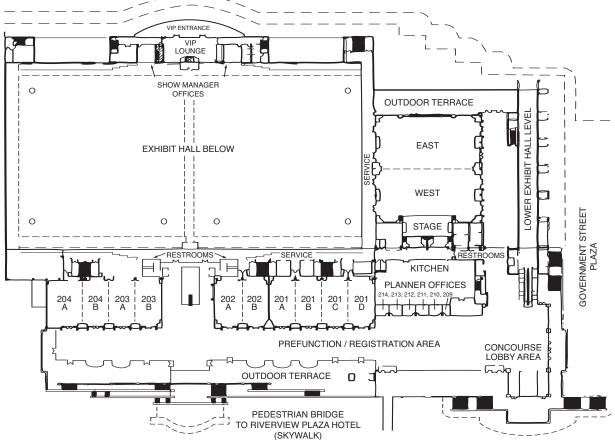


ROOM	ROOM DIMENSIONS			ROOM CAPACITIES				EXHIBITS
Exhibit Hall	Square Feet	Size in Feet	Ceiling Height	Banquet 60" Rounds	Theatre	Classroom 18" Tables	Reception	10'x10' Booths
North Hall	50,000	234 x 208	30'	4,140	5,555	4,448	5,286	267
South Hall	50,000	234 x 208	30'	4,140	5,555	4,448	5,286	267
Combined	100,000	234 x 416	30'	8,280	11,110	8,896	10,572	534
Meeting Rooms								
105A	700	27 x 24	12'	40	77	45	72	
105B	700	27 x 24	12'	40	77	45	72	N/A
Combined	1,400	27 x 48	12'	90	154	90	144	
106A	1,600	58 x 27	12'	100	177	100	167	
106B	1,600	58 x 27	12'	100	177	100	167	
Combined	3,200	58 x 55	12'	230	354	210	334	18
107A	1,500	58 x 26	12'	100	166	100	156	
107B	1,600	58 x 27	12'	100	177	100	167	
Combined	3,100	58 x 53	12'	230	343	210	323	17

 $\label{eq:prefunction} \ensuremath{\mathsf{Registration}}\xspace{0.5ex} \ensuremath{\mathsf{Area}}\xspace = 13,000 \ensuremath{\mathsf{square}}\xspace{0.5ex} \ensuremath{\mathsf{fet}}\xspace{0.5ex} \ensuremath{\mathsf{square}}\xspace{0.5ex} \ensuremath{\mathsf{areas}}\xspace{0.5ex} \ensuremath{\mathsf{square}}\xspace{0.5ex} \ensuremath{\mathsf{square}}\xspace{0.5ex} \ensuremath{\mathsf{square}}\xspace{0.5ex} \ensuremath{\mathsf{areas}}\xspace{0.5ex} \ensuremath{\mathsf{areas}}\xspace{0.5ex} \ensuremath{\mathsf{square}}\xspace{0.5ex} \ensuremath{\mathsf{areas}}\xspace{0.5ex} \ensuremath{\mathsf{areas}}\xspace{$ 

# **CONCOURSE LEVEL**

Prefunction/Registration Area = 39,000 square feet. All areas are handicapped accessible. Outdoor/River Terraces = 25,000 square feet.



ROOM	ROOM DIMEN		ROOM CAPACITIES				EXHIBITS	
Exhibit Hall	Square Feet	Size in Feet	Ceiling Height	Banquet 60" Rounds	Theatre	Classroom 18" Tables	Reception	10'x10' Booths
East	7,000	105 x 60	22'	450	685	462	737	40
West	7,000	105 x 60	22'	450	735	462	737	40
Combined	*15,508	105 x 120	22'	1,000	1,600	900	1,474	80
Meeting Rooms								
201A	1,700	54 x 30	17'	80	172	102	178	
201B	1,700	54 x 30	17'	80	172	102	178	
201C	1,700	54 x 30	17'	80	172	102	178	
201D	1,700	54 x 30	17'	80	172	102	178	
Combined	6,834	54 x 120	17'	450	830	519	712	38
202A	1,800	54 x 32	17'	90	172	102	189	
202B	1,600	54 x 30	17'	90	172	102	178	
Combined	3,536	54 x 62	17'	200	397	231	367	20
203A	1,700	54 x 30	17'	90	172	102	178	
203B	1,800	54 x 32	17'	90	172	102	189	
Combined	3,536	54 x 62	17'	200	397	231	367	20
204A	2,500	54 x 43	17'	200	288	168	262	
204B	1,700	54 x 30	17'	90	172	102	178	
Combined	4,252	54 x 73	17'	300	484	309	440	24
Meeting Planne	r/Registration an	d Storage Offices						
209	108	9 x 12	9'	N/A	N/A	N/A	N/A	N/A
210, 211, 212, 213, 214	180	15 x 12	9'	N/A	N/A	N/A	N/A	N/A
Show Managers	Offices							
243	440	20 x 22	9'	N/A	N/A	N/A	N/A	N/A
248	440	20 x 22	9'	N/A	N/A	N/A	N/A	N/A
VIP Lounge	1,500	24 x 58	Accessibility via VIP elevator.					
Kitchen	5,500	50 x 110	Accessibility to all areas via service corridors.					

\* Additional square footage includes a 45' x 16' stage and two (2) 12' x 22' dressing rooms.