# CHAPTER-5

# **CRIME AGAINST WOMEN**

Although Women may be victims of any of the general crimes 'Murder', such as 'Robbery', 'Cheating', etc, only the crimes which are directed specifically against Women are characterised as 'Crimes Against Women'. Various new legislations have been brought and amendments have been made in existing laws with a view to handle these crimes effectively. These are broadly classified under two categories.

- (1) The Crimes under the Indian Penal Code (IPC)
- (i) Rape (Sec. 376 IPC)
- (ii) Kidnapping & Abduction for specified purposes (Sec. 363 - 373 IPC)
- (iii) Homicide for Dowry, Dowry Deaths or their attempts (Sec. 302/304-B IPC)
- (iv) Torture both mental and physical (Sec. 498-A IPC)
- (v) Molestation (Sec. 354 IPC)
- (vi) Sexual Harassment (Sec. 509 IPC)
- (vii) Importation of girls (upto 21 years of age) (Sec. 366-B IPC)
- (2) The Crimes under the Special & Local Laws (SLL)

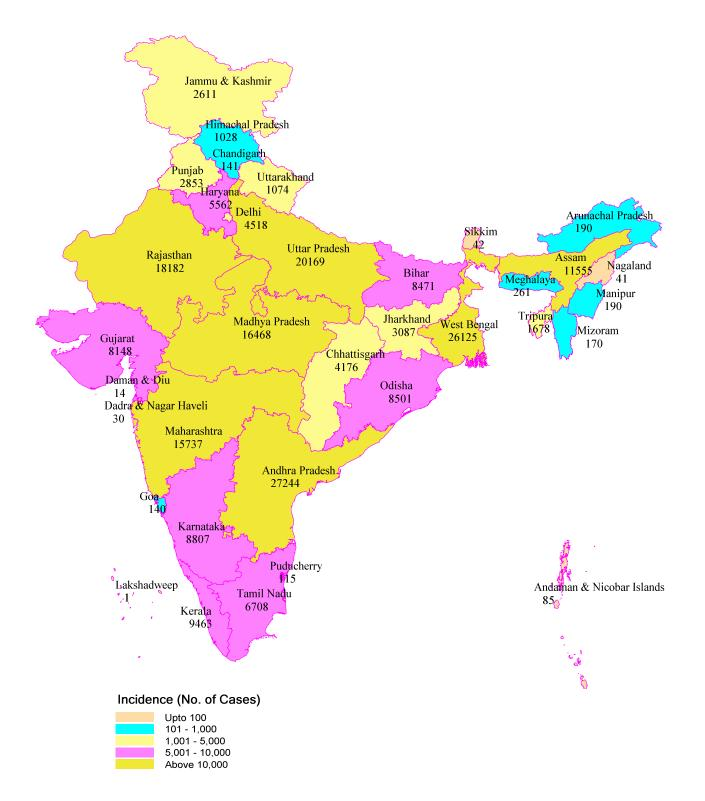
Although all laws are not gender specific, the provisions of law affecting women significantly have been reviewed periodically and amendments carried out to keep pace with the emerging requirements. The gender specific laws for which crime statistics are recorded throughout the country are -

- (i) Immoral Traffic (Prevention) Act, 1956
- (ii) Dowry Prohibition Act, 1961
- (iii) Indecent Representation of Women (Prohibition) Act, 1986
- (iv) Commission of Sati (Prevention) Act, 1987

#### Reported Incidents of crime (Incidence...2,13,585)

A total of 2,13,585 incidents of crime against women (both under IPC and SLL) were reported in the country during 2010 as compared to 2,03,804 during 2009 recording an increase of 4.8% during 2010. These crimes have continuously increased during 2006 - 2010 with 1.64.765 cases in 2006, 1,85,312 cases in 2007. 1,95,856 cases in 2008, 2,03,804 cases in 2009 and 2,13,585 cases in 2010. Andhra Pradesh, accounting for nearly 7.1% of the country's population, has accounted for 12.8% of total crimes against women in the country by reporting 27,244 cases. West Bengal with 7.6% share of country's population has accounted for nearly 12.2% of total crime against women by reporting 26,125 cases in 2010.

# INCIDENCE OF CRIME AGAINST WOMEN DURING 2010 (All India 213585)



## Crime Rate (Crime rate... 18.0)

The rate of crime has increased marginally from 17.4 during the year 2009 to 18.0 during 2010. Tripura reported the highest rate of crime against women at 46.5 during 2010.

# **Trend Analysis**

The crime head-wise details of reported crimes during 2006 to 2010 along with percentage variation are presented in Table-5(A). *The crime* against women has increased by 4.8% over 2009 and by 29.6% over 2006. The IPC component of crimes against women has accounted for 96.0% of total crimes and the rest 4.0% were SLL crimes against women.

The proportion of IPC crimes committed against women towards total IPC crimes has increased continually during last 5 years from 8.2% in 2006 to 9.6% during 2010.

#### Table - 5(A)

Crime Head-wise Incidents of Crime Against Women during 2006 - 2010 and Percentage variation in 2010 over 2009

SI. No.	Crime Head		Percentage variation in				
		2006	2007	2008	2009	2010	2010 over 2009
1.	Rape (Sec. 376 IPC)	19,348	20,737	21,467	21,397 22,172		3.6
2.	Kidnapping & Abduction (Sec. 363 to 373 IPC)	17,414	20,416	22,939	25,741 29,795		15.7
3.	Dowry Death (Sec. 302 / 304 IPC)	7,618	8,093	8,172	8,383	8,391	0.1
4.	Torture (Sec. 498-A IPC)	63,128	75,930	81,344	89,546	94,041	5.0
5.	Molestation (Sec. 354 IPC)	36,617	38,734	40,413	38,711	40,613	4.9
6.	Sexual Harassment (Sec. 509 IPC)	9,966	10,950	12,214	11,009	9,961	-9.5
7.	Importation of Girls (Sec. 366-B IPC)	67	61	67	48	36	-25.0
8.	Sati Prevention Act, 1987	0	0	1	0	0	-
9.	Immoral Traffic (Prevention) Act, 1956	4,541	3,568	2,659	2,474	2,499	1.0
10.	Indecent Representation of Women (Prohibition) Act, 1986	1,562	1,200	1,025	845	895	5.9
11.	Dowry Prohibition Act, 1961	4,504	5,623	5,555	5,650	5,182	-8.3
	Total	1,64,765	1,85,312	1,95,856	2,03,804	2,13,585	4.8

#### Jammu & Kashmir 19.5 Himachal Pradesh 15.4 Punjab<sup>Chandigarh</sup> 10.5 12.5 U Uttarakhand 10.9 Haryana 22.6 Delhi Arunachal Pradesh Sikkim 24.615.4 6.9 Uttar Pradesh Rajasthan Assam 10.1 Nagaland 27.1 37.3 Bihar \$1.8 Meghalaya 8.7 10 **M**anipur 7 Tripura Jharkhand Madhya Pradesh 46,5 West Bengal Mizoram 10 22.8 Gujarat 16.9 29 14 Chhattisgarh 17 Daman & Diu Odisha 20.8 7 Dadra & Nagar Haveli 10.6 Maharashtra 14.3 Andhra Pradesh 32.4 Goa 8 Karnataka 15 Puducherry 10.3 Lakshadweep Andaman & Nicobar Islands 1.4 Tamil Na<mark>du</mark> Kerala 19.7 🚫 27.1 9.9 Rate of Crime Upto 5 5 - 10 10 - 20

# **RATE OF CRIME AGAINST WOMEN DURING 2010** (All India 18.0)

Above 20

Note:

Rate of Crime against Women means number of crimes against women per one lakh population.

 Table - 5(B)

 Proportion of Crime against Women (IPC) towards total IPC crimes

SI. No.	SI. No. Year Total IPC Crimes		Crime Against women (IPC cases)	Percentage to total IPC crimes	
1	2006	18,78,293	1,54,158	8.2	
2	2007	19,89,673	1,74,921	8.8	
3	2008	20,93,379	1,86,617	8.9	
4	2009	21,21,345	2,03,804	9.2	
5	2010	22,24,831	2,13,585	9.6	

# Crime head-wise analysis (IPC)

Rape (Sec. 376 IPC) (Incidence...22,172 Rate...1.9)

An increasing trend in cases of rape has been observed during 2006 - 2008. A mixed trend in the incidence of rape has been observed during 2008 - 2010. These cases reported an increase of 7.2% in 2007 over 2006, an increase of 3.5% in 2008 over 2007, a decline of 0.3% in 2009 over 2008 and an increase of 3.6% in 2010 over 2009. Madhya Pradesh has reported the highest number of Rape cases (3,135) accounting for 14.1% of total such cases reported in the country. However, Mizoram has reported the highest crime rate 9.1 as compared to National average of 1.9.

Rape cases have been further categorised as Incest Rape and other Rape cases.

#### Incest Rape (Incidence...288)

Incest rape cases have decreased by 10.3% from 321 cases in 2009 to 288 cases in 2010 as compared to 3.6% increase in overall Rape cases. Maharashtra (44) has accounted for the highest (15.3%) of the total such cases reported in the country. (See Table 5.3)

#### **Rape Victims**

There were 22,193 victims of Rape out of 22,172 reported Rape cases in the country. 8.9% (1,975) of the total victims of Rape were girls under 14 years of age, while 16.1% (3,570) were teenaged girls (14-18 years). 57.4% (12,749) were women in the age-group 18-30 years. 3,763 victims (17.0%) were in the age-group of 30-50 years while 0.6% (136) were over 50 years of age. The details are given in Table-5.3.

Offenders were known to the victims in as many as 21,566 (97.3%) cases. Parents / close family members were involved in 1.3% (288 out of 21,566) of these cases, neighbours were involved in 36.2% cases (7,816 out of 21,566) and relatives were involved in 6.2% (1,344 out of 21,566) cases. The State / UT / City-wise details are presented in Table-5.4. Kidnapping & Abduction (Sec. 363-373 IPC) (Incidence...29,795 Rate...2.5)

These cases have reported an increase of 15.7% as compared to previous year (25,741). Uttar Pradesh (5,468) has accounted for 18.4% of the total cases at the National level. Delhi UT has reported the highest rate at 9.5 as compared to the National average of 2.5.

Dowry Deaths (Sec. 302, 304B IPC) (Incidence...8,391 Rate...0.7)

These cases have increased by 0.1% over the previous year (8,383). 26.4% of the total such cases reported in the country were reported from Uttar Pradesh (2,217) alone followed by Bihar (1,257) (15.0%). The highest rate of crime (1.3) was reported from Bihar as compared to the National average of 0.7.

### Torture (Cruelty by Husband & Relatives) (Sec. 498-A IPC) (Incidence...94,041 Rate...7.9)

'Torture' cases in the country have increased by 5.0% over the previous year (89,546). 18.9% of these were reported from West Bengal (17,796). The highest rate of 26.0 was reported from Tripura as compared to the National rate at 7.9.

#### Molestation (Sec. 354 IPC) (Incidence...40,613 Rate...3.4)

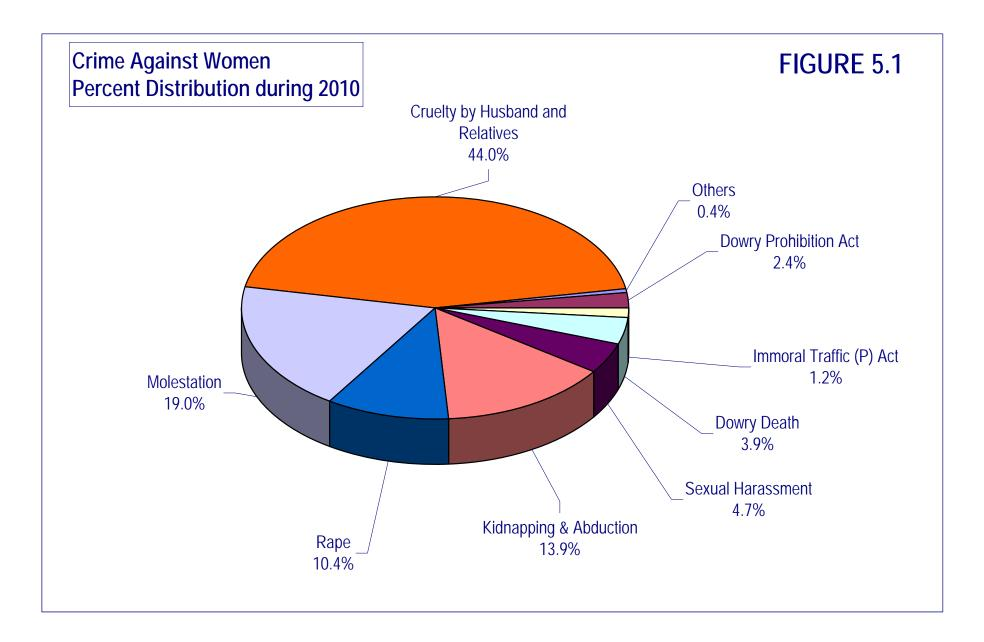
Incidents of Molestation in the country have increased by 4.9% over the previous year (38,711). Madhya Pradesh has reported the highest incidence (6,646) amounting to 16.4% of total such cases. Tripura has reported the highest rate (10.4) as compared to the National average of 3.4.

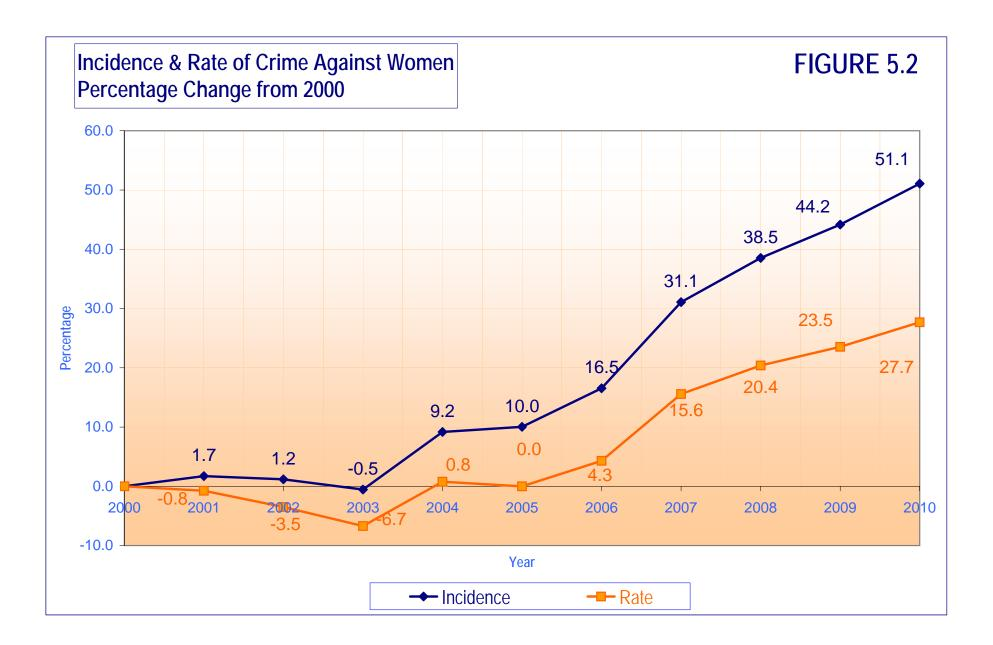
Sexual Harassment (Sec. 509 IPC) (Incidence...9,961 Rate...0.8)

The number of such cases has decreased by 9.5% over the previous year (11,009). *Andhra Pradesh has reported* 45.8% of cases (4,562) followed by Maharashtra 11.8% (2,524). Andhra Pradesh has reported the highest crime rate 5.4 as compared to the National average of 0.8.

#### Importation of Girls (Sec. 366-B IPC) (Incidence...36)

A decrease of 25.0% has been observed in such cases as 36 cases were reported during the year 2010 as compared to 48 cases in the previous year (2009). Bihar, Jharkhand and West Bengal have reported 8 cases each accounting for two-third of total such cases at the National level.





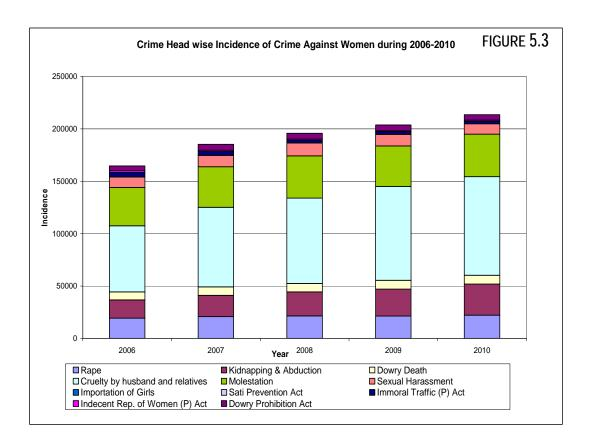
Crime-head wise analysis (Special Laws)

Immoral Traffic (Prevention) Act (Incidence...2,499 Rate...0.2)

Cases under this Act have registered an increase of 1.0% during the year as compared to the previous year (2,474). 22.7% (567) cases were reported from Tamil Nadu and Andhra Pradesh accounted for 21.9% (548) cases. Daman & Diu reported the highest crime rate of 3.0 as compared to the National average of 0.2.

# Sati Prevention Act (Incidence...Nil)

No case was registered under this Act in 2010 similar to the situation in 2009.



#### Indecent Representation of Women (Prohibition) Act (Incidence...895 Rate...0.1)

An increase of 5.9% was noticed in cases under this Act as compared to previous year (845). *Andhra Pradesh* with 753 cases has accounted for 84.1% of total such cases at the National *level* which has also reported the highest crime rate of 0.9 as compared to the National average rate of 0.1.

## Dowry Prohibition Act (Incidence...5,182 Rate...0.4)

The cases under this Act have decreased by 8.3% as compared to the previous year (5,650). 22.9% cases were reported from Andhra Pradesh (1,186) followed by Karnataka (1,077) accounting for 20.8% of total cases at the National level. The highest crime rate was reported from Odisha at 2.3 as compared to 0.4 at the National level.

# Crime against Women in Cities (All-India...2,13,585 Cities...24,335)

35 cities having population over 10 lakh (See Chapter-2) have been identified as Mega cities as per population census 2001. A total of 24,335 cases of crimes against women were reported from these 35 cities as compared to 23,983 cases in the year 2009 reporting an increase of 1.5%. The rate of crime in cities at 22.6 was comparatively higher as compared to the National rate of 18.0.

Among 35 cities, Delhi (3,886) has accounted for 16.0% of total crimes followed by Hyderabad (1,964) (8.1%). The crime rate was significantly higher in Vijayawada, Jaipur, Faridabad, Lucknow, Vishakhapatnam and Agra at 113.7, 50.9, 47.0, 46.4, 45.6 and 45.3 respectively as compared to average of mega cities at 22.6.

Delhi city has accounted for 23.0% of Rape cases, 37.7% of Kidnapping & Abduction cases, 14.6% of Dowry Deaths and 16.5% of Molestation cases among 35 cities. Hyderabad has reported 12.2% of cases of Cruelty by Husband and Relatives. Vijayawada has reported 16.0% of cases of Eve-teasing. Kolkata city has reported 3 out of 7 cases reported under Importation of Girls.

It is worthwhile to mention that Bengaluru, Chennai, Hyderabad, Mumbai and Jaipur have booked more cases under Special & Local Laws among the mega cities. 11.9% (111 out of 934) of cases under Immoral Traffic (Prevention) Act and 81.3% (557 out of 685) of Dowry Prohibition Act cases were registered in Bengaluru city alone. Similarly, 18.6% (174), 14.3% (134) and 13.2% (123) of 934 cases under Immoral Traffic (Prevention) Act Hyderabad, were registered in Chennai and Mumbai respectively. All the 24 out of 26 cases under Indecent Representation of Women (Prohibition) Act cases were registered in Jaipur city accounting for 92.3% of such cases.