# PAPER RECYCLING IN JAPAN

**April**, 2009

**Paper Recycling Promotion Center** 

# Table of Contents

1 Definition of Recovered Paper	I
2 Sources and Types of Recovered Paper	2
1) Types of Recovered Paper	2
2) Sources of Recovered Paper	3
3) Paper Collection and Role of Recycler	3
3 Products From Recovered Paper	4
1) Recovered Paper as Raw Material for Paper Manufacture	4
2) Use for Non-Paper-Items	
4 Current State of Paper Collection	5
1) Recovery Rate	
2) Trends in Recovery Volumes and Recovery Rates	
3) Upper Limit of Recovery Rate	
5 Trends in Recovered Paper Consumption and Utilization Rates	
1) Utilization Rate	
2) Trends in Consumption Volumes and Utilization Rates	
6 Recovery Rates and Utilization Rates	
1) Recovery Rates Exceed Utilization Rates	
2) Exports of Recovered paper	
7 Importance of Paper Separation	
1) Why Paper Is Separated	
2) Recovered Paper Quality Standards	
8 Recovered Paper Treatment Process	
1) Defibering	
2) Dust removal	
3) Dispersing	
4) Bleaching	
5) Deinking	
6) Washing and drainage	
9 Supply and Quality of Recovered Paper	
buppiy and Quanty of Recovered Laper	11
Paper Recycling Issues	
Tupor Recogning 1884e8	
1 Paper Recycling Efforts by Local Authorities and Citizens	12
2 Paper Recycling and the Environmental Problem	
3 Recovered Paper vs. Wood Pulp	
4 Paper Recycling at the Office	
1) Major challenges for paper recycling at the office	
2) Five points for good functioning of paper recycling in office building for tenants	
3) Five points for successful paper recycling in an office building	
5 Legal Framework for Paper Recycling	
5 Legal Framework for Faper Recycling	13
Selected References	14
222222 22222000	
Appendix	
Grouping and Major Grades of Recovered Paper	15
Guidelines for sorted residential old paper and paperboard, and sorted office paper	
Production and consumption/recovery volume and utilization volume	18

Japan's total production of paper and paperboard for 2008 came to 30.625 million tons, making the country the third largest producer after the USA and China. Paper (newsprint, printing & copier paper, wrapping paper, sanitary paper, etc.) accounted for 61.5% of the total (at 18.826 million tons), while paperboard (corrugated paper base, white paperboard, patent-coated paperboard, color paperboard, etc.) accounted for 38.5% (11.800million tons).

Paper and paperboard are made from wood pulp and recovered paper. For 2008, use of recovered paper for this purpose stood at 19.006 million tons, while use of wood pulp came to 11.775 million tons.

# 1 Definition of Recovered Paper

The term of *recovered paper* generally refers to used paper recovered for use as raw material in the manufacture of new paper and paperboard.

Under government notification (3 Consumer Goods Industries Bureaus Notification no.343, December 24, 1991) issued pursuant to the Law for Promotion of Utilization of Recyclable Resources (put into force on October 25, 1991), now the Law on the Promotion of Effective Utilization of Resources (hereinafter "the Recycling Law"), recovered paper is defined as:

Material that is known or believed to have value in use as an ingredient in the production of paper, where such material comes from an article (such as stationery, paper products, and books) that consists in whole or in part of paper and that has been used, or discarded, or collected unused (and inclusive of such material imported into Japan following collection abroad).

But the law also specifically excludes from the definition

...those materials generated during the process of paper production at paper-making mills and operational sites operated by paper manufacturers, and also, in case of processing at paper-making mills (including those processed by other business operators commissioned by paper manufacturers before shipping products) and used by the paper manufacturers as paper stock without being shipped as goods.

The definition enables a differentiation to be made between waste paper and recovered paper, in line with the same differentiation made by paper manufacturers and recyclers in the United States and Europe.

## The Place of Recovered Paper in the Paper/Pulp Industry

Use of recovered paper as raw material for new paper is an important means for reducing waste and effectively using resources, and is therefore of considerable social importance. In 2008, recovered paper (including pulp from recovered paper) accounted for 61.8% of the raw material for production of new paper, making it the significant resource for paper production.

# 2 Sources and Types of Recovered Paper

#### 1) Types of Recovered Paper

Recovered paper can be divided into two main categories, according to source: post-consumer recovered paper from residences, stores, and other such end users, and pre-consumer recovered paper from paper processing sites. An intermediate category may also be defined: commercial recovered paper, consisting of empty corrugated containers and other such material generated in large quantities by shopping malls, supermarkets, and other such businesses. The figure 1 shows the types and sources of recovered paper.

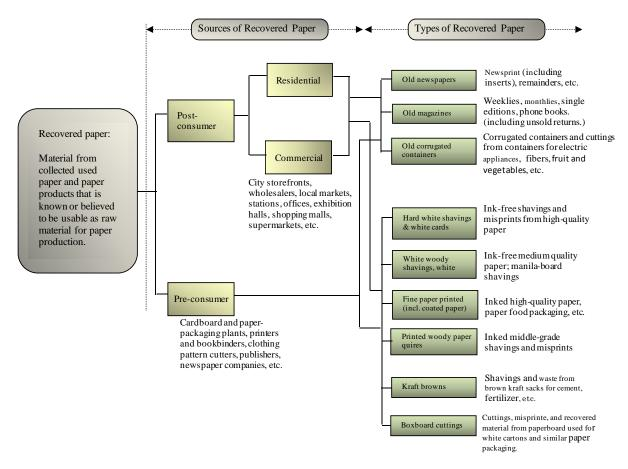


Figure 1 Sources and Types of Recovered Paper
Source: Paper Recycling Promotion Center, Survey Report on Recovered Paper Use and Environmental Impact, March 2001.

The Ministry of Economy, Trade and Industry defines nine statistical groups (subdivided into 25 grades) that serve as general categories. In the marketplace, however, recovered paper from sources such as printing and bookbinding facilities is further divided into additional, more closely defined categories. (Source: Grouping and Major Grades of Recovered Paper)

Three categories—newsprint, magazines, and corrugated container—account for over 80% of all recovered paper. Pre-consumer paper recovered from printing and bookbinding plants, sheet cutting facilities, newspaper plants, and similar businesses is divided into categories such as white shavings and cards, high-grade white wood-containing shavings and white wood-containing shavings (high-grade white unprinted wood-free), and white ledger and color ledger (printed).

#### 2) Sources of Recovered Paper

As previously mentioned, recovered paper is generated by residences, offices, printers and bookbinders, carton box and corrugated container manufacturers, shopping malls, grocery stores, and other such sources. Throughout the world, recovered paper is generated from the following four sources.

#### ①Residential

Single family and multi-family residences generate newsprints, magazines, corrugated containers as well as sorted mixed paper.

- ②Commercial
  - Shopping malls, stations, local markets, and supermarkets, etc. generate large quantities of corrugated containers.
- ③Industrial

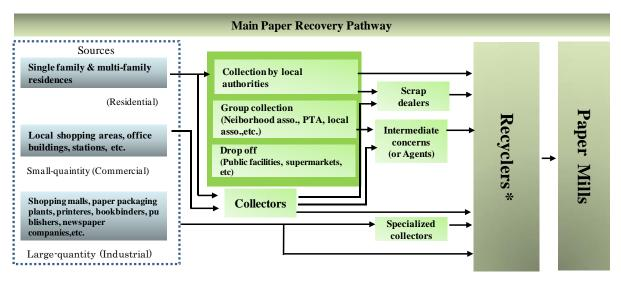
Paper processing concerns (printers, bookbinders, newspaper companies, and others) generate shavings, misprints, and leftovers, etc.

4 Office and institutional

Business offices generate copier paper, classified documents, newsprints as well as magazines, etc.

#### 3) Paper Collection and Role of Recycler

Specialized collectors collect paper from large-quantity sources, and then pass the paper to a recycler\* who can then deliver it to mills for use as raw material(Figure 2). Some recyclers also undertake collection on their own. While recovered paper follows a variety of pathways from its source, it ultimately lands in the hands of the recycler. The recycler weighs the paper, presses it with a pressing machine into approximately 1-ton units, and sells it to mills. The recycler is responsible not only for gathering the requisite quantities, but also for ensuring that the delivered paper is of uniform quality and contains no constituents unsuitable for reuse as raw material. Accordingly, the recycler must check quality carefully when purchasing and shipping, and sort the recovered paper carefully prior to packaging it for delivery.



Recycler refers to recovered paper dealers entitled to deliver recovered paper to paper making mills by paper and paperboard manufacturers.

Figure 2 Paper Collection and Role of Recycler

# 3 Products From Recovered Paper

# 1) Recovered Paper as Raw Material for Paper Manufacture

The most prominent characteristic of paper recycling is that it converts paper back into new paper. In 2008 Japan recovered about 22.75 million tons of paper, of which it exported about 3.5 million tons. The country also imported about 0.06 million tons. Domestic reuse, therefore, came to about 19 million tons, of which 99% was used as raw material for new paper manufacture.

Recovered paper is suitable for producing a wide variety of papers and paperboards. Paper uses include newsprint, magazines, phonebooks, mid-grade and low-grade printing paper, and tissue paper. Paperboard uses include boards for corrugated containers and paper containers (Figure 3).

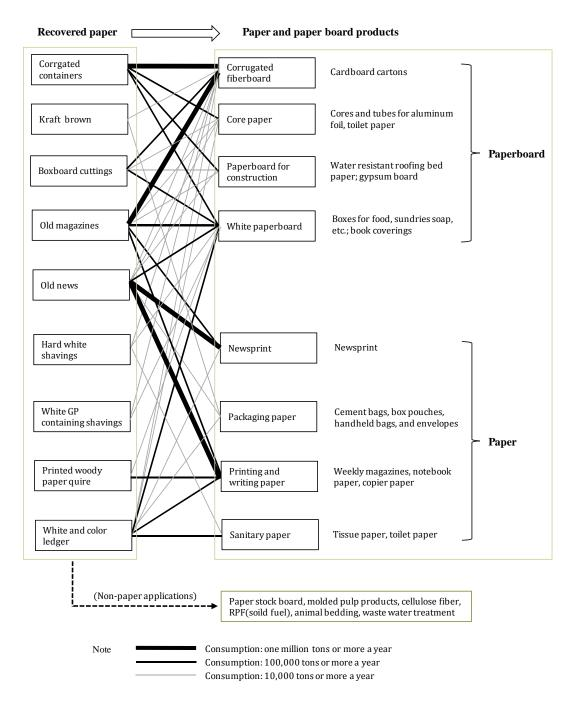


Figure 3 Products from Recovered paper

# 2) Use for Non-Paper-Items

The remaining 1% was used as raw material for producing non-paper items such as molded pulp products, paper stock board, animal bedding, and solid fuel. Recent noteworthy non-paper applications also include use in road paving and waste-water treatment (where recovered paper is mixed with fibers to absorb moisture). Use of recycled paper for such non-paper applications remains relatively low in Japan, but is expected to increase as a result of ongoing efforts to promote effective use of the segment of recovered paper that is not suitable for papermaking.

In particular, such paper can be mixed with waste plastic to create a high-quality fuel known as RPF (Refuse Paper & Plastic Fuel). This fuel type is now in considerable demand, as it is possible to vary the fuel's calorific value (over a range of 5,000 to 10,000 kcal/kg) by

controlling the ratio of input paper and plastic. A 50:50 mix, for example, provides a calorific value of 6,190 kcal/kg (measured LCV), which is about the same as that of coal. RPF is now used in boilers and driers at paper and steel plants. Use of RPF as an alternative to fossil fuel helps to reduce CO<sub>2</sub> emissions and is considered environmentally friendly.

# 4 Current State of Paper Collection

#### 1) Recovery Rate

The recovery rate can be defined as the total amount of P&PB (paper and paperboard) recovered as a percentage of the total amount consumed RP (recovered paper) fiber. Within this document, we use the term to refer exclusively to consumption and recovery within Japan.

Amt recovered RP in Japan (Amt shipped RP to manufacturers+ Amt exported RP – Amt imported RP)

(in Japan) 

Amt consumed P&PB in Japan (Amt sold P& PB by manufacturers + Amt exported P&PB – Amt. Imported P& PB)

\*includes shipments of pulp generated from recovered paper,

converted to corresponding paper amount.

#### 2) Trends in Recovery Volumes and Recovery Rates

#### **Trends in recovery rates**

Annual recovery volume has risen steadily since the 1980s, almost tripling from 8.078 million tons in 1980 to 22.746 million tons in 2008. Since 1980s the recovery rate held fairly steady at about 50%, and remained stagnant at about 51% for the five-year period from 1992 to 1996, but then began a rapid and long-term rise as recovery efforts were boosted by an increased awareness of environmental problems and resource recycling, and efforts by local authorities to reduce waste, with recovery outpacing recovered paper supply and demand. In particular, it began a steep climb that has continued to the present. By 2008 the rate had reached 75.1%, significantly higher than the 46.2 % recorded for 1980(Figure4).

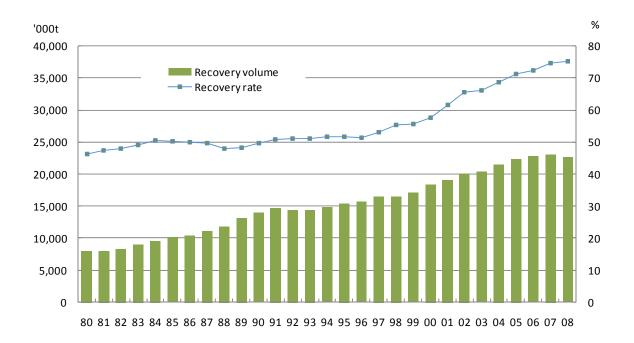


Figure 4 Trends in Recovery Rates

# Recovery Rates by Category

The 2007 recovery rate of pure newsprint, discounting the large volume of advertising inserts that are mixed in (estimated at 40% by weight), is calculated to have been about 87%. Recovery of printing & copier paper, inclusive of the aforementioned advertising inserts, was approximately 60%. Recovery of corrugated container is estimated to have been about 92%, derived by discounting the published figures by about 10% to eliminate the impact from the counting of corrugated container that entered the country as packaging for imported goods.

#### 3) Upper Limit of Recovery Rate

It should be kept in mind that the denominator used to calculate the recovery rate (that is, the total quantity of paper consumed in Japan) includes non-recoverable and non-recyclable items such as sanitary paper (tissue paper, etc.) and water-resistant and humidity-resistant processed papers. This fact effectively places an upper limit on the achievable rate. This limit is provisionally calculated to be about 73% (a rough calculation that omits consideration of recovery of import/export packaging materials and of other potentially relevant parameters).

In view of this upper limit, the current recovery rate appears to be very high and can be considered a very significant achievement.

# **5 Trends in Recovered Paper Consumption and Utilization Rates**

#### 1) Utilization Rate

The *utilization rate* for recovered paper can be defined as the volume of RP (recovered paper) consumption in paper production as a percentage of the total volume of fiber consumption as raw material for this purpose. Specifically;

\* Fiber that does not originate from wood pulp. Accounts for less than 1% of total figure used. Includes viscous staple fiber, knot screen waste, manila fiber, mitsumata fiber, etc.

#### 2) Trends in Consumption Volumes and Utilization Rates

#### **Trends in Utilization Rates**

Consumption of recovered paper has been rising since the 1980s, increasing from 7.857 million tons in 1980 to 19,006 million in 2008 (an increase of 142%). The utilization rate has also risen steadily during this period, from 41.5% in 1980 to 51.5% in 1990 (the first year the rate exceeded 50%). Subsequent increases outpaced the targets set by the Recycling Law: the 2000 target of 56% was achieved in 1999 (56.1%), while the 2005 target of 60% was passed in 2003 (with actual rates of 60.2% in 2003, 60.4% in 2004, and 60.3% in 2005). As a result of the rapid increase, a new 2010 target of 62% was announced in December of 2005. Paper manufacturers and other significant participants are currently working to reach this new goal. As of 2008, it achieved 61.8% (Figure5).

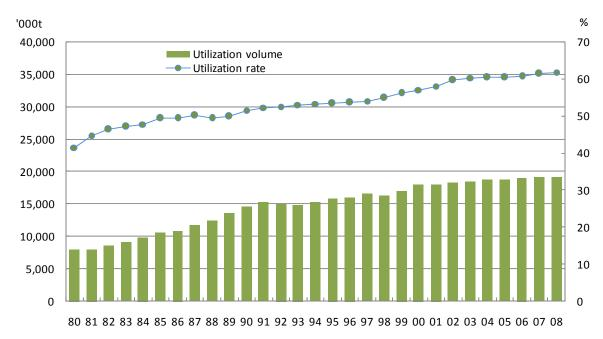


Figure 5 Trends in Utilization Rates

# **OUTILIZATION** Rates for Paper and Paperboard

In 2008, the consumption of recovered paper in paper manufacture stood at 39.3%, while the rate in paperboard manufacture reached 92.9%. To achieve further progress, therefore, it is apparent that emphasis must be placed on improving the rate for paper manufacture—for example, by increasing use in the manufacture of printing paper.

#### **6 Recovery Rates and Utilization Rates**

# 1) Recovery Rates Exceed Utilization Rates

In recent years, collection and supply of recovered paper has been driven up by increased awareness of environmental problems, stronger interest in recycling, and constant efforts by local authorities to reduce waste. As a result, supply is exceeding demand by an increasing margin.

The recovery rate for 2008 was 75.1 %, up 0.6 % from 2007. The utilization rate within Japan, at 61.8%, trailed the recovery rate by 13.3 %. As the table 1 shows, this disparity has increased every year since 2002.

Table 1 Trends in Recovery Rates and Utilization Rates

year	Recovery rates (A) (%)	Utilization rates (B) (%)	Difference $(A) - (B)$
2002	65.4	59.6	5.8
2003	66.1	60.2	5.9
2004	68.5	60.4	8.1
2005	71.1	60.3	10.8
2006	72.4	60.6	11.8
2007	74.5	61.4	13.1
2008	75.1	61.8	13.4

# 2) Exports of Recovered paper

Exports of recovered paper exceeded 1 million tons for the first time in 2001 and have been growing sharply ever since, reaching 3.491 million tons in 2008. The 2008 export volume was equivalent to 11.5 % of domestic paper and paperboard consumption for the year, which stood at 30.30 million tons. Strong export demand is a significant factor underlying the growing recovery rate.

The table 2 shows yearly export volumes for each year since 2001, both by weight and as a percentage of total paper and paperboard consumption for that year. The share in 2008 came to somewhat lower than in previous year.

Table 2 Trends in Recovered Paper Export

Year	Exported Recovered Paper ('000 tons)	As Share of Paper and Paperboard Consumption (%)
2001	1,466	4.7
2002	1,897	6.2
2003	1,971	6.4
2004	2,835	9.1
2005	3,710	11.8
2006	3,887	12.3
2007	3,884	12.3
2008	3,491	11.5

#### 7 Importance of Paper Separation

# 1) Why Paper Is Separated

As indicated above, the most recently established target calls for a utilization rate of 62% by 2010. In fact, however, the current utilization rate of 61.8% appears to be close to an upper limit, and additional growth may be extremely difficult to attain. In particular, continued growth would require improvement in the rate achieved in the manufacture of printing & copier paper (where the current utilization rate remains low). But this would in turn require reliable supply of higher-grade recovered paper, as well as a significant increase in demand for recycled paper among both large-volume users including printing and publishing businesses and general consumers. The target is therefore a topic of considerable concern within the industry.

A noteworthy characteristic of paper recycling is that each type of paper tends to have its own specific destination: recovered newspapers are mainly turned into new newsprint; corrugated containers become input for new corrugated containers (cardboard boxes); magazines are turned into paper boxes; computer paper and copier paper are processed into new printing &

copier paper; and so on. This in turn suggests how important it is to separate paper correctly at a source, and to remove *any prohibitive materials* that may interfere with subsequent processing. Such *prohibitive materials* include not only foreign matters such as metals and cloth, but also any paper that has plastic film or adhesive tape attached to it. The *prohibitive materials* refer to all non-paper materials as well as those paper materials that are unsuitable for paper recycling(Table 3).

Table 3 Troubles from Prohibitive Materials

Troubles in processing and production control	Troubles in product quality
<ul><li>Damage to facilities</li></ul>	Poor appearance (dust, specks, glittering,
• Increased burden for cleaning and maintenance because of clogged screens	holes, uneven surface, low whiteness level, poor color, etc.)
and dirt in places in the process (adhesive substances, etc.)	Odor (other than paper odor) adherence
• Unusable for paper stock, increasing the amount of waste	

#### 2) Recovered Paper Quality Standards

The Paper Recycling Promotion Center's Recovered Paper Quality Standards define two types of contaminants, types A and B, as outlined in Figure 6.

Type A contamination consists of prohibitive material (unattached non-paper objects) as well as any mixed-in material that may significantly interfere with new paper manufacture. Specifically, this category includes items such as: stones, metal, plastic, cloth, thermal foaming coated paper (paper that incorporates foam that expands in response to heat to generate a patterned surface), textile printing paper, perfumed paper and synthetic paper (writable paper-like film made from plastic). Type B contamination consists of material that should preferably be excluded from raw production material: items such as carbon paper, carbonless copy paper, laminated paper, adhesive tape, thermal paper.

# No Prohivitives! (Items to be removed from recovered paper.)

# **Paper**

Enveilopes with adhered stickers, plastic-coated paper, wax paper, oiled paper, photos, syntheic paper, processed water-resistant paper, thermal paper (fax paper), textile printing paper (dye-dublimation paper...for iron printing,etc), thermal foaming coated paper, carbon-backed paper, carbonless copy paper

# Non-Paper

Adhesive tape, stickers, metal pieces on folders, metal clips, film, polystyrene foam, cellphone, plastic items, galss items, cloth, etc.

Figure 6 Prohibitive Materials

# **8 Recovered Paper Treatment Process**

The basic treatment processes in recycling recovered paper into recovered pulp are: defibering, dust removal, dispersing, bleaching, deinking, washing and drainage. Because paperboard mills do not have to make pulp white, they usually do not have the ability to conduct the dispersing, bleaching, and deinking processes. In these processes, the following treatments are carried out.

#### 1) Defibering

Recovered paper is thrown into water and stirred. Then recovered paper is defibered by kneading. At the same time, large foreign objects are removed. This is carried out in a device called a pulper(Figure 7).

larger than recovered fiber.



Figure 7 Pulper

#### 2) Dust removal

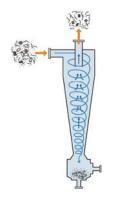


Figure 8 Cleaner

Foreign particles (dust) in recovered paper are removed by a cleaner and a screen(Figures 8,9,10). The cleaner uses centrifugal force to remove stones, sand, and metal that are heavier than the recovered fiber. The screen uses its slits or round holes to remove foreign objects that are

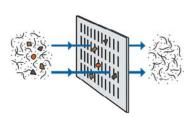


Figure 9 Screen A

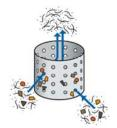


Figure 10 Screen B

## 3) Dispersing

By strongly kneading recovered fiber, the ink, adhesives, and other foreign objects are peeled off the recovered fiber. At the same time, these foreign objects are broken down to a size indiscernible to the naked eye and dispersed. This is carried out in a device called a kneader or a disperser(Figure 11).

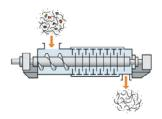


Figure 11 Kneader, Disperser

# 4) Bleaching

Recovered fiber is turned white with a bleaching agent such as hydrogen peroxide(Figure 12).

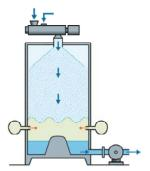


Figure 12 Bleaching Tower

# 5) Deinking

Detergent is added to the recovered fiber and air bubbles are blown in. These bubbles adhere to the ink and float. By removing these bubbles, the ink is removed. This is carried out in a device called a flotator(Figure 13).

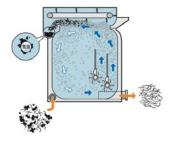


Figure 13 Flotator

#### 6) Washing and drainage

By repeated rinsing and drainage, fine foreign objects are removed. This is carried out in a device called a washer (Figure 14).

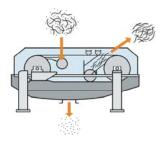


Figure 14 Washer

# 9 Supply and Quality of Recovered Paper

Since recovered paper is generated as waste at a wide variety of indeterminate sources and variable amounts and qualities, paper manufacturers may find it somewhat less reliable in terms of quality and supply than wood pulp, which is produced specifically for use as a raw material. For recovered paper to serve effectively as a raw material, the following conditions should hold.

- ①Recovered paper must be assembled into units suitable for delivery to and handling at the yard(Figure 15).
- ②Assembled units must offer uniform quality (must consist of the uniform grade).
- ③It must be possible to maintain a stable quantity of supply(Table 4).



Reference: After recovered paper has been fully sorted, the recycler presses each type into units suitable for transport by truck to the paper mill. The unit size is approximately 1m (H)×1m (W)×1m (L). Each unit weighs approximately 1 ton.

Figure 15 Pressed Recovered Paper

Table 4 Supply and Quality Characteristics

	Table 4 Supply and Quarity Characteristics
Items	Characteristics
Supply	<ul> <li>As the generated supply and the manufacturer demand both vary, supply and demand are subject to imbalance.</li> <li>Supply tends to peak in December and to drop to a low in January and February.</li> <li>Demand is affected by current production levels of paper and board products.</li> </ul>
Quality	<ul> <li>Initial separation at the collection source has an important impact on ultimate quality as a raw material.</li> <li>Subsequent rounds of sorting during the distribution stage are required to reach the quality required for use as a raw material.</li> </ul>

# ~Paper Recycling Issues~

# 1 Paper Recycling Efforts by Local Authorities and Citizens

We do not have data showing separate recovery and utilization rates by residences, offices, local authorities, and the government. It is known, however, that the government and local authorities are making considerable progress in raising their recovery rates and their use of recovered-paper products.

For example, in a 2004 survey by the Paper Recycling Promotion Center, all responding prefectures and local authorities indicated that they were carrying out separate collection of recovered paper.

The Green Procurement Law passed in April 2003 obligates the government to use recovered-paper products, and obligates local authorities to make an effort to use such products. This in turn is expected to promote green purchasing among offices, residents, and others.

# 2 Paper Recycling and the Environmental Problems

Environmental issues, and in particular the appropriate handling of waste, are particularly important concerns in Japan. These issues merit attention and cooperation from all members of society. The country's Waste Management and Public Cleansing Law establishes a basis for developing measures for managing waste. While people have long known that recovered paper can be recycled, they are often less aware that inappropriate handling of such paper can turn it into waste. Accordingly, it is necessary to educate and gain cooperation from all paper users—residences, offices, industrial users, and so on. Effective recycling is also important in terms of protecting forest resources and reducing energy use. For this reason, the government and local authorities are tasked with developing systems, application technologies, and distribution methods that support effective recycling.

The relationship between paper recycling and the carbon dioxide it produces is a little complicated. Wood fiber is largely divided into mechanical pulp, which is made from wood chips by mechanical force, and chemical pulp, which is made using chemicals. Using recovered fiber, compared with using mechanical pulp, can reduce the total amount of carbon dioxide produced, which is the total of carbon dioxide from biomass fuel and carbon dioxide from fossil fuel, as well as the carbon dioxide from fossil fuel. However, a comparison with chemical pulp shows that while using recovered fiber produces less total carbon dioxide, chemical pulp produces less carbon dioxide from fossil fuel because black liquor can be used as energy from biomass. Black liquor's main ingredient is lignin, which is separated and extracted from wood chips with chemicals. Therefore, chemical pulp produces less carbon dioxide from fossil fuel than recovered fiber does. To avoid increasing carbon dioxide in the atmosphere, it is also important to try not to lose accumulated carbon storage in forests.

# 3 Recovered Paper vs. Wood Pulp

As the base for paper stock, there is wood fiber and recovered fiber. Recovered fiber is weakened each time paper is recycled. The use of wood fiber is effective to compensate for this weakening. For this reason as well it is necessary to use a certain amount of wood fiber as a raw material for paper and paperboard. However, which paper and paperboard products use wood fiber and how much of it to mix in should be considered carefully in terms of environmental implications as well as product quality. A good balance with the use of recovered fiber is desirable.

The wood chips used for pulp material are mostly from scrap wood from furniture and housing materials, or low-quality wood and thinning-out trees from natural or artificial forests.

Therefore, even wood fiber is an effective use of forest resources.

# 4 Paper Recycling at the Office

# 1) Major challenges for paper recycling at the office

- ① Establishing a classification of recovered paper
  While a standard classification of recovered paper at the office is: newsprints, magazines,
  corrugated container, copier paper, and others, some offices were found discharging
  different types of recovered paper together without separation.
- ② Copier paper and other paper It was revealed that recovery rates are high for newsprints, magazines, and corrugated containers, but low for copier paper and other paper.
- ③ Recovered paper from small offices
  The recovery rates for copier paper are low at offices with few employees.
- ④ Shredded paper recycling
  If well separated, shredded paper can be treated as ordinary recovered paper, although there is some argument over its yield rate. However, if it is not well separated, shredded paper needs to be treated in a paper mill with facilities for treating difficult-to-defiberize-paper. Shredded paper also needs to be packed in bags and compressed for ease of transport, as well as storage space for simultaneous separate collection with other types of recovered paper.

#### 2) Five points for good functioning of paper recycling in office building for tenants

- ① Active involvement of the manager of each office and the manager of the building in office paper recycling
- ② Efficient cooperation with collectors of office paper
- ③ Confirmation of office paper classification and separation method
- 4 Marketable paper quality by removal of foreign matters and separation
- (5) Identifying the end products and users

# 3) Five points for successful paper recycling in an office building

- ① Keeping employees interested through appropriate PR and notices
- 2 Placing attractive collection containers
- 3 Securing a storage space and convenient location
- 4 Exchanging opinions about the state of recycling program (performance, outcome, etc.) on a regular basis
- ⑤ Clarifying the roles of the building manager, janitors, tenants, and collector

# 5 Legal Framework for Paper Recycling

Since the 1991 establishment of the Law for the Promotion of Utilization of Recycled Resources, we have seen ongoing efforts to reduce waste and to promote recycling. These efforts and experiences have gradually led to a more uniform and comprehensive policy, and to the development of our current legal framework as outlined Figure 16. There are now broad-based efforts underway to pursue the 3 Rs (reduction, reuse, and recycling).

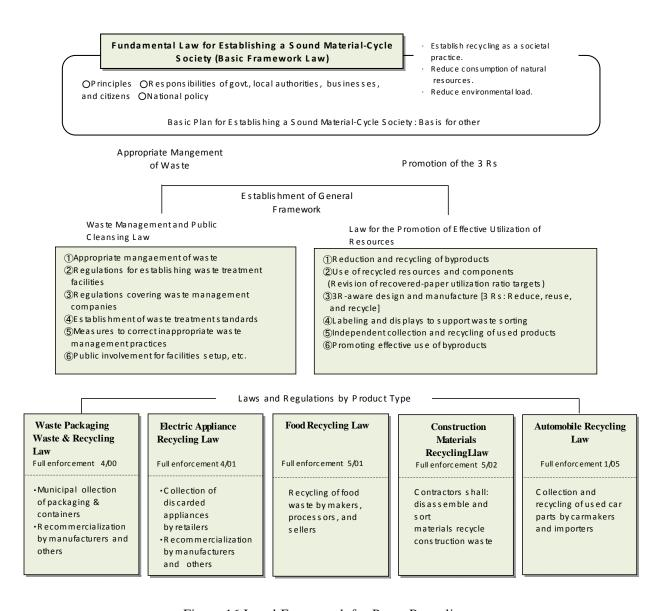


Figure 16 Legal Framework for Paper Recycling

#### **Selected References**

- 1 Paper Recycling Promotion Center, Survey Report on Recovered Paper Use and Environmental Impact, March 2001.
- 2 Paper Recycling Promotion Center, The 2008 Handbook of Recovered Paper, March 2009.
- 3 Ministry of Economy, Trade and Industry, "Revision in recovered paper utilization rate targets with respect to the paper manufacturing industry"; public commentary, Feb. 2006.
- 4 Ministry of Economy, Trade and Industry, "Monthly statistics for paper, print, plastic, and rubber products."
- 5 Ministry of Finance, "Monthly trade report."

# Appendix

# **Grouping and Major Grades of Recovered Paper**

Paper Recycling Promotion Center Enacted: March 1979

Revised: June 5, 2000 Revised: Sept. 30, 2004 Revised: Sept. 29, 2008

			Revised: Sept. 29, 2008					
Statistical Group	No.	Grade	Description					
	1	White shavings	Shavings or sheets of white unprinted wood-free paper collected from bookbinders, printers, and sheet cutting facilities					
Hard white shavings;	2	Cream shavings	Shavings or sheets of cream-colored unprinted wood-free paper collected from bookbinders, printers, and sheet cutting facilities.					
cards	3	Ruled-paper shavings	Shavings or sheets of white or cream-colored unprinted wood-free paper with red or blue ruling or register marks, collected from bookbinders, printers, and sheet cutting facilities.					
White woody shavings;	4		Shavings or sheets of white unprinted high-grade wood-containing paper collected from bookbinders, printers, and sheet cutting facilities.					
white manila	5	White wood- containing shavings	Shavings or sheets of white unprinted groundwood paper collected from bookbinders, printers, and newspaper printing plants.					
	6	White ledger	White wood-free paper printed with black ink.					
	7	Color ledger	White wood-free uncoated or coated paper printed in color.					
Fine	8	with partial color print	Shavings of white uncoated or coated wood-free paper, some of which is color printed, collected from bookbinders and printers.					
printed	9	Coated white shavings	Shavings or sheets of unprinted coated paper collected from bookbinders and printers.					
paper	10		Washed used household polycoated beverage cartons, and shavings and sheets of industrially generated polycoated milk carton board, with no aluminum content.					
	11	Sorted office paper	Paper and paper products from offices, consisting primarily of loose black-printed or color-printed paper and copier paper					
Woody	12		Shavings of high-grade wood-containing white paper printed in various colors, collected from bookbinders and printers.					
printed paper	13	Color-printed	Shavings of groundwood paper printed in various colors, collected from bookbinders and printers.					
	14		Sheets of high-grade wood-containing paper, black-printed or color-printed, and groundwood paper collected from bookbinders and printers.					
Old newsprint	15	Old newsprint	Old newspapers collected from residences, companies, public offices, etc.					
Old magazines	16	Old magazines	Old magazines, old books, returned books, remaindered books, and pamphlets collected from residences, companies, public offices, etc.					
Kraft	17	brown kraft	Cuttings and sheets of unprinted brown kraft paper collected from kraft paper sack factories.					
browns		Used brown kraft sacks	Used brown kraft sacks for rice, wheat, etc.					
	19		Kraft corrugated cuttings and old kraft corrugated containers. (Comprised mainly of imports.)					
Old	20	Corrugated container	Old corrugated containers collected from offices, residences, etc.					
corrugated containers	21	New Double-lined kraft corrugated cuttings	New corrugated cuttings and sheets from packaging products factories.					
	22	Mill wrapper	Used wrapping for paper and paperboard					
	23	White paperboard cuttings	Cuttings and die cuttings of white paperboard, chipboard, etc. collected from carton makers.					
Boxboard cuttings	24	Chipboard cuttings (Carton)	Old cartons from offices, etc.					
	25	Sorted residential old	Paper, paperboard, and products thereof, collected from residences, exclusive of (separated from) old newsprint, old magazines, old corrugated containers and milk cartons.					

# Guidelines for sorted residential old paper and paperboard, and sorted office paper

Paper Recycling Promotion Center

Enacted: May 25, 2005

#### Overview

These standards present information essential to proper separation of recovered paper falling into the categories of *sorted residential old paper and paperboard*, *and sorted office paper*. It is assumed that issues not covered herein shall be worked out through mutual agreement of generator and collector.

# 1 Sorted residential old paper and paperboard

#### (1) Content

Sorted residential old paper and paperboard denotes paper and paperboard, and products thereof, discarded by residences, and not separable into categories of newsprint (inclusive of newspaper insert leaflets), magazines, corrugated container, and beverage packaging. In general, Sorted residential old paper and paperboard consists of items such as discarded loose fliers, pamphlets, copier paper, wrapping paper, paper bags, and paper boxes.

# (2) Items not to be included in sorted residential old paper and paperboard

- Processed water-resistant paper (paper cups, paper plates, paper instant-ramen containers, paper yogurt containers, oiled paper, wax paper, etc.)
- Carbon paper, carbonless paper (delivery service forms, etc.)
- Sealed (confidential) postcards
- Thermal paper (fax paper, receipts, etc.)
- Photo print paper; inkjet photo printing sheets; photosensitive paper (cyanotype copy paper)
- Paper compounded with plastic film, aluminum leaf, etc.
- Paper covered with metallic (gold, silver, etc.) leaf
- Perfumed paper (individual soap wrappers, paper detergent containers, paper incense boxes, etc.)
- Textile printing paper (dye-sublimation paper, mainly paper that is heated to print a design on fabric)
- Thermal foaming coated paper (where heat causes paper to rise; mainly used for printing of Braille)
- Synthetic paper (technically not "paper," as it is made of plastic)
- Paper that has had oil or water spilled on it; used tissues and paper towels; food-stained paper: etc.
- Any other paper that is unsuitable for use as raw material for new paper manufacture

# (3) Steps to take prior to discarding sorted residential old paper and paperboard

- Remove any attached stickers before discarding postcards and envelopes.
- Remove any attached plastic film before discarding paper (for example, plastic film at outlet of tissue boxes and over address windows of envelopes).
- Where plastic film is adhered to the cover of a magazine, remove the corresponding part of the cover before discarding the magazine.
- Remove all metal and plastic before discarding folders, binders, etc.
- Remove all adhesive tape from paper and paper boxes.

# (4) Tying sorted residential old paper and paperboard for disposal

Paper and paperboard should be arranged into groups according to size (with small items set into paper bags), and groupings tied crosswise with paper cord or similar material.

#### 2 Sorted Office Paper

#### (1) Content

Office paper denotes paper and paper products from offices, consisting principally of loose black-printed and color-printed matter and copier paper. In general, the term refers to discarded office items such as copier paper, paper slips, business cards, envelopes, wrapping paper, and paper bags.

#### (2) Items not to be included in sorted office paper

- Processed water-resistant paper (paper cups, paper plates, paper instant-ramen containers, paper yogurt containers, oiled paper, wax paper, etc.)
- Carbon paper, carbonless paper (delivery service forms, etc.)
- Sealed (confidential) postcards
- Thermal paper (fax paper, receipts, etc.)
- Photo print paper; inkjet photo printing sheets; photosensitive paper (cyanotype copier paper)
- Paper compounded with plastic film, aluminum leaf, etc.
- Paper covered with metallic (gold, silver, etc.) leaf
- Perfumed paper (individual soap wrapper, paper detergent containers, paper incense boxes, etc.)
- Textile printing paper (dye-sublimation paper, mainly paper that is heated to print a design on fabric)
- Thermal foaming coated paper (where heat causes paper to rise; mainly used for printing of Braille)
- Synthetic paper (technically not "paper," as it is made of plastic)
- Paper that has had oil or water spilled on it; used tissues and paper towels; food-stained paper; etc.
- Any other paper that is unsuitable for use as raw material for new paper manufacture

# (3) Steps to take prior to discarding sorted office paper

- Remove any attached stickers before discarding postcards and envelopes.
- Remove any attached plastic film before discarding paper (for example, plastic film at outlet of tissue boxes and over address windows of envelopes).
- Where plastic film is adhered to the cover of a magazine, remove the corresponding part of the cover before discarding the magazine.
- Remove all metal and plastic before discarding folders, binders, etc.
- Remove all adhesive tape from paper and paper boxes.

#### (4) Tying sorted office paper for disposal

Paper and paperboard should be arranged into groups according to size, and groupings tied crosswise with paper cord or similar material.

#### (5) Handling of paper that has been through a shredder

Handling of shredded paper shall be decided through mutual agreement of generator and collector.

# Production and consumption/recovery volume and utilization volume

#### 1 Trends in paper and paperboard production

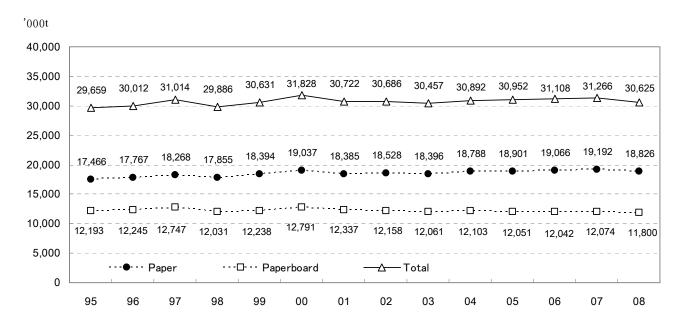


Figure A1 Trends in paper and paperboard production

Source: Monthly statistics for paper, print, plastic, and rubber products

Table A1 Paper and paperboard production by grades

Years	2005		2006		2007	1	2008	
Grades	Production	<b>'</b> 05/04	Production	<b>'</b> 06/05	Production	<b>'</b> 07/06	Production	<b>'</b> 08/07
Newsprint	3,720	100.7	3,771	101.4	3,802	100.8	3,680	96.8
Printing and writing	11,499	101.1	11,567	100.6	11,666	100.9	11,502	98.6
Packaging	975	101.0	973	99.8	994	102.1	1,010	101.6
Sanitary	1,764	103.6	1,795	101.8	1,770	98.6	1,805	102.0
Others	943	89.5	959	101.7	962	100.2	828	86.1
Paper total	18,901	100.6	19,066	100.9	19,192	100.7	18,826	98.1
Corrugated fiber	9,311	100.2	9,322	100.1	9,423	101.1	9,219	97.8
Box board	1,891	98.0	1,868	98.8	1,802	96.5	1,819	101.0
Others	850	96.2	858	100.2	849	99.7	762	89.7
Paperboard total	12,051	99.6	12,042	99.9	12,074	100.3	11,800	97.7
Total	30,952	100.2	31,108	100.5	31,266	100.5	30,625	98.0

# 2 Trends in consumption of recovered paper and wood pulp

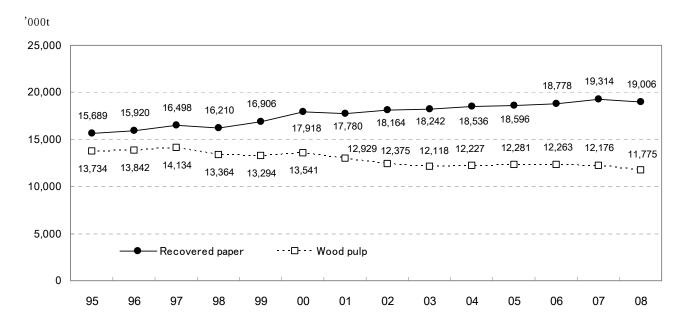


Figure A2 Trends in consumption of recovered paper and wood pulp

Source: Monthly statistics for paper, print, plastic, and rubber products

Table A2 Consumption of recovered paper by grades and wood pulp

Years	2005		2006		2007		2008	
Grades	Production	<b>'</b> 05/04	Production	<b>'</b> 06/05	Production	<b>'</b> 07/06	Production	<b>.</b> 08/07
Newsprint	4,638	99.0	4,769	102.8	5,077	107.5	4,945	97.4
Magazines	2,665	98.5	2,658	99.7	2,553	96.1	2,562	100.4
Corrugated containers	8,400	100.6	8,452	100.6	8,595	101.7	8,479	98.7
Other grades	2,894	103.4	2,901	100.2	3,090	106.5	3,021	97.8
Recovered paper total	18,597	100.3	18,780	101.0	19,315	102.9	19,007	98.4
Pulp total	12,282	100.5	12,263	99.9	12,176	99.3	11,775	96.7

# 3 Trends in import and export of paper and paperboard

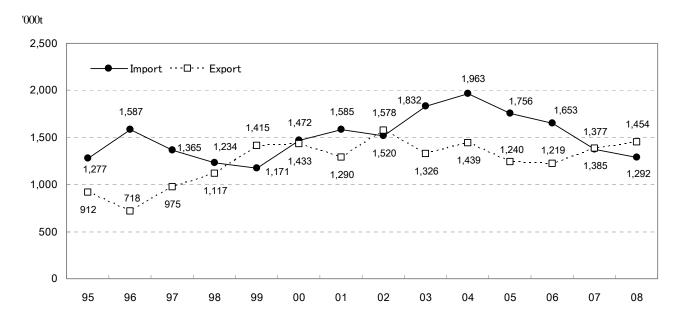


Figure A3 Trends in import and export of paper and paperboard

Source: Monthly trade report

Table A3 Import of paper and paperboard

'000 ton; %

000 toll, 70												
Years	2005		2005 2006		20	07	2008					
Grades	Volume	605/04	Volume	<b>'</b> 06/05	Volume	67/06	Volume	68/07				
Paper	1,438	88.5	1,284	89.3	1,008	78.5	942	93.5				
Paperboard	315	93.8	367	116.5	367	100.0	348	94.8				
Total	1,753	89.4	1,651	94.2	1,375	83.3	1,290	93.8				

Table A4 Export of paper and paperboard

Years	2005		2006		20	07	2008		
Grades	Volume	65/04	Volume	<b>'</b> 06/05	Volume	<b>'07/06</b>	Volume	68/07	
Paper	1,056	87.3	1,037	98.2	1,216	117.3	1,294	106.4	
Paperboard	185	80.4	182	98.4	169	92.9	160	94.7	
Total	1,241	86.2	1,219	98.2	1,385	113.6	1,454	105.0	

# 4 Trends in import and export of recovered paper

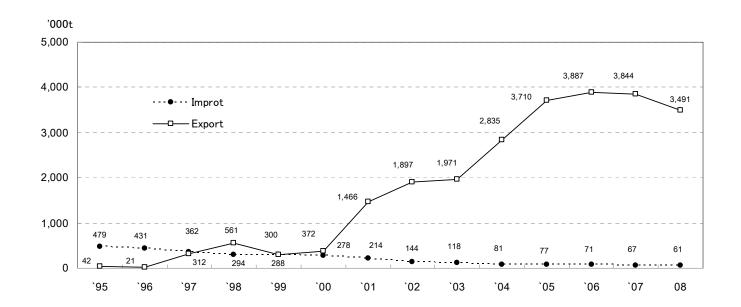


Figure A4 Trends in import and export of Recovered paper

Source: Monthly trade report

Table A5 Import of recovered paper by grades

'000 ton; %

	Years	ears 2005		20	06	20	07	20	08
Grades		Volume	65/04	Volume	'06/05	Volume	607/06	Volume	'08/07
OCC and Kraft		65	96.0	55	84.8	44	78.9	37	84.1
ONP		1	62.4	1	88.8	3	242.9	6	200.0
Others		11	104.9	16	138.4	20	129.3	18	90.0
Total		77	96.1	72	92.6	67	92.8	61	91.0

Notes: OCC; Old corrugated containers, ONP; Old newsprints

Table A6 Export of recovered paper by grades

'000 ton; %

	Years	2005		20	2006		2007		2008	
Grades		Volume	605/04	Volume	606/05	Volume	67/06	Volume	68/07	
OCC and Kraft		1,623	141.8	1,671	103.0	1,664	99.6	1,599	96.1	
ONP and OMG		1,505	118.3	1,543	102.5	1,443	93.5	1,270	88.0	
Others		582	139.2	673	115.5	737	109.5	622	84.4	
Total		3,710	130.9	3,887	104.8	3,844	98.9	3,491	90.8	

Notes: OMG; Old magazines

Table A7 Export of recovered paper by countries

out ton;										
	Years	2005		2006		2007		2008		
Grades		Volume	65/04	Volume	'06/05	Volume	607/06	Volume	'08/07	
China		3,108	158.1	3,191	102.7	3,170	99.3	2,925	92.3	
Thailand		165	48.2	293	177.6	279	95.2	238	85.3	
Taiwan		170	68.8	158	92.9	176	111.0	100	56.8	
South Korea		177	135.1	116	65.5	84	72.7	130	154.8	
Others		90	48.2	129	143.3	135	105.0	98	72.6	
Total		3,710	130.9	3,887	104.8	3,844	98.9	3,491	90.8	

# 5 Trends in recovery rate and utilization of recovered paper

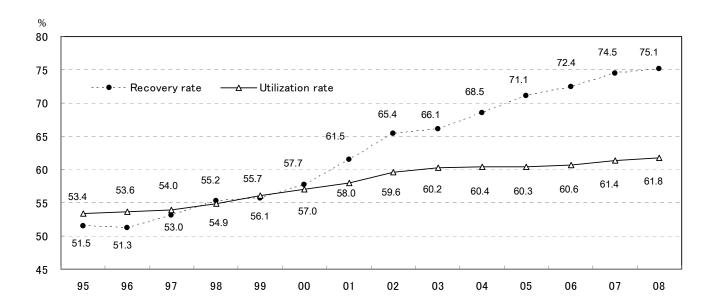


Figure A5 Trends in recovery rate and utilization rate of recovered paper

Source: Monthly statistics for paper, print, plastic, and rubber products

Table A8 Utilization rate of recovered paper by grades

Years 2004 2007 2000 2001 2002 2003 2005 2006 2008 Grades Paper 32.1 33.8 36.236.537.1 37.5 38.1 40.1 40.5 92.4 Paperboard 90.3 92.3 92.692.792.8 89.591.1 92.4Total 60.3 60.6 57.058.059.660.260.461.461.8

Table A9 Recovery rate of recovered paper by grades

			•						%
Years Grades	2000	2001	2002	2003	2004	2005	2006	2007	2008
OCC and Kraft	83.2	86.6	91.9	94.2	97.3	100.8	102.1	103.0	103.7
ONP	117.5	126.9	128.2	134.2	140.4	141.9	145.3	149.9	147.2
Others	30.8	33.1	36.6	35.7	37.0	39.4	40.4	41.7	38.0
Total	57.7	61.5	65.4	66.1	68.5	71.1	72.4	74.5	75.1