COST OF BLINDNESS IN AUSTRIA

C. Brenniga, V. Schöllbauera, E. Waltera

^aIPF Institute for Pharmaeconomic Research, Vienna

Introduction

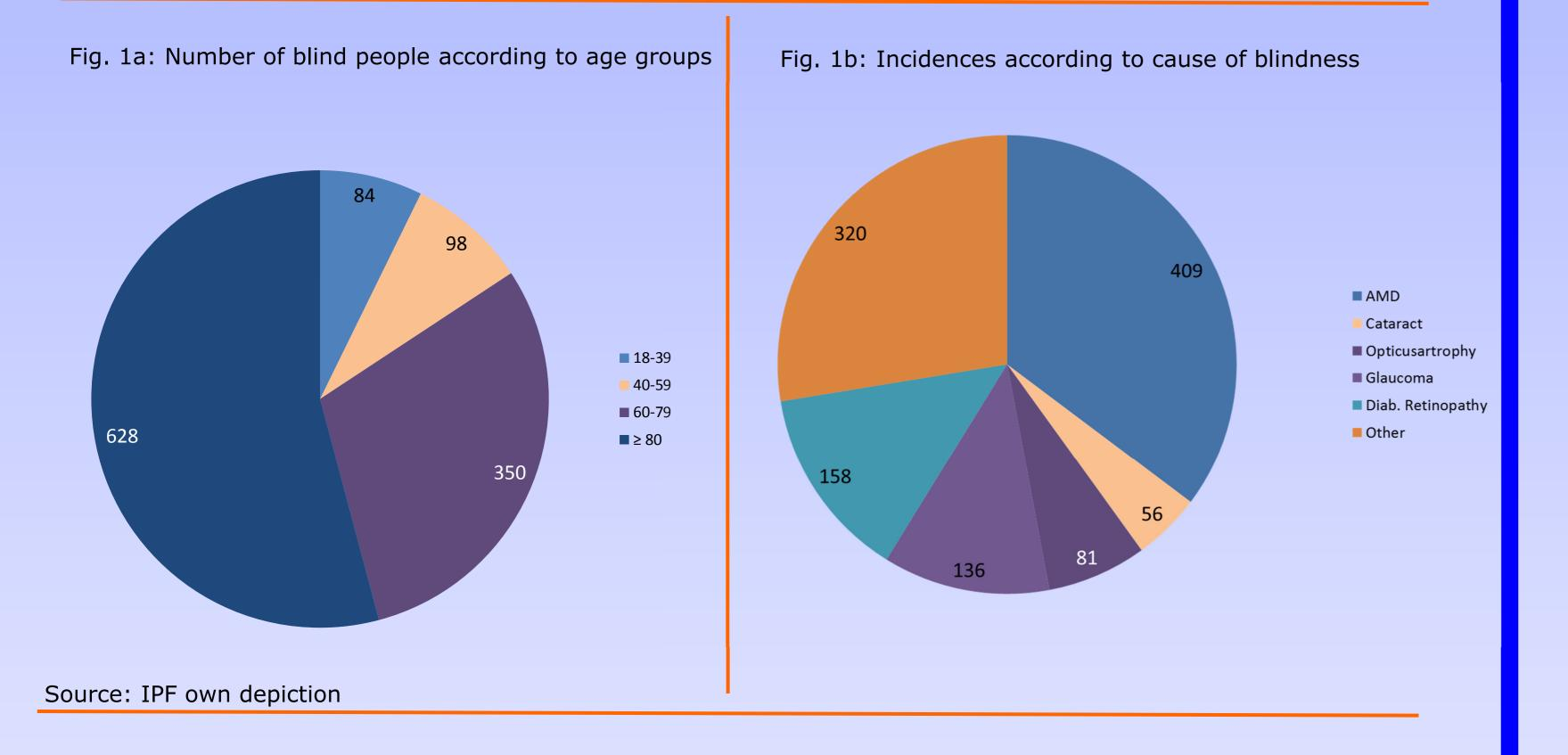
Literature concerning epidemiology of blindness as well as resulting economic consequences is rare. The aim of this analysis was to close this research gap for Austria and to evaluate all socioeconomic consequences of blindness for the Austrian society based on newly detected cases of blindness p.a.

Methodology

The aim of the study was to evaluate the economic impact of blindness by means of a Cost-of-illnes-study (COI). This kind of analysis measures negative effects of blindness expressed in monetary units. This analysis is incidence-based, so economic conequences are measured based on newly diagnosed blind people. Direct and indirect costs are included. Direct costs comprise direct medical cost (consultations, treatment costs, devices, costs of depression, inpatient cost), which result from treatment and direct non-medical cost (adaption of home), which are directly related to consequences of illness. Nursing allowance (opportunity cost of home care), work absenteeism (using the human-capital-approach), as well as costs for nursing homes (assisted living) are defined as indirect cost and were therefore included into the study.

The cost of illness was carried out in consideration of reduced life expectancy. Because of casualty and falls blind people have a reduced life expectancy with a Hazard Ratio of 0.5.

The analysis was conducted from a society's perspective. The discount rate was 5% for direct and indirect costs from onset of blindness. Calculations have been done for all causes of blindness. Further distinction has been made according to age groups. Fig. 1 shows number of blind people according to age groups as wells as incidences according to cause fo blindess.



Resource Use and Cost

Direct costs comprise resource use as a result of treatment or therapy directly attributable to this specific treatment or therapy. Resource use of every particular cause of blindness was determined by experts and literature search. These resource use has been linked to cost parameters.

Furthermore the analysis considers cost for rehabilitation after hip fracture, cost of depression and devices. Direct medical cost are from official sources, e.g. LKF-catalog (Austrian DRG-System) as well as tariff catalogues for doctors in the outpatient setting. We calculated indirect cost by using published statistical data. Within this cost of illness analysis productivity loss, nursing allowance and charges for assisted living are included.

Results

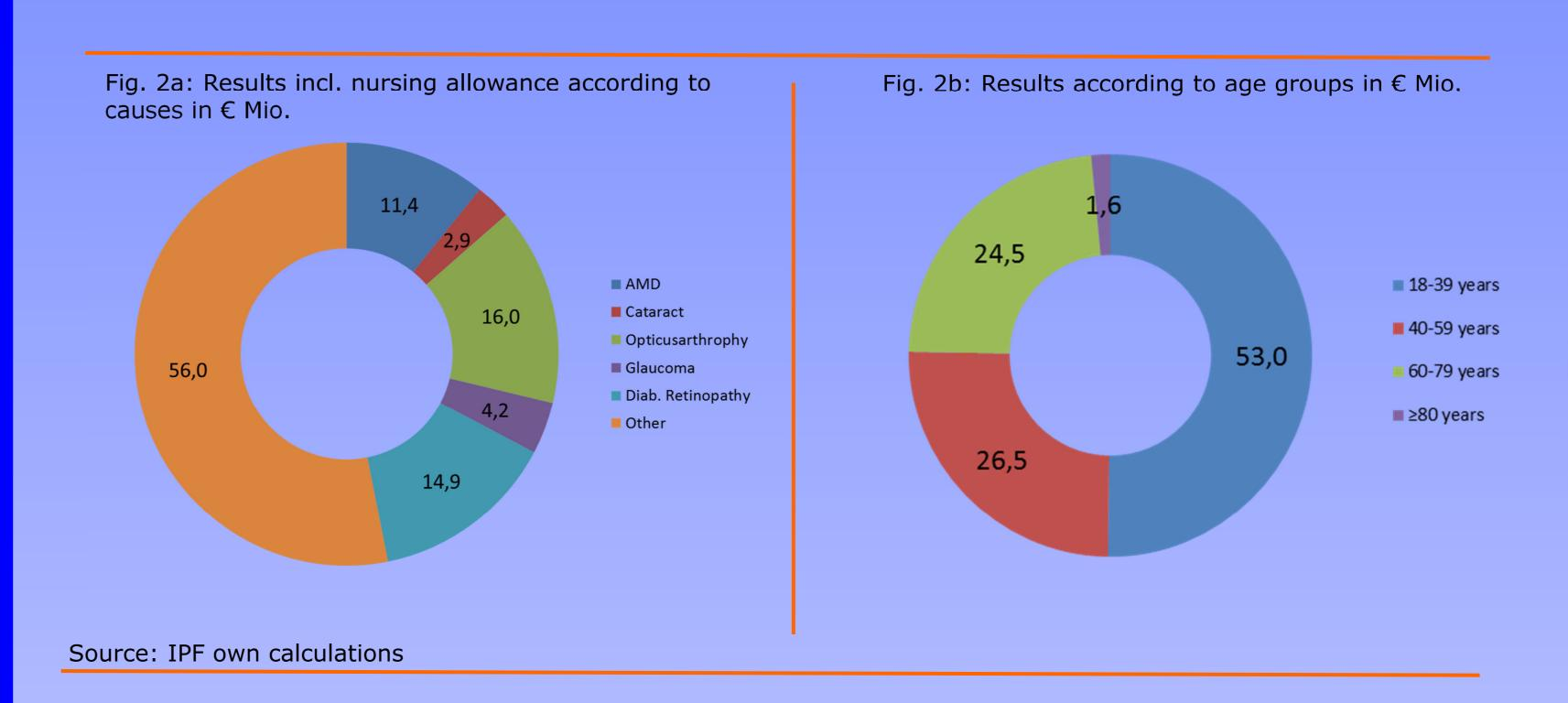
We calculated costs for all causes of blindness, namely age-related macular degeneration (AMD), glaucoma, diabetic retinopathy, opticusarthrophy, cataract, and other causes. A total of 1,160 blind people are detected yearly. The most frequent cause for newly detected cases of blindness p.a. in Austria is AMD (409 new cases), followed by ,not specified causes' (320 new cases), and diabetic retinopathy (158 new cases).



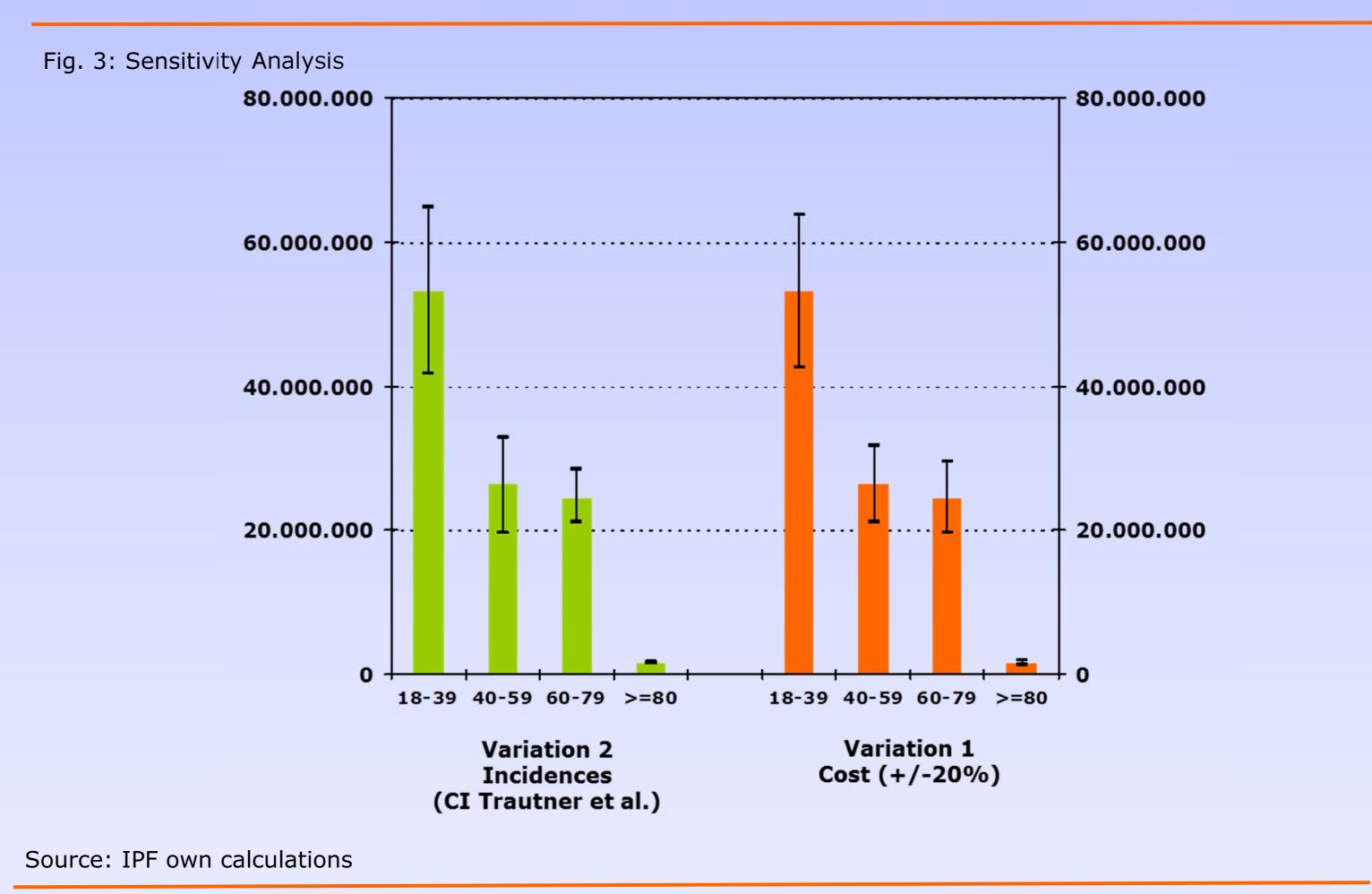
CONTACT:
Christine Brennig
Institut für Pharmaökonomische Forschung
Wolfengasse 4/7
1010 Wien
Austria
Tel.: 0043/1/513 20 07
Web: www.ipf-ac.at

From a society's perspective the following picture for cost of blindness in Austria is drawn:

The average discounted costs over the remaining life expectancy and over all age groups amount to €90,192 per blind patient excl. nursing allowance. The corresponding cost of all blind Austrians (over all age groups incl. nursing allowance) value €105,707,544 discounted over the remaining life expectancy. Direct cost account for 3% of overall cost, whereas indirect cost account for 97%. Overall cost of blindness (excl. nursing allowance) amount to €74,060,979 discounted, again with 3% of direct cost and 97% of indirect cost. Results are shown within Fig. 2.



The results of sensitivity analysis show that the variation of incidences as well as of costs within age groups of 18-39, 40-59 and 60-79 has a substantial impact on overall cost.



Conclusion

Due to demographic change an increase in the number of old people will rise within the next years. Many causes of blindness affect primarily old people (e.g. AMD, Diabetic Retinopathy). Most affected people are aged people, but younger blind people account for high cost in terms of work absenteism. So demographic development will lead to increasing number of blind people and therefore to a costly public health problem.

Literature

Für zusätzliche Literatur kontaktieren Sie bitte die Autoren.

AMDAI; Daten über die globalen Kosten von Sehverlust in Wien, 2010
BRANCH, L. G., HOROWITZ, A., CARR, C.: The implications for everyday life of incident self-reported visual decline among people over age 65 living in the community, in: Gerontologist 29, pp. 359-365, 1989.
CAMPELL, V. A., CREWS, J. E., MORIARTY, D. G., ZACK, M. M., BLACKMAN, D. K.: Surveillance for sensory impairment, activity limitation, and health-related quality of life among older adults - United States, 1993-1997, in: MMWR 48(SS-8), pp. 131-157, 1999.
CARABALLESE, C.; APPOLLONIO, I., ROZZINI, R., BIANCHETTI, A., FRISONI, G. B., FRATTOLA, L., TRABUCCHI, M.: Sensory impairment and quality of life in a community elderly population, in: Journal of the American Geriatrics Society, 41(4), pp. 401-407, 1993.
COLENBRANDER A; MD, Visual Standards, Aspect and Ranges of Vision Loss, ICO-Report 2002
DOGMA; Terminologie und Handelsrichtlinien für die Glaukome, European Glaucoma Society EGS, 3. Auflage, 2008
FECHNER P, TEICHMANN K; Medikamentöse Augentherapie, Grundlagen und Praxis, 4. Auflage, 2000.
HAMMES H.-P.; Diabetische Retinopathie, in: der Ophtalmologe, 12, 2004
HAMMES H.-P., BERTRAM B., BORNFELD N., GANDJOUR A, PARANDEH-SHAB F., DANNE D., KROLL P., LEMMEN D., LOOK D.; Diagnostik, Therapie und Verlaufskontrolle der diabetischen Retinopathie und Makulopathie, Leitlinien zur Diabetes mellitus 2004

und Verlaufskontrolle der diabetischen Retinopathie und Makulopathie, Leitlinien zur Diabetes mellitus 2004
KLEIN E. K., Klein R., LEE K. E., CRUICKSHANKS, K. J.; Performance-based and Self-assessed Measures of Visual Function as Related to History of Falls, Hip Fractures, and Measured Gait Time The Beaver Dam Eye Study, From the Department of Ophthalmology and Visual Sciences, 1998
LAFUMA A., BREZIN A., LOPATRIELLO S. et al., Evaluation of Non-Medical Costs Associated with Visual Impairment in four European Countries, in: Pharmacoeconomics 2004:24(2):193-205

LKF, Leistungsorientierte Krankenanstaltenfinanzierung, Modell 2010
TRAUTNER C., HAASTERT B, RICHTER B., BERGER M., GIANI G.; Incidence of Blindness in Southern Germany Due to Glaucoma and Degenerative Conditions, in: Investigative Ophthalmology & Visual Science, (44) 3, 2003
OÖGKK, STGKK, TGKK, WGKK., NÖGKK

PVA, Österreichische Pensionsversicherungsanstalt, oral communication, 2006 SCHÖFFSKI O., SCHULENBURG J.-M. Graf v.d., Gesundheitsökonomische Evaluationen, 2008 Warenverzeichnis I Österreichischer Apothekerverlag (Austrian Kodex of Pharmacueticals), www.ami-info.at
Walter E. Österreichische Guidelines zur gesundheitsökonomischen Evaluation, in: PharmacoEconomics – German Research Articles 2006; 4(2): 55-63